

TG/218/2

ORIGINAL: English DATE: 2012-03-28

INTERNATIONAL UNION FOR THE PROTECTION OF NEW VARIETIES OF PLANTS GENEVA

PARSNIP

UPOV Code: PASTI SAT

Pastinaca sativa L.

GUIDELINES

FOR THE CONDUCT OF TESTS

FOR DISTINCTNESS, UNIFORMITY AND STABILITY

Alternative Names:*

Botanical name	English	French	German	Spanish
Pastinaca sativa L.	Parsnip	Panais	Pastinake	Chirivía

The purpose of these guidelines ("Test Guidelines") is to elaborate the principles contained in the General Introduction (document TG/1/3), and its associated TGP documents, into detailed practical guidance for the harmonized examination of distinctness, uniformity and stability (DUS) and, in particular, to identify appropriate characteristics for the examination of DUS and production of harmonized variety descriptions.

ASSOCIATED DOCUMENTS

These Test Guidelines should be read in conjunction with the General Introduction and its associated TGP documents.

^{*} These names were correct at the time of the introduction of these Test Guidelines but may be revised or updated. [Readers are advised to consult the UPOV Code, which can be found on the UPOV Website (www.upov.int), for the latest information.]

TG/218/2 Parsnip, 2012-03-28

TA	BLE	OF CONTENTS	<u>PAGE</u>
1.		JECT OF THESE TEST GUIDELINES	
2.		TERIAL REQUIRED	
3.	MET	THOD OF EXAMINATION	
	3.1	Number of Growing Cycles	3
	3.2	Testing Place	3
	3.3	Conditions for Conducting the Examination	3
	3.4	Test Design	4
	3.5	Additional Tests	4
4.	ASS	ESSMENT OF DISTINCTNESS, UNIFORMITY AND STABILITY	4
	4.1	Distinctness	4
	4.2	Uniformity	5
	4.3	Stability	6
5.	GRO	OUPING OF VARIETIES AND ORGANIZATION OF THE GROWING TRIAL	6
6.	INT	RODUCTION TO THE TABLE OF CHARACTERISTICS	6
	6.1	Categories of Characteristics	6
	6.2	States of Expression and Corresponding Notes	7
	6.3	Types of Expression	7
	6.4	Example Varieties	8
	6.5	Legend	8
7.		BLE OF CHARACTERISTICS/TABLEAU DES	
		RACTÈRES/MERKMALSTABELLE/TABLA DE CARACTERES	
8.	EXP	LANATIONS ON THE TABLE OF CHARACTERISTICS	
	8.1	Explanations covering several characteristics	
	8.2	Explanations for individual characteristics	14
9.	LITI	ERATURE	18
10.	TEC	HNICAL OUESTIONNAIRE	19

- 3 -

1. Subject of these Test Guidelines

These Test Guidelines apply to all varieties of Pastinaca sativa L.

2. <u>Material Required</u>

- 2.1 The competent authorities decide on the quantity and quality of the plant material required for testing the variety and when and where it is to be delivered. Applicants submitting material from a State other than that in which the testing takes place must ensure that all customs formalities and phytosanitary requirements are complied with.
- 2.2 The material is to be supplied in the form of seed.
- 2.3 The minimum quantity of plant material, to be supplied by the applicant, should be:

100 g or 15,000 seeds.

The seed should meet the minimum requirements for germination, species and analytical purity, health and moisture content, specified by the competent authority. In cases where the seed is to be stored, the germination capacity should be as high as possible and should be stated by the applicant.

- 2.4 The plant material supplied should be visibly healthy, not lacking in vigor, nor affected by any important pest or disease.
- 2.5 The plant material should not have undergone any treatment which would affect the expression of the characteristics of the variety, unless the competent authorities allow or request such treatment. If it has been treated, full details of the treatment must be given.

3. Method of Examination

3.1 Number of Growing Cycles

The minimum duration of tests should normally be two independent growing cycles.

3.2 Testing Place

Tests are normally conducted at one place. In the case of tests conducted at more than one place, guidance is provided in TGP/9 "Examining Distinctness".

3.3 Conditions for Conducting the Examination

The tests should be carried out under conditions ensuring satisfactory growth for the expression of the relevant characteristics of the variety and for the conduct of the examination.

3.4 Test Design

- 3.4.1 Each test should be designed to result in a total of at least 200 plants, which should be divided between at least two replicates.
- 3.4.2 The design of the tests should be such that plants or parts of plants may be removed for measurement or counting without prejudice to the observations which must be made up to the end of the growing cycle.

3.5 Additional Tests

Additional tests, for examining relevant characteristics, may be established.

4. Assessment of Distinctness, Uniformity and Stability

4.1 Distinctness

4.1.1 General Recommendations

It is of particular importance for users of these Test Guidelines to consult the General Introduction prior to making decisions regarding distinctness. However, the following points are provided for elaboration or emphasis in these Test Guidelines.

4.1.2 Consistent Differences

The differences observed between varieties may be so clear that more than one growing cycle is not necessary. In addition, in some circumstances, the influence of the environment is not such that more than a single growing cycle is required to provide assurance that the differences observed between varieties are sufficiently consistent. One means of ensuring that a difference in a characteristic, observed in a growing trial, is sufficiently consistent is to examine the characteristic in at least two independent growing cycles.

4.1.3 Clear Differences

Determining whether a difference between two varieties is clear depends on many factors, and should consider, in particular, the type of expression of the characteristic being examined, i.e. whether it is expressed in a qualitative, quantitative, or pseudo-qualitative manner. Therefore, it is important that users of these Test Guidelines are familiar with the recommendations contained in the General Introduction prior to making decisions regarding distinctness.

4.1.4 Numbers of Plants / Parts of Plants to be Examined

Unless otherwise indicated, for the purposes of distinctness, all observations on single plants should be made on 60 plants or parts taken from each of 60 plants and any other observations made on all plants in the test, disregarding any off-type plants.

4.1.5 Method of Observation

The recommended method of observing the characteristic for the purposes of distinctness is indicated by the following key in the second column of the Table of Characteristics (see document TGP/9 "Examining Distinctness", Section 4 "Observation of characteristics"):

MG: single measurement of a group of plants or parts of plants

MS: measurement of a number of individual plants or parts of plants

VG: visual assessment by a single observation of a group of plants or parts of plants

VS: visual assessment by observation of individual plants or parts of plants

Type of observation: visual (V) or measurement (M)

"Visual" observation (V) is an observation made on the basis of the expert's judgment. For the purposes of this document, "visual" observation refers to the sensory observations of the experts and, therefore, also includes smell, taste and touch. Visual observation includes observations where the expert uses reference points (e.g. diagrams, example varieties, side-by-side comparison) or non-linear charts (e.g. color charts). Measurement (M) is an objective observation against a calibrated, linear scale e.g. using a ruler, weighing scales, colorimeter, dates, counts, etc.

Type of record: for a group of plants (G) or for single, individual plants (S)

For the purposes of distinctness, observations may be recorded as a single record for a group of plants or parts of plants (G), or may be recorded as records for a number of single, individual plants or parts of plants (S). In most cases, "G" provides a single record per variety and it is not possible or necessary to apply statistical methods in a plant-by-plant analysis for the assessment of distinctness.

In cases where more than one method of observing the characteristic is indicated in the Table of Characteristics (e.g. VG/MG), guidance on selecting an appropriate method is provided in document TGP/9, Section 4.2.

4.2 Uniformity

- 4.2.1 It is of particular importance for users of these Test Guidelines to consult the General Introduction prior to making decisions regarding uniformity. However, the following points are provided for elaboration or emphasis in these Test Guidelines:
- (a) Cross-pollinated varieties
- 4.2.2 The assessment of uniformity for cross-pollinated varieties should be according to the recommendations for cross-pollinated varieties in the General Introduction.
- (b) Hybrid varieties/Inbred lines
- 4.2.3 For the assessment of uniformity of single cross hybrids and self-pollinated varieties (inbred lines), a population standard of 2% and an acceptance probability of at least 95%

should be applied. In the case of a sample size of 200 plants, 7 off-types are allowed. In the case of of a sample size of 30 plants, 2 off-types are allowed.

4.3 Stability

- 4.3.1 In practice, it is not usual to perform tests of stability that produce results as certain as those of the testing of distinctness and uniformity. However, experience has demonstrated that, for many types of variety, when a variety has been shown to be uniform, it can also be considered to be stable.
- 4.3.2 Where appropriate, or in cases of doubt, stability may be further examined by testing a new seed stock to ensure that it exhibits the same characteristics as those shown by the initial material supplied.

5. Grouping of Varieties and Organization of the Growing Trial

- 5.1 The selection of varieties of common knowledge to be grown in the trial with the candidate varieties and the way in which these varieties are divided into groups to facilitate the assessment of distinctness is aided by the use of grouping characteristics.
- 5.2 Grouping characteristics are those in which the documented states of expression, even where produced at different locations, can be used, either individually or in combination with other such characteristics: (a) to select varieties of common knowledge that can be excluded from the growing trial used for examination of distinctness; and (b) to organize the growing trial so that similar varieties are grouped together.
- 5.3 The following have been agreed as useful grouping characteristics:
 - (a) Root: length (characteristic 14)
 - (b) Root: width (characteristic 15)
 - (c) Root: shape (characteristic 17)
- 5.4 Guidance for the use of grouping characteristics, in the process of examining distinctness, is provided through the General Introduction and document TGP/9 "Examining Distinctness".

6. Introduction to the Table of Characteristics

6.1 Categories of Characteristics

6.1.1 Standard Test Guidelines Characteristics

Standard Test Guidelines characteristics are those which are approved by UPOV for examination of DUS and from which members of the Union can select those suitable for their particular circumstances.

6.1.2 Asterisked Characteristics

Asterisked characteristics (denoted by *) are those included in the Test Guidelines which are important for the international harmonization of variety descriptions and should always be examined for DUS and included in the variety description by all members of the Union, except when the state of expression of a preceding characteristic or regional environmental conditions render this inappropriate.

6.2 States of Expression and Corresponding Notes

- 6.2.1 States of expression are given for each characteristic to define the characteristic and to harmonize descriptions. Each state of expression is allocated a corresponding numerical note for ease of recording of data and for the production and exchange of the description.
- 6.2.2 In the case of qualitative and pseudo-qualitative characteristics (see Chapter 6.3), all relevant states of expression are presented in the characteristic. However, in the case of quantitative characteristics with 5 or more states, an abbreviated scale may be used to minimize the size of the Table of Characteristics. For example, in the case of a quantitative characteristic with 9 states, the presentation of states of expression in the Test Guidelines may be abbreviated as follows:

State	Note
small	3
medium	5
large	7

However, it should be noted that all of the following 9 states of expression exist to describe varieties and should be used as appropriate:

State	Note
very small	1
very small to small	2
small	3
small to medium	4
medium	5
medium to large	6
large	7
large to very large	8
very large	9

6.2.3 Further explanation of the presentation of states of expression and notes is provided in document TGP/7 "Development of Test Guidelines".

6.3 Types of Expression

An explanation of the types of expression of characteristics (qualitative, quantitative and pseudo-qualitative) is provided in the General Introduction.

TG/218/2 Parsnip, 2012-03-28 - 8 -

6.4 Example Varieties

Where appropriate, example varieties are provided to clarify the states of expression of each characteristic.

- 6.5 Legend
- (*) Asterisked characteristic see Chapter 6.1.2
- QL Qualitative characteristic see Chapter 6.3
- QN Quantitative characteristic see Chapter 6.3
- PQ Pseudo-qualitative characteristic see Chapter 6.3

MG, MS, VG, VS: See Chapter 4.1.5

- (a) See Explanations on the Table of Characteristics in Chapter 8.1
- (+) See Explanations on the Table of Characteristics in Chapter 8.2

TG/218/2 Parsnip/Panais/Pastinake/Chirivía, 2012-03-28 - 9 -

7. <u>Table of Characteristics/Tableau des caractères/Merkmalstabelle/Tabla de caracteres</u>

		English	français	deutsch	español	Example Varieties/ Exemples/ Beispielssorten/ Variedades ejemplo	Note/ Nota
1.	VG	Foliage: attitude	Feuillage: port	Laub: Haltung	Follaje: porte		
QN		erect	dressé	aufrecht	erecto	MS 2	1
		erect to semi erect	dressé à demi-dressé	aufrecht bis halbaufrecht	erecto a semierecto	Countess	2
		semi erect	demi-dressé	halbaufrecht	semierecto	Gladiator	3
		semi erect to prostrate	demi-dressé à étalé	halbaufrecht bis liegend	semierecto a postrado	Guernsey	4
		prostrate	étalé	liegend	postrado		5
2.	VG	Foliage: intensity of green color	Feuillage: intensité de la couleur verte	Laub: Intensität der Grünfärbung	Follaje: intensidad del color verde		
QN		light	claire	hell	claro	P20	3
		medium	moyenne	mittel	medio	Alba, Guernsey	5
		dark	foncée	dunkel	oscuro	Andover	7
3.	VG	Foliage: glossiness	Feuillage: brillance	Laub: Glanz	Follaje: brillo		
QN		weak	faible	gering	débil	Avonresister	3
		medium	moyenne	mittel	medio	Polar	5
		strong	forte	stark	fuerte	Sport	7
4. (+)	VG/ MS	Foliage: width of basal leaves at crown	Feuillage: largeur des feuilles basales de la partie supérieure	Laub: Breite der basalen Blätter an der Krone	Follaje: anchura de las hojas basales de la corona		
QN		narrow	étroite	schmal	estrecha	Alba	3
		medium	moyenne	mittel	media	New White Skin	5
		broad	large	breit	ancha	Tender and True	7
5.	VG	Foliage: blistering	Feuillage: cloqûre	Laub: Blasigkeit	Follaje: abullonado		
QN		weak	faible	gering	débil	Imperial Crown	3
		medium	moyenne	mittel	medio	Avonresister	5
		strong	forte	stark	fuerte	Paragon	7

TG/218/2 Parsnip/Panais/Pastinake/Chirivía, 2012-03-28 - 10 -

		English	français	deutsch	español	Example Varieties/ Exemples/ Beispielssorten/ Variedades ejemplo	Note/ Nota
6. (*) (+)	VG/ MS	Leaf: length	Feuille: longueur	Blatt: Länge	Hoja: longitud		
QN	(a)	short	courte	kurz	corta	Alba	3
		medium	moyenne	mittel	media	New White Skin	5
		long	longue	lang	larga	Tenor	7
7. (*) (+)	VG/ MS	Leaf: width	Feuille: largeur	Blatt: Breite	Hoja: anchura		
QN	(a)	narrow	étroite	schmal	estrecha	Arrow	3
		medium	moyenne	mittel	media	New White Skin	5
		broad	large	breit	ancha	Tenor	7
8. (+)	MS	Leaf: distance from widest point to tip	Feuille: distance du point le plus large au sommet	Blatt: Abstand von breitester Stelle bis zur Spitze	Hoja: distancia del punto más ancho a la punta		
QN	(a)	short	petite	klein	corta	Alba	3
		medium	moyenne	mittel	media	Avonresister	5
		long	grande	groß	larga	Picador	7
9.	VG	Leaflet: division	Foliole: division	Blattfieder:	Folíolo: división		
(+)				Fiederung			
QN	(a)	weak	faible	gering	débil	Countess	3
		medium	moyenne	mittel	media	White King	5
		strong	forte	stark	fuerte	Picador	7
10.	VG	Leaflet: dentation of margin	Foliole: dentelure du bord	Blattfieder: Zähnung des Randes	Folíolo: dentado del borde		
QN	(a)	weak	faible	gering	débil	Sport	3
		medium	moyenne	mittel	medio	Javelin	5
		strong	forte	stark	fuerte	Countess	7

TG/218/2 Parsnip/Panais/Pastinake/Chirivía, 2012-03-28 - 11 -

		English	français	deutsch	español	Example Varieties/ Exemples/ Beispielssorten/ Variedades ejemplo	Note/ Nota
11.	VG/ MS	Leaflet: size	Foliole: taille	Blattfieder: Größe	Folíolo: tamaño		
QN	(a)	small	petite	klein	pequeño	Arrow	3
		medium	moyenne	mittel	medio	Tenor	5
		large	grande	groß	grande	Picador	7
12.	VG	Petiole: intensity of anthocyanin coloration	Pétiole: intensité de la pigmentation anthocyanique	Blattstiel: Stärke der Anthocyanfär- bung	Pecíolo: intensidad de la pigmentación antociánica		
QN		weak	faible	gering	débil	Tender and True	3
		medium	moyenne	mittel	media	White Gem	5
		strong	forte	stark	fuerte	MS2	7
13. (*) (+)	VG/ MS	Petiole: length	Pétiole: longueur	Blattstiel: Länge	Pecíolo: longitud		
QN		short	courte	kurz	corto	Kral	3
		medium	moyenne	mittel	medio	New White Skin	5
		long	longue	lang	largo	Countess	7
14. (*) (+)	VG/ MS	Root: length	Racine: longueur	Rübe: Länge	Raíz: longitud		
QN		short	courte	kurz	corta	Alba	3
		medium	moyenne	mittel	media	White Gem	5
		long	longue	lang	larga	Paragon	7
15. (*) (+)	VG/ MS	Root: width	Racine: largeur	Rübe: Breite	Raíz: anchura		
QN		narrow	étroite	schmal	estrecha	Fist	3
		medium	moyenne	mittel	media	White Gem	5
		broad	large	breit	ancha	Picador	7

TG/218/2 Parsnip/Panais/Pastinake/Chirivía, 2012-03-28 - 12 -

		English	français	deutsch	español	Example Varieties/ Exemples/ Beispielssorten/ Variedades ejemplo	Note/ Nota
16. (+)	MS	Root: distance from widest point to crown	Racine: distance du point le plus large à la partie supérieure	Rübe: Abstand von breitester Stelle bis zur Krone	Raíz: distancia del punto mas ancho a la corona		
QN		short	courte	kurz	corta	Andover	3
		medium	moyenne	mittel	media	Tender and True	5
		long	longue	lang	larga	Avonresister, White King	7
17. (*) (+)	VG	Root: shape	Racine: forme	Rübe: Form	Raíz: forma		
PQ		narrow obtriangular	obtriangulaire étroite	schmal verkehrt dreieckig	obtriangular estrecha	Fist	1
		medium obtriangular	obtriangulaire moyen	mittel verkehrt dreieckig	obtriangular media	Countess	2
		broad obtriangular	obtriangulaire large	breit verkehrt dreieckig	obtriangular ancha	Tenor	3
		medium obovate	obovale moyen	mittel verkehrt eiförmig	oboval media	Merlin	4
		broad obovate	obovale large	breit verkehrt eiförmig	oboval ancha	White King	5
		napiform	napiforme	rübenförmig	napiforme	Kral, Rotund	6
18. (*) (+)	VG	Root: depth of crown depression	Racine: profondeur de la dépression de la partie supérieure	Rübe: Tiefe der Einsenkung der Krone	Raíz: profundidad de la depresión de la corona		
QN		absent or very shallow	nulle ou très peu profonde	fehlend oder sehr flach	ausente o muy poco profunda	Kral	1
		shallow	peu profonde	flach	poco profunda	Polar	3
		medium	moyenne	mittel	media	Gladiator	5
		deep	profonde	tief	profunda	Avonresister, White King	7

TG/218/2 Parsnip/Panais/Pastinake/Chirivía, 2012-03-28 - 13 -

		English	français	deutsch	español	Example Varieties/ Exemples/ Beispielssorten/ Variedades ejemplo	Note/ Nota
19. (+)	VG	Root: width of crown depression	Racine: largeur de la dépression de la partie supérieure	Rübe: Breite der Einsenkung der Krone	Raíz: anchura de la depresión de la corona		
QN		absent or very narrow	nulle ou très étroite	fehlend oder sehr schmal	ausente o muy estrecha	Kral	1
		narrow	étroite	schmal	estrecha	Alba	3
		medium	moyenne	mittel	media	Countess	5
		broad	large	breit	ancha	Tenor	7
20.	VG	Root: external color	Racine: couleur externe	Rübe: Außenfarbe	Raíz: color externo		
PQ		white	blanche	weiß	blanco	New White Skin	1
		whitish cream	crème blanchâtre	weißlich cremefarben	crema blanquecino	Gladiator	2
		cream	crème	cremefarben	crema	Avonresister	3
21.	VG	Root: surface	Racine: surface	Rübe: Oberfläche	Raíz: superficie		
QN		very smooth	très lisse	sehr glatt	muy lisa	Countess	1
		smooth	lisse	glatt	lisa	Javelin	3
		medium	moyenne	mittel	media	White King	5
		rough	rugueuse	rauh	rugosa	Avonresister	7
		very rough	très rugueuse	sehr rauh	muy rugosa	Exhibition Long	9
22.	VG/ MS	Root: core width	Racine: largeur du cœur	Rübe: Breite der Mittelzone	Raíz: anchura del corazón		
(+)	MIS		uu cœui	Mitteizone	Corazon		
QN		narrow	étroit	schmal	estrecho	Arrow	3
		medium	moyen	mittel	medio	New White Skin	5
		broad	large	breit	ancho	White King	7
23.	VG	Male sterility	Stérilité mâle	Männliche Sterilität	Esterilidad masculina		
(+)							
QL		absent	absente	fehlend	ausente	New White Skin	1
		present	présente	vorhanden	presente	Palace	9

8. Explanations on the Table of Characteristics

8.1 Explanations covering several characteristics

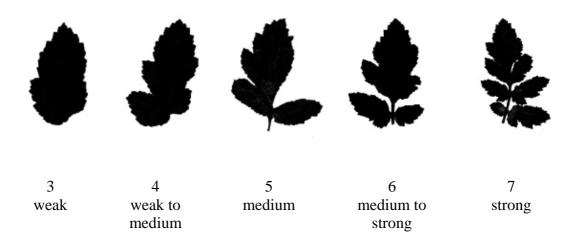
Characteristics containing the following key in the second column of the Table of Characteristics should be examined as indicated below:

(a) All observations on the leaf and the leaflet should be made on fully developed plants.

8.2 Explanations for individual characteristics

Ad. 9: Leaflet: division

Assessment should be made on the second leaflet from the bottom on one side of the midrib for each leaf recorded.




Ad. 11: Leaflet: size

Leaflet size refers to the area of the leaflet. Assessment should be made on the second leaflet from the bottom on one side of the midrib for each leaf recorded.

Ad. 6: Leaf: length Ad. 7: Leaf: width

Ad. 8: Leaf: distance from widest point to top
Ad. 13: Petiole: length



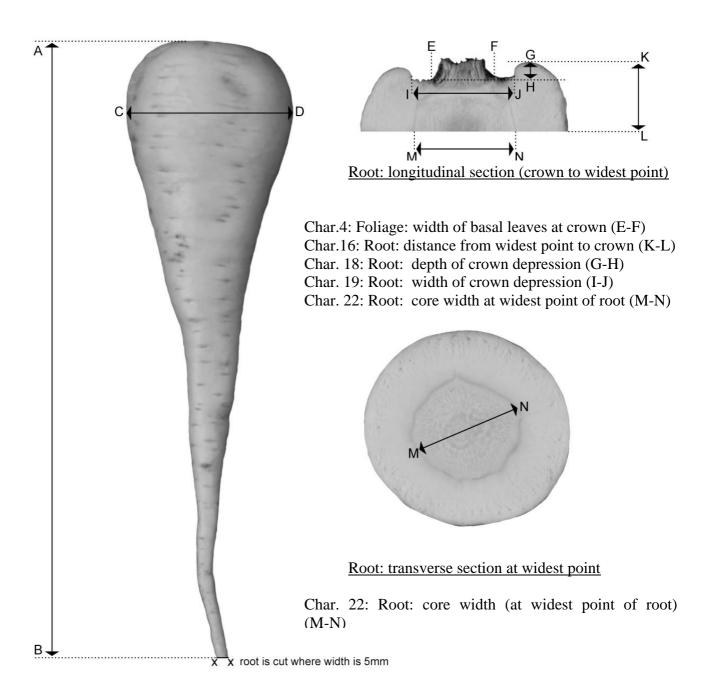
Ad.6: Leaf: length (A - B)

Ad. 7: Leaf: width (C - D)

Ad. 8: Leaf: distance from widest point to tip (A - E)

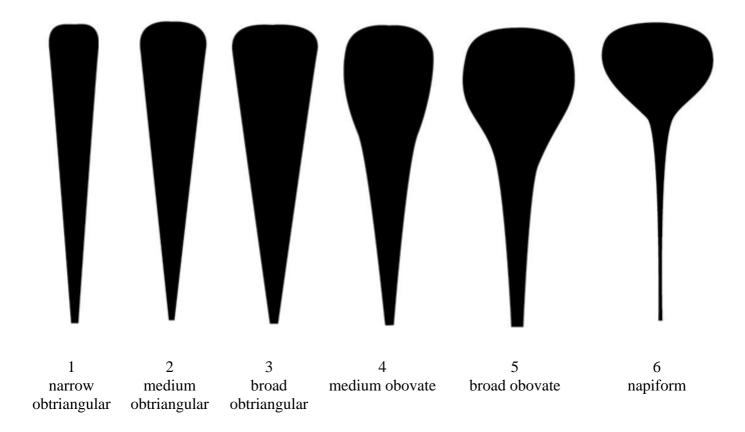
Ad. 13: Petiole: length (B – F)

Ad. 4: Foliage: width of basal leaves at crown Ad. 14, 15, 16, 18, 19, 22: Root characteristics



Char. 14: Root: length (A-B) Char. 15: Root: width (C-D)

Ad. 17: Root: shape



Ad. 23: Male sterility

The observation of male sterility should be made on the primary umbel when all flowers on the primary umbel are open. Male sterility is present if no pollen is produced. Visual inspection of the anthers or tapping the flower head over a dark card can be used to confirm the presence or absence of pollen. At least 30 roots of each variety to be assessed should be grown on to flowering.

TG/218/2 Parsnip, 2012-03-28 - 18 -

9. <u>Literature</u>

Rubatzky, V.E., Quiros, C.F., Simon, P.W. 1999: "Carrots and Related Vegetable *Umbelliferae*." Crop Production science in horticulture series 10. CAB International, Wallingford, UK. ISBN 0 85199 129 7

10. <u>Technical Questionnaire</u>

TEC	HNICAL QUESTIONNAIRE	Page {x} of {y}	Reference Number:				
			Application date: (not to be filled in by the applicant)				
	TECHNICAL QUESTIONNAIRE to be completed in connection with an application for plant breeders' rights						
1.	Subject of the Technical Ques	stionnaire					
	1.1 Latin Name	astinaca sativa L.					
	1.2 Common Name P	arsnip					
2.	Applicant						
	Name						
	Address						
	Telephone No.						
	Fax No.						
	E-mail address						
	Breeder (if different from app	licant)					
3.	. Proposed denomination and breeder's reference						
	Proposed denomination (if available)						
	Breeder's reference						

TECHNICAL QUESTIONNAIRE	Page $\{x\}$ of $\{y\}$	Reference Number:

*4.	Information on the breeding scheme and propagation of the variety	
	4.1 Breeding scheme	
	Variety resulting from:	
	4.1.1 Crossing [] (please state parent variety)	
	4.1.2 Mutation [] (please state parent variety)	
	4.1.3 Discovery and development [] (please state where and when discovered and how developed)	
	4.1.4 Other [] (please provide details)	

^{*} Authorities may allow certain of this information to be provided in a confidential section of the Technical Questionnaire.

TECHNICAL QUESTIONNAIRE	Page $\{x\}$ of $\{y\}$	Reference Number:

4.2	Method of	propagating the variety		
	(a)	Self-pollination	[]	
	(b)	Cross-pollination (i) population (ii) synthetic variety	[]	
	(c)	Hybrid	[]	
	(d)	Other (please provide details)	[]	

	1			

TECHNICAL QUESTIONNAIRE Page {x} of {y} Reference Number:

5. Characteristics of the variety to be indicated (the number in brackets refers to the corresponding characteristic in Test Guidelines; please mark the note which best corresponds).

	Characteristics	Example Varieties	Note
5.1 (6)	Leaf: length		
	very short		1[]
	very short to short		2[]
	short	Alba	3[]
	short to medium		4[]
	medium	New White Skin	5[]
	medium to long		6[]
	long	Tenor	7[]
	long to very long		8[]
	very long		9[]
5.2 (12)	Petiole: intensity of anthocyanin coloration		
	very weak		1[]
	very weak to weak		2[]
	weak	Tender and True	3[]
	weak to medium		4[]
	medium	White Gem	5[]
	medium to strong		6[]
	strong		7[]
	strong to very strong		8[]
	very strong		9[]

TECHNICAL QUESTIONNAIRE | Page {x} of {y} | Reference Number:

	Characteristics	Example Varieties	Note
5.3 (14)	Root: length		
	very short		1[]
	very short to short		2[]
	short	Alba	3[]
	short to medium		4[]
	medium	White Gem	5[]
	medium to long		6[]
	long	Paragon	7[]
	long to very long		8[]
	very long		9[]
5.4 (15)	Root: width		
	very narrow		1[]
	very narrow to narrow		2[]
	narrow	Fist	3[]
	narrow to medium		4[]
	medium	White Gem	5[]
	medium to broad		6[]
	broad	Picador	7[]
	broad to very broad		8[]
	very broad		9[]

TECHNICAL QUESTIONNAIRE Page {x} of {y} Reference Number:

	Characteristics	Example Varieties	Note
5.5 (17)	Root: shape		
	narrow obtriangular	Fist	1[]
	medium obtriangular	Countess	2[]
	broad obtriangular	Tenor	3[]
	medium obovate	Merlin	4[]
	broad obovate	White King	5[]
	napiform	Kral, Rotund	6[]
5.6 (20)	Root: external color		
	white	New White Skin	1[]
	whitish cream	Gladiator	2[]
	cream	Avonresister	3[]
5.7 (21)	Root: surface		
	very smooth	Countess	1[]
	very smooth to smooth		2[]
	smooth	Javelin	3[]
	smooth to medium		4[]
	medium	White King	5[]
	medium to rough		6[]
	rough	Avonresister	7[]
	rough to very rough		8[]
	very rough	Exhibition Long	9[]
5.8 (23)	Male sterility		
	absent	New White Skin	1[]
	present	Palace	9[]

TECHNICAL QUESTI	ONNAIRE	Page {x} or	f {y}	Reference Num	nber:			
6. Similar varieties and differences from these varieties Please use the following table and box for comments to provide information on how your candidate variety differs from the variety (or varieties) which, to the best of your knowledge, is (or are) most similar. This information may help the examination authority to conduct its examination of distinctness in a more efficient way.								
Denomination(s) of variety(ies) similar to your candidate variety variety differs from the similar variety(ies)		of the c	e the expression haracteristic(s) the similar ariety(ies)	Describe the expression of the characteristic(s) for your candidate variety				
Example	Root: external color		whitis	sh cream	cream			
Comments:								

IEC.	HNICAL	L QUI	ESTIONNAIRE	Page {	$\{X\}$)1 {y}	Kelefell	ce Number	<u>r.</u>	
[#] 7.	Additional information which may help in the examination of the variety									
7.1	In addition to the information provided in sections 5 and 6, are there any additional characteristics which may help to distinguish the variety?									
	Yes	[]		No	[]				
	(If yes,	please	e provide details)							
7.2	Are the	ere any	y special condition	ns for gr	owi	ng the vari	ety or cor	nducting th	ne examina	ation?
	Yes	[]		No	[]				
	(If yes,	please	e provide details)							
7.0	0.1	C	.•							
7.3	Other i	ntorm	ation							
8.	Author	izatio	n for release							
	(a) Does the variety require prior authorization for release under legislation concerning the protection of the environment, human and animal health?									
	Y	es	[]	No)	[]				
	(b) H	Ias su	ch authorization b	een obt	aineo	d?				
	Y	es	[]	No)	[]				
	If the	answe	er to (b) is yes, ple	ease atta	ach a	copy of th	ne authori	zation		

[#] Authorities may allow certain of this information to be provided in a confidential section of the Technical Questionnaire.

TG/218/2 Parsnip, 2012-03-28 - 27 -

TECHN	TECHNICAL QUESTIONNAIRE Page {x} of {y} Reference Number:									
9. I	9. Information on plant material to be examined or submitted for examination.									
9.1 The expression of a characteristic or several characteristics of a variety may be affected by factors, such as pests and disease, chemical treatment (e.g. growth retardants or pesticides), effects of tissue culture, different rootstocks, scions taken from different growth phases of a tree, etc.										
9.2 The plant material should not have undergone any treatment which would affect the expression of the characteristics of the variety, unless the competent authorities allow or request such treatment. If the plant material has undergone such treatment, full details of the treatment must be given. In this respect, please indicate below, to the best of your knowledge, if the plant material to be examined has been subjected to:										
(:	(a) M	icroorganisms (e.g. vir	us, bacteria, phytoplasi	na)	Yes []	No []				
((b) Ch	nemical treatment (e.g.	growth retardant, pesti	cide)	Yes []	No []				
((c) Ti	ssue culture			Yes []	No []				
((d) Ot	her factors			Yes []	No []				
P	Please p	rovide details for wher	e you have indicated "	yes".						
10. I hereby declare that, to the best of my knowledge, the information provided in this form is correct:										
A	Applicant's name									
S	Signature Date									

[End of document]