

Journal of Pharmacognosy and Phytochemistry

Available online at www.phytojournal.com



E-ISSN: 2278-4136 P-ISSN: 2349-8234 JPP 2018; 7(5): 2173-2178 Received: 01-07-2018 Accepted: 03-08-2018

#### Shweta Srivastava

M. Sc. Dairy Technology Scholar, Warner College of Dairy Technology, SHUATS, Allahabad, Uttar Pradesh, India

#### SK Akatar Hossain

Associate Professor, Warner College of Dairy Technology, SHUATS, Allahabad, Uttar Pradesh, India

#### Binod Kumar Bharti

Assistant Professor cum Jr. Scientist, SGIDT, Bihar Animal Sciences University, Patna, Bihar, India

#### Neeraj Kumar Dixit

Ph.D. Dairy Technology Scholar, Warner College of Dairy Technology, SHUATS, Allahabad Uttar Pradesh, India

Correspondence Shweta Srivastava M. Sc. Dairy Technology Scholar, Warner College of Dairy Technology, SHUATS, Allahabad, Uttar Pradesh, India

# Sensory evaluation of beverages by incorporation of aonla and beet root juice in paneer whey

Shweta Srivastava, SK Aktar Hossain, Binod Kumar Bharti and Neeraj Kumar Dixit

#### Abstract

Beverage industry is currently seeking to expand its products range, but also to constitute a way of maintain and improving people's health. Beverage products are mainly prepared from whey as its main ingredient. Whey beverages are widely consumed and are an ideal vehicle for functional delivery. The use of whey, aonla juice and beet root juice blends as a source of high protein, rich in vit C and minerals in production of whey beverages was studied. The present study was undertaken with objective of studying the standard procedure on quality evaluation of beverages by incorporation of Aonla juice and Beet root juice in Paneer whey and studied for its sensory properties. In the present investigation treatment  $T_0$ ,  $T_1$ ,  $T_2$  and  $T_3$  were formulated in which whey beverage was prepared by using whey, beet root juice and aonla juice was in the ratio of (100:00, 93:3:4, 92:4:4 and 91:5:4) respectively. The sensory score for overall acceptability of whey beverage of treatments  $T_0$ ,  $T_1$ ,  $T_2$  and  $T_3$  was found to be 7.40,7. 60, 8.60 and 7.00 respectively. Overall acceptability score on quality evaluation of beverages by incorporation of beet root juice and aonla juice in paneer whey and control milk, highest mean score of overall acceptability was recorded in  $T_2$  (8.60) followed by  $T_1$  (7.60),  $T_0$  (7.40) and  $T_3$  (7.00). It was found that among all treatments  $T_2$  (8.60) higher score in sensory evaluation and it considered as optimized product of whey beverage.

Keywords: Paneer whey, aonla, beet root, honey, sensory score

#### Introduction

Dairy beverages are produced from milk or its derivatives, with or without the addition of other ingredients and the dairy base represents at least 51% (vol/vol) of the formulation and Dairy beverage can be submitted to a fermentation process using yogurt cultures (Brazil, 2005). The consumption of dairy beverages is mainly associated with the consumption of yogurt, due to their similar sensory properties and the healthy habits of consumers (Zhu *et al*, 2009). From the technological view point, the main difference between yogurt and fermented dairy beverages is the addition of whey to the latter, which results in lower viscosity.

Whey is a byproduct from cheese, chhana and paneer industry and they are containing valuable nutrients like lactose, protein, minerals, vitamins etc., which have indispensable value as human food. Whey is resulted in unraveling the secrets of why protein and other components and established a sound basis for their nutritional as well as functional value. In the case of cheese production, ten parts of milk gives nine parts of whey and one part of cheese (Bylund, 2003)<sup>[4]</sup>. Whey and its preparations may serve as substitutes. Use of whey can have a positive impact not only on the consumers' health but also on the finances of many companies by reducing the costs of raw materials and thus lowering production costs (Bozanic *et al.*, 2014; Singh and Singh, 2012)<sup>[2, 12]</sup>. Cost reduction is achieved by the use of whey preparations as partial or complete replacements of milk powder (De Wit, 2001)<sup>[6]</sup>.

Aonla or Indian gooseberry is the fruit of deciduous tree mainly found in India. Aonla plant belongs to the family *Euphorbiaceae*. The fruit of this plant is round shaped with vertical stripes. It is greenish yellow in color and sour taste. This fruit is fibrous in nature. Fruit juice extract of Aonla has antioxidant and anti-inflammatory activities and create positive effects on glycemia, dyslipidemia, insulin, blood pressure and foam cell formation and additionally some mechanisms of these effects (Singh *et al.*, 2004) <sup>[13]</sup>. Fresh fruit of aonla is very rich source of ascorbic acid and appreciable source of total sugar, calcium, iron, phosphorus and also has great potential for processing (Khan, 2009) <sup>[9]</sup>.

The beet root (*Beta vulgaris* L. var. crassa L.) is a vegetable that is cultivated in many countries around the world. The beet produces a leafy top and a swollen root and both are used as food. The root of the beet plant is used as a cooked vegetable is manufactured into sugar and is also processed into pharmaceuticals, while the tops of the beet plant are used as a leafy

green vegetable. The beet is also an important component in animal feeds (Belal, 2007)<sup>[1]</sup>. Beet root is important in the sugar industry and providing above 40% of the raw materials used in the world for the manufacture of raw sugar (Koljajic, et al., 2003)<sup>[10]</sup>. The sugar beet is an important alternative to sugarcane. Consumption of red beet are beneficial, because which are rich source of antioxidants can contribute to protection from age related diseases. Red beet is one of the most potent vegetables with respect to antioxidant activity (Vinson et al., 1998); Zitnanova et al., 2006))<sup>[16, 18]</sup>. Red beet also can be used as antioxidants (Georgiev et al., 2010)<sup>[8]</sup>. Colors are important quality indicators of foods and that determine the Consumer acceptance of foods. Betalains are water-soluble nitrogen-containing pigments and found in high concentrations in red beet. It consists of two sub-classes such as betacyanins (red-violet pigments) and betaxanthins (yelloworange pigments) (Delgado Vargas et al., 2000; Stintzing et al., 2004) [14]. They have antimicrobial and antiviral effects (Strack et al., 2003) [15]. Betalains are particularly suited for use colouring of food products (Cai et al., 2001; Roy et al., 2004) [5, 11].

There was a great demand of Beverage drink in the market. So, the investigation was planned with a view to standardize techniques of manufacturing for beverage drink blend with beet root, honey, aonla and whey. It aims to improve the nutritional value of traditional Beverage drink.

# Materials and Methods

The experiment "Sensory evaluation of beverages by incorporation of Aonla and Beet root juice in Paneer whey" was carried out in the research lab of "Cyto Gene Research & Development" B - Block Chauraha, Indra Nagar, Lucknow, India - 226016

# Materials required

Paneer whey, aonla juice and beet root were collected from the local market Bhoothnath, Indra Nagar, Lucknow (U.P.). All the equipment's and glassware were procured from Cyto Gene Research & Development" B – Block Chauraha, Indra Nagar, Lucknow, India – 226016. All the chemicals were used AR and GR grade for analysis.

# **Treatment combination**

 $T_0$ -Control prepared from whey (100%)

 $T_1$ -Experimental sample prepared from whey, beet root juice and aonla juice (93:3:4)

 $T_2$ -Experimental sample prepared from whey, beet root juice and aonla juice (92:4:4)

 $T_3$  –Experimental sample prepared from whey, beet root juice and aonla juice (91:5:4)

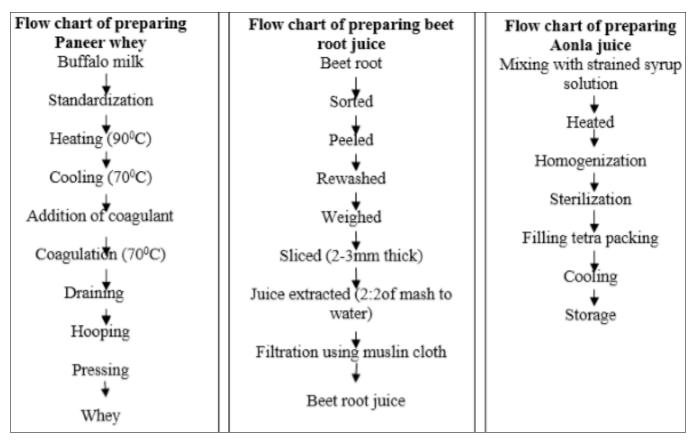
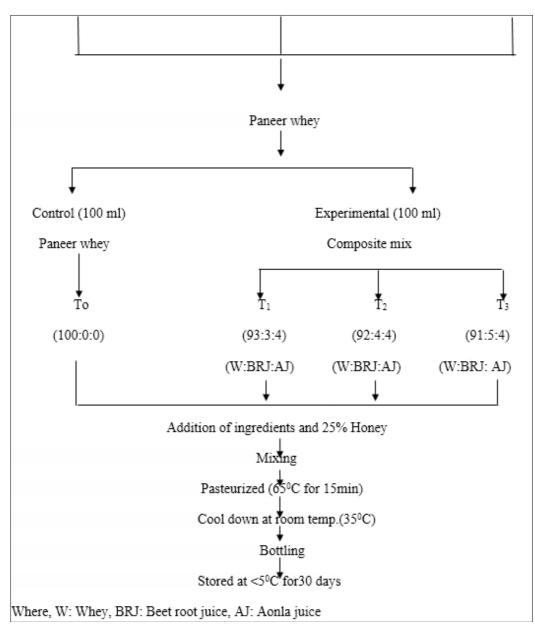


Fig. 1 Flow diagram for preparation of whey beverage



# **Technical Programme**

# The following analysis will be conducted during the Investigation

# Sensory evaluation

The representative samples of beverages where evaluated by five judges. The panel of the judges of constituted on the basis of interest, performance, motivation, willingness and reliability. The samples were presented to the penalist for sensory evaluation using 9 point hedonic scale on colour & appearance, flavour & taste, consistency and overall acceptability.

# **Statistical Analysis**

The Data was analyzed using Analysis of Variance (ANOVA) technique and Critical difference (C.D) in WASP software and excel software.

# **Results and Discussion**

Sensory evaluation is a scientific discipline used to evoke, analyze, measure and interpret results of those characteristics of foods, as they are perceived by the sense, smell, taste, touch and hearing. The sensory evaluation is very important in product evaluation with various advantages.

The data collected on the different aspects were tabulated and analyzed statistically using the method of analysis of variance and critical difference technique. The significant and nonsignificant differences observed have been analyzed critically within and between the treatment combinations. The results obtained from the analysis are presented on the basis of Sensory evaluation of on quality evaluation of beverages by incorporation of Aonla and Beet root juice in Paneer whey.

**Table 1** Average data for different parameters of control and experiments (in percent) of whey beverage

Parameters	Treatment						
	To	<b>T</b> 1	<b>T</b> <sub>2</sub>	<b>T</b> 3	F Cal 5% level	Result	C.D.
Colour and Appearance	7.80±0.24	7.60±0.50	8.60±0.06	7.40±0.37	4.05	S	0.81
Consistency	7.00±0.00	7.40±0.55	8.20±0.53	7.80±0.24	3.56	S	0.84
Flavour and Taste	7.00±0.00	7.20±0.34	8.60±0.06	7.60±0.45	6.20	S	0.88
Overall Acceptability	7.40±0.24	7.60±0.00	8.60±0.00	7.00±0.00	6.47	S	0.82

"Sensory evaluation of beverages by incorporation of Aonla and Beet root juice in Paneer whey" (9 point Hedonic scale):

#### Colour and appearance in sample of different treatments

The mean value for colour and appearance score of whey beverage in different sample of  $T_0$ ,  $T_1$ ,  $T_2$ , and  $T_3$  was found to 7.80, 7.60, 8.60 and 7.40 respectively. The sensory properties on quality evaluation of beverages by incorporation of beet root juice and aonla juice in Paneer whey was ranked between like very much to like extremely. Colour and appearance in samples of different treatments and control, highest score was obtained in case of  $T_2$  (8.60) followed by  $T_0$ 

#### $(7.80), T_1 (7.60) \text{ and } T_3 (7.40).$

On statistical analysis, the result of ANOVA observed that the F (Cal) value (4.05) was greater than the table value of F (3.49) at 5% level of significance. Therefore; the difference was significant, indicating significant effect of treatments on colour and appearance content. It was further analyzed that the difference between the mean values of  $T_1$ - $T_2$  (1.00) and  $T_2$ - $T_3$  (1.2) was greater than the C.D. value, 0.81 Therefore, the difference was significant. The difference between the mean values of  $T_0$ - $T_1$  (0.2),  $T_0$ - $T_3$  (0.4) and  $T_1$ - $T_3$  (0.2) was lower than the C.D. value, 0.81 Therefore, the difference was non-significant.

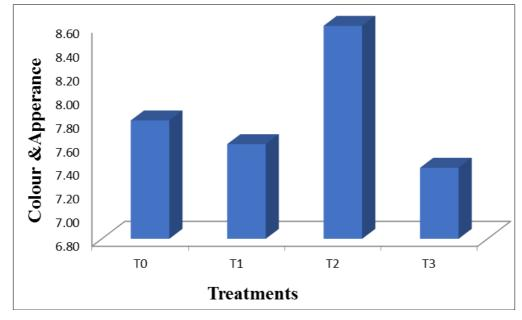


Fig 2: Average score of colour and appearance in the samples of control and experimental samples of whey beverage.

# Consistency in sample of different treatments

The mean value for consistency score of whey beverage in different sample of  $T_0$ ,  $T_1$ ,  $T_2$ , and  $T_3$  was found to 7.00, 7.40, 8.20 and 7.80 respectively. Consistency score in samples of different treatments and control, highest score was obtained in case of  $T_2$  (8.20) followed by  $T_3$  (7.80),  $T_1$  (7.40) and  $T_0$  (7.00). The C.D. Value at 5% level was observed 0.84.

The significant difference thus obtained was further analyzed statistically to find out the C.D between and within the different treatment combinations. The difference between the mean values of  $T_0$ - $T_2$  (1.2) was greater than the C.D. value, 0.84 Therefore, the difference was significant. The difference between the mean values of  $T_0$ - $T_1$  (0.4),  $T_1$ - $T_2$  (0.8),  $T_1$ - $T_3$  (0.4) and  $T_2$ - $T_3$  (0.4) was lower than the C.D. value, 0.84 Therefore, the difference was non-significant.

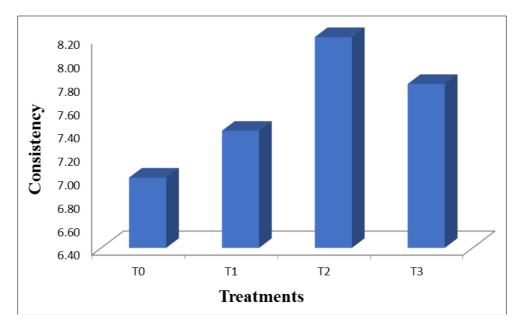


Fig. 3 Average score of consistency in the samples of control and experimental samples of whey beverage.  $^{\sim}2176\,^{\sim}$ 

Journal of Pharmacognosy and Phytochemistry

#### Flavour and taste in sample of different treatments

The mean value for flavour and taste score of whey beverage in different sample of  $T_0$ ,  $T_1$ ,  $T_2$ , and  $T_3$  was found to 7.00,7.20, 8.60 and 7.60 respectively. Flavour and taste score in whey beverage samples of different treatments and control, highest score was obtained in case of  $T_2$  (8.60) followed by  $T_3$ (7.60),  $T_1$  (7.20) and  $T_0$  (7.00). The C.D. Value at 5% level was observed 0.88.

The result of ANOVA observed that, the F (Cal) value (6.20) was greater than the table value of F (3.49) at 5% level of

significance. Therefore; the difference was significant, indicating significant effect of treatments on Flavour and taste percent. It was further analyzed that the difference between the mean values of  $T_0$ - $T_2$  (1.6),  $T_1$ - $T_2$  (1.4) and  $T_2$ - $T_3$  (1.0) was greater than the C.D. value, 0.88 Therefore, the difference was significant. The difference between the mean values of  $T_0$ - $T_1$  (0.2) and  $T_1$ - $T_3$  (0.4) was lower than the C.D. value, 0.88 Therefore, the difference was non-significant.

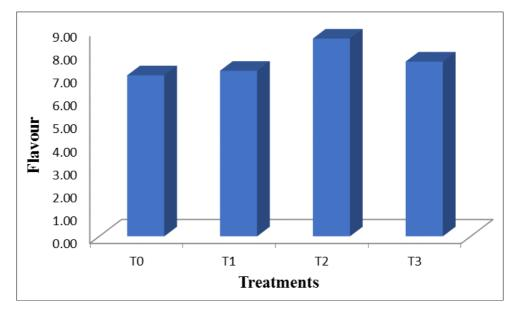


Fig 4: Average score of flavour and taste in the samples of control and experimental samples of whey beverage.

# Overall acceptability in sample of different treatments

The mean value for Overall acceptability score of whey beverage in different sample of  $T_0$ ,  $T_1$ ,  $T_2$ , and  $T_3$  was found to 7.40, 7. 60, 8.60 and 7.00 respectively. Overall acceptability score in samples of different treatments and control, highest score was obtained in case of  $T_2$  (8.60) followed by  $T_1$  (7.60),  $T_0$  (7.40) and  $T_3$  (7.00). It was observed from ANOVA, the F (Cal) value (6.47) was greater than the table value of F (3.49) at 5% level of significance. Therefore; the difference was significant, indicating significant effect of treatments on overall acceptability. The significant difference thus obtained was further analyzed statistically to find out the C.D. between and within the different treatment combinations. The difference between the mean values of  $T_0$ - $T_2$  (1.2),  $T_1$ - $T_2$  (1.0) and  $T_2$ - $T_3$  (1.6) was greater than the C.D. value, 0.82 Therefore, the difference was significant. The difference between the mean values of  $T_0$ - $T_1$  (0.2),  $T_1$ - $T_3$  (0.6) was lower than the C.D. value, 0.82 Therefore, the difference was non-significant.

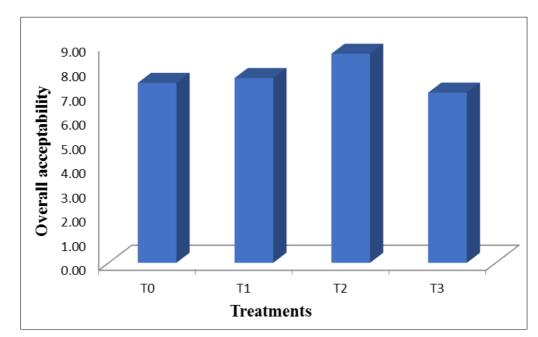


Fig 5 Average score of overall acceptability in the samples of control and experimental samples of whey beverage.  $\sim 2177 \sim$ 

#### Conclusion

The Colour and appearance scores in samples of different experimental treatments and control, the highest mean colour and appearance of whey beverage was recorded in the sample of  $T_2$  (8.60) followed by  $T_0$  (7.80),  $T_1$  (7.60) and  $T_3$  (7.40). The differences in these values of colour and appearance scores all treatment were significant. Similarly, the consistency in samples of different experimental treatments and control, the highest mean consistency of whey beverage was recorded in the sample of  $T_2(8.20)$  followed by  $T_3(7.80)$ ,  $T_1$  (7.40) and  $T_0$  (7.00). The differences in these values of consistency scores all treatment were significant. The flavour and taste in samples of different experimental treatments and control, the highest mean flavour and taste was recorded in the sample of  $T_2$  (8.60) followed by  $T_3$  (7.60),  $T_1$  (7.20) and  $T_0$  (7.00). The differences in these values of flavour and taste scores all treatment were significant. and the overall acceptability in samples of different experimental treatments and control, the highest mean overall acceptability of whey beverage was recorded in the sample of  $T_2$  (8.60) followed by  $T_1$  (7.60),  $T_0$  (7.40) and  $T_3$  (7.00). The differences in these values of overall acceptability scores all treatments were significant. In view of the experimental result obtained during the present investigation, it may be concluded that whey beverages can be successfully prepared by using beet root juice and aonla juice with paneer whey. Beverage made with beet root juice and aonla juice in treatment T<sub>2</sub> (92:4:4) was found best in terms of organoleptic attributes, since it received the highest score among all the treatments in terms of colour & appearance, consistency, flavour & taste and overall acceptability.

#### Acknowledgement

I take this opportunity to thank all the people who have given assistance to us in the form of advice, suggestions and any other for completion of this research paper. It is a pleasure to convey our gratitude to them all in our humble acknowledgment. It is an honour for us to express our sincere gratitude to Dean, Warner College of Dairy Technology, Sham Higginbottom University of Agriculture, Technology and Sciences, Allahabad for providing all necessary support for completion of this research paper.

#### Reference

- Belal IE H. Incorporating fodder beet Beta vulgaris cv. Majoral in Nile tilapia *Oreochromis niloticus* (L.) diet. Emir. J Food Agric. 2007; 19(1):22-30.
- 2. Bozanic R, Barukcic I, Jakopovic KL, Tratnik L, Possibilities of whey utilisation. Austin J Nutri. Food Sci. 2014; 2:1036.
- 3. Brazil. Development of probiotic dairy beverages: Rheological properties application of mathematical models in sensory evaluation. Journal of dairy science. 2005; 96:16-25.
- 4. Bylund G. Dairy Processing Handbook. Tetra Pak Processing Systems. 2003.
- 5. Cai Y, Sun M, Schliemann W, Corke H, "Chemical stability and colorant properties of betaxanthin pigments from Celosia argentea. Journal of Agriculture and Food Chemistry. 2001; 49:4429-4435.
- De Wit JN, Lecturer's handbook on whey and whey products. European Whey Products Association. Brussels, Belgium. Available at: (http://ewpa.euromilk.org/publications.html), 2001.

- Delgado-Vargas, F Jiménez, AR, Paredes-López, O Natural pigments: Carotenoids, anthocyanins, and betalains-characteristics, biosynthesis, processing, and stability, Critical Reviews in Food Science and Nutrition. 2000; 40:173-289.
- Georgiev VG, Weber J, Kneschke EM, Nedyalkov Denev P, Bley T, Pavlov AI. Antioxidant activity and phenolic content of betalain extracts from intact plants and hairy root cultures of the red beetroot Beta vulgaris cv. detroit dark red, Plant Foods for Human Nutrition. 2010; 65:105-111.
- 9. Khan KH, Roles of *Emblica officinalis* in Medicine. -A review, Bot. Res. Int. 2009; 2:218-228.
- Koljajic V, Djordjevic N. Grubic G, Adamovic M. The influence of zeolite on the quality of fresh beet pulp silages. Journal of Agricultural Sciences Vol. 2003; 48(1):77-84.
- 11. Roy K, Gullapalli S, Chaudhuri UR, Chakraborty R, The use of a natural colorant based on betalain in the manufacture of sweet products in India, Int. J Food Sci. Technol. 2004; 39(10):1087-1091.
- 12. Singh AK, Singh K, Utilization of whey for the production of instant energy beverage by using response surface methodology. Advance J Food Sci. Technol. 2012; 4:103-111.
- Singh V, Singh HK, Singh IS. Evaluation of aonla varieties (*Emblica officinalis* Gaertn) for fruit processing. Haryana Journal of Horticultural Sciences. 2004; 33(1/2):18-19.
- Stintzing FC, Carle R. Functional properties of anthocyanins and betalains in plants, food and in human nutrition, Trends in Food Science and Technology. 2004.15:19-38,
- 15. Strack D, Vogt T, Schliemann W, Recent advances in betalain research, Phytochemistry. 2003; 62:247-252.
- Vinson JA, Hao Y, Su X, Zubik L, Phenol antioxidant quantity and quality in foods: Vegetables, Journal of Agricultural and Food Chemistry. 1998; 46:3630-3634.
- 17. Zhu Kun Fan Zhihong Xu Chengcai Jia Lili, Studies on impact of health factors on yogurt consumption behaviors of Beijing consumers. Journal of Chinese. Institute Food Science Technology. 2009; 9:185-188.
- 18. Zitnanova I, Ranostajova S, Sobotova H, Demelova D, Pechan I, Durackova Z, Antioxidative activity of selected fruits and vegetables, Biologia. 2006; 61:279-284.