



### Combos

Trixi<sup>®</sup> ......3

### **Annuals**

Arctotis23
Argyranthemum22
Васора23
Begonia24
Bidens28
Bracteantha26
Calceolaria29
Calibrachoa30
Cineraria (see Pericallis) 87
Convolvulus
Cuphea
Dahlia
Diascia57
Euphorbia
Fuchsia46
Geranium47
Geranium Interspecific49
Geranium Ivy54
Geranium Zonal48

## Perennials

Delesses 1	08
Delosperma1	
Dianthus1	00
Gaura1	09
Lavender	110
Pot Carnation (see Dianthus)1	00

Glechoma	. 59
Helichrysum	58
Heliotrope	59
Impatiens Interspecific	64
Impatiens New Guinea	60
Lobelia	66
Lobularia	70
Lysimachia	59
Mandevilla	70
Nierembergia	70
Osteospermum	72
Pericallis	87
Petunia	78
Phlox	88
Portulaca	93
Salvia	90
Sanvitalia	93
Scaevola	92
Verbena	94

### Herbs

Herbs.....111

Product Information	116
Discontinued and Renamed Varieties	
Flowering Only Terms & Conditions	118
Plant Protection & Licensing	119
Terms & Conditions of Sale	
Rooting Guide	121
Finishing Guide	
Licensed Root & Sell Stations	Back Cover

NEW Headliner™

**NEW Headliner** Dark Saturn Petunia

**NEW Uno** Double PlumTastic Calibrachoa



**NEW Venti™** Pink+White Eye Dahlia

> **NEW Venti™** Tequila Sunrise

**NEW Dalaya™** Purple+White Dahlia

# Classic and "FanTastic" Performers

Four outstanding selections bring a dimensional flower form into 2020 – Dahlias, Calibrachoas, Petunias and Trixi<sup>®</sup> Combos – for out-of-this-world presentation and performance.

The National Garden Bureau proclaimed 2019 the Year of the Dahlia! With the addition of NEW Venti<sup>™</sup> Dahlia Series to our already outstanding collection, Selecta One provides the most diverse Dahlias – with double flowers and bicolors – to satisfy consumers.

This year, we have transitioned our MiniFamous® Calibrachoa collection into two series, Uno and Neo, making it easier than ever to choose from our classic core colors and striking patterns. Plus, the award-winning MiniFamous® Uno Double PinkTastic now has a new sibling in the Uno family with Double PlumTastic, as well as an exciting orange addition with MiniFamous® Neo Double OrangeTastic. All feature double flowers for double the impact.

With Selecta One<sup>®</sup>, you can buy and grow with confidence based on superior genetics, proprietary breeding and testing, world-class production and fantastic selections!

**NEW Raspberry Sorbet** featuring

MiniFamous Neo White Calibrachoa Starlet Magenta Star Petunia Blues Magenta+Eye Verbena See page 4 for Trixi mixes.



## Key to symbols

#### 20 Upgraded Variety

Varieties noted as 20 represent a significant improvement compared to last year's genetics. | Les variétés indiquées par la mention 20 représentent une amélioration significative comparativement à la génétique de l'année passée. | Las variedades marcadas con 20 indican un mejoramiento significativo, comparado con la genética del año anterior.



#### **High Density**

Varieties are especially suitable for high-density production and quick-turning crops. Mounding, compact habit, easyto-control vigor and early flowering allow for high-density growing and shipping. | Variétés convenant tout spécialement à la production de haute densité et aux cultures à rotation rapide. Port compact en dôme, vigueur facile à contrôler et floraison précoce permettant une culture et une expédition à haute densité. | Variedades especialmente adecuadas para producción de alta densidad y cultivos rápidos. Su hábito redondeado y compacto, vigor fácil de controlar y floración precoz permite envíos y producción de alta densidad.



#### Sun-Lover

Varieties are especially suitable for hot areas and growing in warmer temperatures. | Variétés qui conviennent particulièrement aux emplacements où il fait très chaud et à la culture sous des températures chaudes. | Varidades son especialmente apropiadas para áreas de calor y producción con temperaturas cálidas.



#### **No-Pinch**

Varieties mean savings on labor costs, less sanitary risk and shorter crop times. | Variétés qui permettent d'économiser à moyen terme sur les coûts de la main-d'œuvre et pour lesquelles le risque phytosanitaire et le temps de production sont moindres. | Variedades no requieren despuntes, por lo tanto se reducen tanto el costo de mano de obra, como los riesgos de sanidad, y el tiempo de cultivo.

#### **V** Vigor | Vigueur | Crecimiento

- 1 low | très compact | bajo
- 2 low-medium | compact | bajo-mediano
- 3 medium | moyen | mediano
- 4 medium-high | vigoureux | mediano-alto
- 5 high | trés vigoureux | alto

#### 🚯 Flowering Time | Floraison | Floración

- 1 very early |trés précoce | precoz
- 2 early | précoce | temprana
- 3 standard | mi-saison | estándar

#### 🛞 Heat Tolerance | Tolérance á la chaleur | Tolerancia al Calor

- A excellent |excellente | excellente
- B very good |trés bonne | muy buena
- C good | bonne | buena

#### **USDA Hardiness Zones**

Information on USDA Hardiness Zones for our perennials is provided on a separate line and in bold type below the description of each variety, for your convenience.









NOVELTY

# Trixi<sup>®</sup> Combos







# A combo for any occasion

	DS		MONO COMBO	DS	
éèà	NEW Batting Eyes 20	Page 13	(Carlos	Ball Game	Page 20
	NEW Berry Daring 20	Page 16		Brass Band (Duo)	Page 9
	NEW Bolero 20	Page 11		Caribbean Cocktail	Page 13
	NEW Double Date 20	Page 10		Daisy Falls	Page 6
	<b>NEW</b> Double The Heat (Duo)	Page 12	A REAL	Fairy	Page 19
	NEW Gold & Bold 20	Page 10	<b>A</b>	Flirtini	Page 7
	NEW Old Glory 20	Page 20		Heat of the Moment	Page 15
	NEW On the Double (Duo)	Page 18		Hotter than You Pink	Page 15
C.	<b>NEW</b> Purple with a Purpose 20	Page 19		Lollipop	Page 11
	NEW Sunset 20	Page 13	Real	Party Favor	Page 17
	NEW Sweet Candy 20	Page 13		Starspinner (Duo)	Page 17
	NEW Wild Berry 20	Page 17		Written in the Stars (Duo)	Page 7
COS.	NEW You PINKed My Interest	Page 14			





MULTI-SPECIE	Е СОМВОЗ		MULTI-SPECIE	S COMBOS	
	NEW Charged Up Cherry!	Page 11	-	Daisy Dance	Page 6
	<b>NEW</b> Crazy for Crayons 20	Page 8	A CAR	Double Delight	Page 9
	<b>NEW</b> Flamingo Feather 20	Page 6		Love Song	Page 11
	NEW Geisha Girl 20	Page 15	AND.	Nightfall	Page 18
<b>23</b>	NEW La Bomba 20	Page 9	2008	Out of the Blue	Page 7
	NEW Liberty Bell 20	Page 20	Rilly	Pop the Bubbly	Page 9
	NEW Night Watch 20	Page 8		Popular Demand	Page 6
A HANN	NEW Raspberry Sorbet	Page 16		Prime Time	Page 8
	NEW Spring Valley 20	Page 20		Salt Water Taffy	Page 17
	<b>NEW</b> Strawberry Shortcake 20	Page 14		Starlight Starbright	Page 18
	NEW Twinkle Star 20	Page 7	1000	Treasure Chest	Page 18
A A	Blueberry Parfait	Page 19	-531	Walk on a Cloud	Page 19
	Cajun Flare	Page 8	the second	Who Knew Orleans	Page 12
	Cherry Kiss	Page 15			

The second second





# A pop of purple for the early season



### Flamingo Feather 20

### **Daisy Dance**

MiniFamous® Neo Orange+Red Eye Calibrachoa Daisy Falls™ Purple Osteospermum Lascar™ Mango Orange Verbena (V) 4 (€) 2 (10) B



#### **Popular Demand**

NEW MiniFamous® Neo Double Deep Yellow Calibrachoa MiniFamous® Uno Violet Star Calibrachoa Daisy Falls™ Purple Osteospermum

🕅 4 🚯 2 🛞 В

### .....

Daisy Falls

Daisy Falls™ Pink Osteospermum Daisy Falls™ Purple Osteospermum Daisy Falls™ White Amethyst Osteospermum

🕅 4 🚯 2 🛞 В









### **Twinkle Star 20**

### Written in the Stars MiniFamous<sup>®</sup> Neo Deep Yellow Calibrachoa MiniFamous<sup>®</sup> Uno Violet Star Calibrachoa V 4 S 2 B B



### Out of the Blue

Namid<sup>™</sup> Early Yellow Bidens Magadi<sup>™</sup> Dark Blue Lobelia Lascar<sup>™</sup> White Verbena

🕅 4 😳 1 🛞 В

### Flirtini

MiniFamous® Neo Double Amethyst Calibrachoa MiniFamous® Uno Double Light Pink Calibrachoa MiniFamous® Neo Double Lemon Calibrachoa

🕅 3 🕓 2 🋞 B





# Go bold with mid-season, primary colors



### **TOP SELLER**

### **Prime Time**

Namid<sup>™</sup> Special Yellow Bidens Lascar<sup>™</sup> Dark Red Verbena Lascar<sup>™</sup> Dark Violet Verbena (₩) 4 (₩) 2 (₩) B





Night Watch 20

Blues™ Red Verbena

(V) 4 (€) 2 (∭) B

Namid<sup>™</sup> Special Yellow Bidens

NEW Starlet™ Velvet 20 Petunia

### **TOP SELLER**

### **Cajun Flare**

Namid™ Early Yellow Bidens Starlet™ Lavender Star Petunia Lascar™ Burgundy Verbena

🕅 3 🚯 2 🛞 В









### La Bomba 20

### **Double Delight**

MiniFamous<sup>®</sup> Uno Double Lemon Calibrachoa Magadi<sup>™</sup> White Lobelia Lascar<sup>™</sup> Burgundy Verbena () 3 () 1 () B



### **TOP SELLER**

### **Brass Band**

MiniFamous® Neo Deep Yellow Calibrachoa MiniFamous® Neo Vampire Calibrachoa (V) 4 (V) 2 (W) B

### **TOP SELLER**

### Pop the Bubbly

Starlet™ Yellow Petunia Lascar™ White Verbena Namid™ Early Yellow Bidens

🕅 3 🚯 2 🛞 В





### Sunny mixes - in single or double blooms!



### Double Date 20

MiniFamous<sup>®</sup> Neo Double Amethyst Calibrachoa MiniFamous<sup>®</sup> Uno Double Lemon Calibrachoa NEW MiniFamous<sup>®</sup> Uno Double Red 20 Calibrachoa

🕅 4 🚯 2 🛞 В

NEW MiniFamous<sup>®</sup> Neo Dark Blue Calibrachoa MiniFamous<sup>®</sup> Neo Deep Yellow Calibrachoa NEW MiniFamous<sup>®</sup> Neo Purple 20 Calibrachoa

V 4 🕑 2 🛞 B









### Bolero 20

NEW MiniFamous® Neo Dark Blue Calibrachoa MiniFamous® Neo Deep Yellow Calibrachoa MiniFamous® Neo Vampire Calibrachoa (V) 4 (§ 2 (1) B

### Charged Up Cherry!

MiniFamous® Uno Double Lemon Calibrachoa MiniFamous® Uno Raspberry Star Calibrachoa Blues™ Magenta+Eye Verbena (V) 4 (§) 2 (∭) B



#### Love Song

NEW MiniFamous® Neo Double Deep Yellow Calibrachoa Headliner™ Lipstick Petunia Fairy™ Blue Scaevola

🕅 5 🚯 2 🛞 A

### TOP SELLER

### Lollipop

MiniFamous® Neo Blue Calibrachoa MiniFamous® Neo Deep Yellow Calibrachoa MiniFamous® Neo Pink Calibrachoa

🕅 4 🕓 2 🋞 A





# Bring the heat with spicy hues

### **TOP SELLER**

#### Who Knew Orleans

MiniFamous® Uno Yellow+Red Vein Calibrachoa Headliner™ Red Petunia Lascar™ Mango Orange Verbena

🕅 3 🚯 2 🛞 В

### **Double The Heat**

NEW MiniFamous® Neo Double OrangeTastic Calibrachoa NEW MiniFamous® Uno Double Red 20 Calibrachoa (V) 4 (3) 2 (∭) B











### Sweet Candy 20

NEW MiniFamous® Neo Dark Blue Calibrachoa NEW MiniFamous® Neo Light Pink+Eye 20 Calibrachoa MiniFamous® Neo Orange+Red Eye Calibrachoa (V) 4 (3) 2 (10) B

### **Batting Eyes 20**

MiniFamous® Neo Orange+Red Eye Calibrachoa MiniFamous® Neo Salmon Pink+Eye Calibrachoa MiniFamous® Uno Yellow+Red Vein Calibrachoa (V) 4 (V) 2 (W) B



### **TOP SELLER**

### **Caribbean Cocktail**

MiniFamous® Neo Blue Calibrachoa MiniFamous® Neo Orange+Red Eye Calibrachoa MiniFamous® Neo Vampire Calibrachoa

🕅 4 🚯 2 🛞 В

MiniFamous® Neo Vampire Calibrachoa NEW MiniFamous® Neo Deep Orange Calibrachoa MiniFamous® Uno Yellow Calibrachoa

🕅 4 🕓 2 🛞 В





## Pretty pinks - perfect for Mother's Day!



### You PINKed My Interest

Gisele® Hot Pink Phlox Gisele® Pink Phlox Gisele® White Phlox

🕅 4 🚯 1 🛞 A

#### **Strawberry Shortcake 20**

**Big Falls™** White Bacopa **NEW MiniFamous® Neo** Light Pink+Eye 20 Calibrachoa **Lascar™** Burgundy Verbena

```
🕅 4 🚯 2 🛞 В
```









### Heat of the Moment

Marcada™ Dark Red Geranium Marcada™ Magenta Geranium Marcada™ Pink Geranium 🕅 3 🚯 2 🛞 A

### **TOP SELLER**

**Cherry Kiss** MiniFamous® Neo Salmon+Pink Eye Calibrachoa Headliner™ Lipstick Petunia Blues™ Light Pink+Eye Verbena 🕅 4 🚯 2 🛞 В



### Geisha Girl 20

MiniFamous® Neo Salmon Pink+Eye Calibrachoa Headliner™ Red Petunia Lascar™ Red Rose Verbena

🕅 4 🕑 2 🛞 В

### Hotter than You Pink

Headliner™ Lipstick Petunia Headliner<sup>™</sup> Pink Vein Petunia Headliner<sup>™</sup> White Petunia

🕅 4 🕑 2 🛞 В





## Delicious displays with berry tones



### **Raspberry Sorbet**

MiniFamous® Neo White Calibrachoa Starlet™ Magenta Star Petunia Blues™ Magenta+Eye Verbena

🕅 4 🕑 2 🛞 В

Berry Daring 20

NEW MiniFamous® Neo Dark Blue Calibrachoa NEW MiniFamous® Neo Purple 20 Calibrachoa MiniFamous® Neo Salmon+Pink Eye Calibrachoa

🕅 4 🕓 2 🛞 В









### Wild Berry 20

MiniFamous® Neo Blue Calibrachoa NEW MiniFamous® Neo Purple 20 Calibrachoa MiniFamous® Neo White Calibrachoa () 4 () 2 () B

### Starspinner

MiniFamous<sup>®</sup> Uno Pink Star Calibrachoa MiniFamous<sup>®</sup> Uno Violet Star Calibrachoa (V) 4 (S) 2 (W) B



### **Party Favor**

MiniFamous® Neo Blue Calibrachoa MiniFamous® Neo Pink Calibrachoa MiniFamous® Neo White Calibrachoa

🕅 3 🚯 2 🛞 В

### Salt Water Taffy

MiniFamous® Neo Salmon Pink+Eye Calibrachoa Starlet™ Pink Lemonade Petunia Blues™ Lavender+Eye Verbena

🕅 3 🚯 2 🛞 В





# Purple and white add sophisticated style





#### On the Double

NEW MiniFamous<sup>®</sup> Uno Double Dark Blue Calibrachoa NEW MiniFamous<sup>®</sup> Uno Double PlumTastic Calibrachoa () 4 () 1 () B

### **TOP SELLER**

Starlight Starbright

MiniFamous® Neo Blue Calibrachoa Starlet™ Lavender Star Petunia BeBop™ Lavender Verbena (♥ 4 (♥ 2 (₩) B



### **Treasure Chest**

Magadi<sup>™</sup> Electric Purple Lobelia Starlet<sup>™</sup> Lavender Star Petunia Lascar<sup>™</sup> White Verbena

🕅 3 🚯 2 🛞 В

### **TOP SELLER**

### Nightfall

MiniFamous® Neo Blue Calibrachoa Starlet™ Lavender Star Petunia Blues™ Lavender+Eye Verbena

🕅 4 🚯 2 🛞 В









### Fairy

Fairy<sup>™</sup> Blue Scaevola Fairy<sup>™</sup> Pink Scaevola Fairy<sup>™</sup> White Scaevola (𝒜) 3 (𝔄) 2 (𝔅) A

### **TOP SELLER**

Blueberry Parfait Big Falls™ Pearl Bacopa MiniFamous® Neo Light Blue Calibrachoa Blues™ Light Pink+Eye Verbena

(V) 4 🚯 2 (Ю) В



### Purple with a Purpose 20

NEW MiniFamous® Neo Dark Blue Calibrachoa MiniFamous® Neo Light Blue Calibrachoa MiniFamous® Neo White Calibrachoa

🕅 4 🕑 2 🛞 В

### Walk on a Cloud

Magadi<sup>™</sup> Basket White Lobelia Starlet<sup>™</sup> White Petunia Lascar<sup>™</sup> White Verbena

🕅 3 🚯 2 🛞 В





# Patriotic palettes – perfect for Summer!



### Old Glory 20

NEW MiniFamous<sup>®</sup> Neo Dark Blue Calibrachoa MiniFamous<sup>®</sup> Neo Vampire Calibrachoa MiniFamous<sup>®</sup> Neo White Calibrachoa (V) 4 (V) 2 (M) B



### Spring Valley 20

MiniFamous® Neo Blue Calibrachoa NEW MiniFamous® Neo Lava+Red Eye Calibrachoa Magadi™ Basket White Lobelia

🕅 4 🚯 2 🛞 В

### Ball Game

Headliner™ Blue Petunia Headliner™ Red Petunia Headliner™ White Petunia

🕅 3 🚯 1 🛞 B

# Annuals

•

.....





### LaRita™ Argyranthemum

Argyranthemum frutescens

This early-flowering, uniform series is offered in a large variety of standard and novelty colors to brighten up gardens and containers. The series also offers excellent branching, and is suited for landscape use in cool coastal climates.

**Height:** 17 to 24 in. (43 to 61 cm) **Spread:** 16 to 22 in. (41 to 56 cm)



✓ 2 ↔ 2 ↔ B
 LaRita Hot Pink
 Argyranthemum



🕅 2 🚯 2 🛞 В

LaRita Pink Lemonade Argyranthemum



♥ 2 ♥ 1 ♥ B
 LaRita Red
 Argyranthemum



𝔅 2 𝔅 2 𝔅 B
 LaRita Rose
 Argyranthemum



LaRita White Argyranthemum



LaRita Yellow Argyranthemum



✓ 2 ↔ 1 ↔ B
 LaRita Salmon Pink
 Argyranthemum

### Alessia Argyranthemum

Argyranthemum frutescens

Alessia features stunning white daisy blooms, made even more impressive by the large size of the flowers and their coverage over full silver foliage. Continuous new blooms keep the plant looking fresh in garden beds and large containers. This semi-vigorous variety also withstands Summer's heat.

Height: 23 to 25 in. (58 to 64 cm) Spread: 23 to 25 in. (58 to 64 cm)



LaRita Toffee Argyranthemum



𝔅 3 𝔅 2 𝔅 A
 Alessia Argyranthemum



### Opera™ Arctotis

Arctotis sp.

Fun series of compact arctotis is easy to control and finish in small pots for strong early-season sales. In three stunning colors, Opera makes a great complement to osteospermum and argyranthemum programs.

Height: 6 to 8 in. (15 to 20 cm) **Spread:** 12 to 16 in. (30 to 41 cm)



**♥**2 **№**1 **◎**C Opera Fire Arctotis



(V) 2 (€) 1 (∭) C Opera Orange Arctotis



(V) 2 (€) 1 (∭) C Opera Rose Arctotis

### Big Falls<sup>™</sup> Васора

Sutera grandiflora

Excellent branching, featuring large blooms with saturated colors and short crop time.

Height: 8 to 12 in. (20 to 30 cm) Spread: 8 to 12 in. (20 to 30 cm)



Big Falls Dark Blue Bacopa



Big Falls Dark Pink Bacopa



(V) 3 (€) 1 (∭) B Big Falls Pearl Bacopa



Big Falls White Bacopa

**Trixi Blueberry Parfait** featuring Big Falls Pearl Bacopa MiniFamous Neo Light Blue Calibrachoa Blues Light Pink+Eye Verbena

See page 4 for Trixi mixes.



# Mistral<sup>®</sup> Begonia Begonia boliviensis

Excellent branching makes Mistral the BEST begonia for hanging baskets! Large, eye-catching flowers mean lots of impulse sales. Great in mixed containers, too.

Height: 10 to 12 in. (25 to 30 cm) Spread: 14 to 16 in. (36 to 41 cm)





🔍 4 😲 2 🛞 В Dark Red



🕅 3 🚯 2 🛞 В Orange



🕅 3 🚯 2 🛞 В Pink



Yellow

Yellow

Annuals

### Mistral<sup>®</sup> Double Orange Begonia

Begonia boliviensis

This *boliviensis* cross offers excellent cutting performance for reliable production. Exciting, semi-double orange blooms complement a compact, well-branched plant.

Height: 10 to 12 in. (25 to 30 cm) Spread: 14 to 16 in. (36 to 41 cm)



✓ 2 ↔ 2 ↔ B
 Mistral Double
 Orange Begonia

### Marshmallow Begonia

Begonia cultivars

Compact *boliviensis* cross provides dependable production and strong performance in small pots. Attractive, well-branched plants feature lots of twotoned blooms.

Height: 6 to 8 in. (15 to 20 cm) Spread: 10 to 12 in. (25 to 30 cm)





Marshmallow Begonia



### Mohave™ Bracteantha

Bracteantha bracteata

The widest color range in bracteantha spans the seasons from Spring to Fall. Mohave's superior branching and mounding habit really hold up at retail. Big, brilliant flowers make Mohave perfect for mixed containers and landscaping.

Height: 14 to 16 in. (36 to 41 cm) Spread: 14 to 16 in. (36 to 41 cm)



Orange







₩ 3 🚯 2 🛞 A Basket Yellow





𝔍 3 𝔥 2 𝛞 B Dark Rose



♥ 3 🕑 2 🛞 B Orange





♥ 4 ⓑ 2 ⑧ A White



Yellow





### Namid<sup>™</sup> Bidens

Bidens ferulifolia

This one series fills all your bidens needs, with strong, well-branched varieties that provide controlled growth and long flower performance.

Height: 6 to 8 in. (15 to 20 cm) Spread: 12 to 20 in. (30 to 51 cm)



#### **NEW Trixi La Bomba 20** featuring

Namid Early Yellow Bidens NEW MiniFamous Neo Dark Blue Calibrachoa Headliner Red Petunia See page 4 for Trixi mixes.



Compact Yellow 20

Replaces Namid Compact Yellow for bigger blooms and better branching. Very sensitive to PGRs.



Early Yellow

Airy habit. Great choice for mixed containers.



Special Yellow

The habit of Compact Yellow 20, but with more vigor. A favorite in Northern markets.



# Calynopsis™ Calceolaria Calceolaria hybrida

Grow these unique, colorful varieties as premium potted floral products for early-season sales. Calynopsis works well in many pot sizes. Liner supply limited to specific producers and ship weeks.

Height: 10 to 12 in. (25 to 30 cm) Spread: 10 to 12 in. (25 to 30 cm)



(V) 2 (€) 2 (()) C Orange



(V) 2 (€) 2 (∭) C Orange Red Eye




Red

**₩**2 **⊕**2 **∭**C



Yellow With Red







# Calibrachoa

For 2020, we've further organized our MiniFamous® Calibrachoa offering into two main series, compact Uno, and medium-sized Neo, making your selection process that much easier. We have classic patterns to choose from, including doubles, stars and bicolors. Plus, the popular Uno Double PinkTastic is joined by Double PlumTastic, as well as Neo Double OrangeTastic! Wow 'em at retail with these novel features that set MiniFamous apart from the competition.



page 32

**Neo** page 34

NEW Trixi On the Double featuring NEW MiniFamous Uno Double Dark Blue Calibrachoa NEW MiniFamous Uno Double

PlumTastic Calibrachoa See page 4 for Trixi mixes.



### NEW Trixi Gold & Bold 20 featuring

NEW MiniFamous Neo Dark Blue Calibrachoa MiniFamous Neo Deep Yellow Calibrachoa NEW MiniFamous Neo Purple 20 Calibrachoa See page 4 for Trixi mixes.

**NEW Trixi Double The Heat** featuring NEW MiniFamous Neo Double OrangeTastic

Calibrachoa NEW MiniFamous Uno Double Red 20 Calibrachoa. See page 4 for Trixi mixes.



### MiniFamous® **Uno Calibrachoa** *Calibrachoa hybrida*

An early-to-finish, medium-compact calibrachoa with uniform flower timing across the series. It grows well in quart and gallon containers, but also thrives in hanging baskets as part of Trixi® combos. This series has the most diversity on the market, featuring classic core colors, doubles and stars! Screened for powdery mildew resistance.



Height: 8 to 10 in. (20 to 25 cm) Spread: 10 to 12 in. (25 to 30 cm)





₩ 3 🕑 1 🛞 A Dark Blue



♥ 4 ♥ 1 ♥ A
Pink 20





**⊘** 3 **③** 2 **⑧** B Pink Star



Raspberry Star



♥ 1 ● 1 ● A Red



𝔅 3
 𝔅 2
 𝔅 B
 Violet Star





**⊘** 3 **⊙** 1 **⊗** A Yellow



Yellow+Red Vein





(V) 2 (I) 1 (II) A Double Dark Blue



♥ 4 ⊕ 2 ⊛ A Double Red 20



𝔅 2 𝔅 1 𝔅 BDouble White+Pink Whirl



(V) 3 (V) 2 (W) A Double PlumTastic







♥ 1 ♥ 1 ♥ B
Double Close Up



♥ 2 ♥ 1 ♥ A Double PinkTastic



(V) 2 (V) 2 (W) A Double Light Pink



### MiniFamous® Neo Calibrachoa

Calibrachoa cultivars

For a uniform, semi-trailing habit, along with medium vigor and attractive flowering time, try MiniFamous Neo. It features large single blooms, NEW double blooms and a wide range of colors.

Height: 8 to 12 in. (20 to 30 cm) Spread: 12 to 15 in. (30 to 38 cm)





**⊘** 3 **③** 3 **⑧** A
Deep Orange



♥ 4 🕑 1 🛞 A Dark Blue



♥ 3 ⓑ 2 ⑧ A Deep Yellow



Blue



White+Yellow Eye







♥ 2 ♥ 2 ♥ B Lava+Red Eye



𝒜 3 𝔅 2 𝔅 BViolet Ice



♥ 3 € 2 ⑧ B Light Pink



𝔅 3 𝔅 2 𝔅 ALight Blue



♥ 3 🚯 3 🛞 A Pink



♥ 3 ↔ 2 ⊛ A Orange+Red Eye



𝔅 3
 𝔅 2
 𝔅 A
 Purple 20



**(V)** 3 **()** 2 **()** A Yellow



♥ 3 € 2 ⑧ A Salmon Pink+Eye





White

Neo continues on page 36



### MiniFamous® **Neo Calibrachoa** *Continued*



(V) 2 (V) 2 (V) A White+Yellow Eye



𝔍 3 𝔅 2 𝔅 ADouble OrangeTastic



𝒜 3 𝔅 2 𝔅 A
 Double Deep Yellow



(V) 3 (V) 3 (W) A Double Dark Blue



𝒜 3 𝔄 2 𝔅 ADouble Amethyst



♥ 3 ⊕ 1 ⊛ A Double Purple



𝔍 3 (𝔅) 2 (𝔅) ADouble Silver Blue



♥ 3 € 1 ₩ A Double Lemon



Double Pink

Cineraria see page 87



#### Early Blue Convolvulus

Convolvulus sabatius

Drought and heat tolerant! Strategic blue blooms with a mounded habit make exciting combos.

Height: 10 to 14 in. (25 to 36 cm) Spread: 10 to 12 in. (25 to 30 cm)



Early Blue Convolvulus

#### Prime White Convolvulus

Convolvulus sabatius

Easy-care and droughttolerant. Attractive white blooms complement mixed combos.

Height: 10 to 14 in. (25 to 36 cm) Spread: 10 to 12 in. (25 to 30 cm)



♥ 2 ( 2 ( APrime White Convolvulus

#### Cuphea

Cuphea hyssopifolia

Also known as Mexican heather, *Cuphea hyssopifolia* has fine, fernlike foliage and a plethora of small blooms. Heat loving and very easy to grow.

Height: 12 to 16 in. (30 to 41 cm) Spread: 16 to 18 in. (41 to 46 cm)





Pink Cuphea

#### Loreen™ Euphorbia

Euphorbia hypericifolia

Excellent branching and dense flowering make an eye-catching display at retail and in finished containers. Loreen is ideal for gallons and larger mixes.

Height: 10 to 12 in. (25 to 30 cm) Spread: 12 to 14 in. (30 to 36 cm)





Purple Cuphea



(V) 2 (€) 2 (∭) A

White Cuphea



Loreen White Euphorbia



# Dahlia

The National Garden Bureau proclaimed 2019 the Year of the Dahlia! Selecta One offers superior breeding, plus exciting patterns and bicolors, for terrific sell-through at retail. You'll find an incredible range of bloom and foliage colors to choose from for great garden showstoppers. With Selecta One, you can count on a strong and reliable supply chain for great cutting quality.





Annuals





A uniform, vigorous series of doubleflowered dahlias that brings a broad range of core single colors and exciting bicolors to the market. Venti is a series that fills the 2.5-qt. and larger dahlia needs by putting on a large flower display, and it provides a more controlled habit than the competition. Sourced from a worldwide-proven dahlia cutting farm, Venti varieties have been trialed and grown throughout Europe and North America with excellent results.

**Height:** 15 to 18 in. (38 to 46 cm) **Spread:** 12 to 14 in. (30 to 36 cm) LARGE

**Royal Purple** 





𝔍 3 𝔄 2 𝔅 BGolden Yellow



𝔍 3 (𝔅) 2 (𝔅) B
 Lemon



𝔅 3 𝔅 2 𝔅 BLight Rose



𝔍 3 𝔄 2 𝔅 BPassion Fruit



♥ 3 ⓑ 2 ⑧ B Pink+White Eye



𝔍 3 𝔅 2 𝛞 B Red+White





𝔍 3 𝔄 2 𝛞 B Royal Purple



𝔍 3 𝔅 2 𝔅 BTequila Sunrise



𝒜 3 𝔅 2 𝔅 B
 𝔅 B



### Dalaya<sup>™</sup> Dahlia Dahlia hybrida

Garden dahlia features big blooms and exotic bicolors that charm with awesome retail appeal. This series is known for having excellent garden performance and powdery mildew resistance that beats the competition across all varieties. Plus, Dalaya is well-branched with an exceptional habit, ideal for gallon and larger pots.

Height: 16 to 18 in. (41 to 46 cm) Spread: 12 to 16 in. (30 to 41 cm)





🕅 3 🚯 3 🛞 В



🕅 3 🚯 2 🛞 B Purple+White



🕅 4 🕓 3 🛞 A Pink+Rose Eye



Pink+White



SelectaNorthAmerica.com or 800 879-2255





𝒜 3 𝔅 3 𝔅 BVampire



♥ 3 € 2 ⑧ B
White



♥ 4 ⓑ 3 ⑧ A Pink+Lemon



𝔍 4 🤄 3 🛞 A Red



Yellow+Red Eye



♥ 4 ⓑ 3 ⑧ A Red+Yellow Eye



♥ 3 ⓑ 3 ⑧ A Yellow



♥ 4 🕑 3 🛞 A Yellow+Red Eye



𝔅 3 𝔅 3 𝔅 APink+Yellow Eye



### City Lights<sup>™</sup> Dahlia Dahlia hybrida

Dark-leafed garden dahlia comes from Dalaya breeding, so it is a powerhouse in the garden. The dark leaf makes it pop with contrast. Its bold, bicolor blooms last all season long. This series is a magnet for butterflies and birds. Dark-leafed varieties are known for having excellent color and good branching. City Lights makes an outstanding centerpiece.

Height: 16 to 18 in. (41 to 46 cm) Spread: 12 to 16 in. (30 to 41 cm)





𝔍 3 𝔅 2 𝛞 A Golden Yellow



𝔍 3 𝔄 2 𝔅 ALavender Pink



♥ 3 ⓑ 3 ⑧ A Purple



Red

Golden Yellow



selecta®

### Dahlietta<sup>®</sup> Dahlia Dahlia pinnata

Dahlietta flowers in as little as 7 weeks for quick turns. More colors, patterns and improvements create a best-in-class, easy-to-grow assortment.

Height: 8 to 10 in. (20 to 25 cm) Spread: 12 to 14 in. (30 to 36 cm)





(V) 2 (V) 2 Anna



𝒜 2 𝔄 1Louise



Patty 20



V 2 I 1 Blanca



() 2 () 1 Coby

Y



♥ 2 🚯 1 Lily



♥ 2 ♥ 2Paula







V 2 🚯 1 Julia



Rachel









♥ 2 ● 2 ● BCompact Red+Violet



♥ 2 ♥ 2 ♥ BCompact Red+White



♥ 3 € 2 ⑧ B Red+Blue



𝔍 3 ↔ 2 🛞 B Red+White

selecta

## Geranium

Enjoy a wide range of colors that are great for containers and hanging baskets with Selecta One's zonal and ivy geraniums. This heat-loving collection has been developed with leading European genetics from a consistent, reliable production farm in Kenya. Just use the pot sizing chart to see which size works best for your program.





### Super Moon Red Zonal Geranium

Pelargonium x hortorum

This stunning, large-flowered zonal geranium features dark red blooms on a very strong, vigorous plant. It has unique, very dark stems that provide contrast. Heat-tolerant variety is perfect for the landscape.

**Height:** 12 to 18 in. (30 to 46 cm) **Spread:** 10 to 14 in. (25 to 36 cm)









### Marcada<sup>™</sup> Interspecific Geranium

Pelargonium cultivars

This strong geranium series offers superior flower retention throughout growth, shipping and on the retail shelf. It thrives in the heat, thrilling home gardeners throughout the Summer season.

Height: 12 to 16 in. (30 to 41 cm) Spread: 12 to 18 in. (30 to 46 cm)





🕅 3 🚯 1 🛞 A Pink+Purple Eye



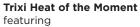
(V) 4 (€) 1 (∭) A Dark Red



(V) 4 (€) 1 (∭) A Magenta



Pink



Marcada Dark Red Geranium Marcada Magenta Geranium Marcada Pink Geranium See page 4 for Trixi mixes.



### Moonlight<sup>™</sup> Zonal Geranium

СОМРАСТ 🕻

C

Pelargonium x hortorum

This dark foliage, compact and uniform series for the grower is the solution for pot-tight production and bench runs. Early flowering, with three to four large flowers at first flush, it provides a superior display of upright plants at retail. Perfect for quart and gallon programs.

Height: 10 to 12 in. (25 to 30 cm) Spread: 10 to 12 in. (25 to 30 cm)





𝔅 3 𝔅 2 𝔅 B
 Brilliant Red



♥ 2 ⓑ 2 ⑧ B Coral



Dark Fuchsia





𝔍 3 𝔄 2 𝔅 BPink+Eye



♥ 3 2 8 B
Dark Red







(V) 3 (V) 2 (W) A Cranberry Blush



♥ 3 ⓑ 2 ⑧ A
Pink



🕑 3 🕓 2 🛞 B Dark Fuchsia



𝔍 3 𝔄 2 𝔅 BRaspberry Blush





♥ 2 ♀ 2 ⑧ B Scarlet Red



♥ 3 ⓑ 2 ⑧ A White



### Sunrise<sup>™</sup> Zonal Geranium

Pelargonium x hortorum

This large-flowered series features early blooms on a green leaf, medium vigor plant, great for bench runs! With a super color range and upright habit, Sunrise is perfect for your larger basket and gallon container programs.

Height: 12 to 14 in. (30 to 36 cm) Spread: 12 to 14 in. (30 to 36 cm) MEDIUM





(v) 2 (€) 2 (∞) A Red



♥ 1 ♀ 2 ⑧ B Brilliant Red



𝔅 3 𝔅 2 𝔅 B
 Raspberry Eye



Orange

· (V) 3 · (S) 2 (∭) B Fuchsia



(V) 3 🚯 2 (W) Β Light Salmon



W 2 9 2 W Hot Pink





𝔍 3 𝔄 2 𝔅 BLight Pink



𝒜 3 𝔅 2 𝔅 BOrange



₩ 3 🚯 2 🛞 B Hot Rose+Eye



𝔍 2 𝔄 2 𝔅 ABright Scarlet



𝔍 3 𝔅 2 𝔅 ASalmon





𝔍 3 🕓 2 🛞 B Dark Red





♥ 2 ● 2 ● BLavender+Red Eye



♥4 ↔1 ⑧ B Violet



𝔅 3 (𝔅) 2 (𝔅) B
 𝔅 White



♥ 2 ⓑ 2 ⑧ A White+Eye



## Royal<sup>™</sup> Ivy Geranium

MEDIUM

Pelargonium peltatum

Early flowering makes for quick turns, and excellent oedema resistance results in clean foliage at retail. Medium, well-branched, vigorous plants have semi-trailing habits for terrific baskets.

Height: 10 to 12 in. (25 to 30 cm) Spread: 14 to 18 in. (36 to 46 cm)





♥ 3 € 2 ⑧ B Amethyst



♥ 3 2 8 Blue

Lavender





𝔍 3 𝔄 2 𝔅 BBrilliant Red



♥ 2 ♣ 2 ⑧ B
Candy Cane®



𝔍 3 𝔄 2 𝔅 BDark Burgundy



♥ 4 € 2 ⑧ B Dark Red



♥ 3 № 2 ₩ B Lavender



♥ 3 ⓑ 2 ⑧ B Light Pink



(♥ 3 (€) 2 (8) B Pink



♥ 3 ⓑ 2 ⑧ B Purple Red



𝔍 3 𝔅 2 𝔅 BSalmon



♥ 3 ♀ 2 ♥ A Scarlet Red



𝔅 3 𝔅 2 𝔅 B
 Sweet Candy



White



### Glacier White Ivy Geranium

Pelargonium peltatum





#### Piccadilly™ Diascia

Diascia cultivars

Extended color range in an early-flowering series. Compact plants have large flowers that make a lovely display on short stems. Offers best performance in cool weather.

Height: 7 to 9 in. (18 to 23 cm) Spread: 8 to 10 in. (20 to 25 cm)





₩ 3 3 1 8 B Dark Salmon



♥ 3 ♀ 2 ⑧ B
Denim Blue



♥ 3 ♥ 1 ♥ B
Dark Orange



𝔍 3 𝔄 1 𝛞 B Dark Red



Pink



♥ 3 ♥ 1 ♥ B
White



**NEW Trixi Flamingo Feather 20** featuring

Big Falls Pearl Bacopa Piccadilly Dark Salmon Diascia Daisy Falls Purple Osteospermum See page 4 for Trixi mixes.

SelectaNorthAmerica.com or 800 879-2255



#### 📼 Silver Ribbon Helichrysum

Helichrysum italicum

A new helichrysum for the Selecta One line! It has a completely new habit and texture of helichrysum compared to Silver Threads or any other variety on the market. Silver Ribbon has flat, needle-like foliage and an upright, vigorous habit, and is selected for shippability and propagation success. Plus, this variety provides a sweet fragrance on the retail shelf and in the home garden.

Height: 12 to 14 in. (30 to 36 cm) Spread: 10 to 12 in. (25 to 30 cm) USDA Hardiness Zone: 7a to 7b



♥ 4 ⓑ 3 ⑧ A Silver Ribbon



Helichrysum italicum

Another new helichrysum addition to the Selecta One offering! It has a completely new habit and texture of helichrysum compared to Silver Threads or any other variety on the market. Silver Stitch has small, round, needle-like foliage and a compact, mounding habit, so it will not overgrow in the garden or container. Grow this helichrysum as an easier-to-manage replacement for calocephalus. Plus, it is drought tolerant and stays full.

Height: 8 to 14 in. (20 to 36 cm) Spread: 6 to 14 in. (15 to 36 cm) USDA Hardiness Zone: 7a to 7b

#### Silver Threads Helichrysum

Helichrysum italicum

Features a nice spread and good branching, making it excellent for combinations. Medium-sized, flat, needle-like foliage has a soft, silvery color. A top choice in helichrysum, with an interesting foliage shape and super garden performance.

Height: 10 to 12 in. (25 to 30 cm) Spread: 8 to 12 in. (20 to 30 cm) USDA Hardiness Zone: 7a to 7b





Silver Stitch



𝔅 3 𝔅 3 𝔅 ASilver Threads



#### Variegata Glechoma

Glechoma hederacea

Creeping Charlie is an attractive, variegated vining perennial. It's an excellent component in mixed containers, but also works well as a ground cover.

Height: 4 to 6 in. (10 to 15 cm) Spread: 10 to 12 in. (25 to 30 cm) USDA Hardiness Zone: 4b to 9a




(V 5 (€) 3 (∭) B Variegata Glechoma

#### Goldilocks Lysimachia

Lysimachia nummularia

Low-care, trailing plant has lime green leaves that turn iridescent in the sun. Selfcleaning. Recommended for use in mixed containers. Temperate perennial.

Height: 2 to 4 in. (5 to 10 cm) Spread: 12 in. (30 cm) USDA Hardiness Zone: 3a to 10b



(V 3 ()) A Goldilocks Lysimachia

#### Marino<sup>™</sup> Heliotrope

Heliotropium arborescens

Superbly scented! Selected for easy shipping of unrooted and rooted cuttings, these easy-to-grow varieties have an upright habit.

Height: 10 to 14 in. (25 to 36 cm) Spread: 12 to 18 in. (30 to 46 cm)





Marino Blue Heliotrope



Marino White Heliotrope





### ImPower<sup>™</sup> New Guinea Impatiens Impatiens hawkeri

#### Fast-to-finish and highly programmable - for quick-turn success!

This fast-to-finish, highly programmable New Guinea ensures quick-turn success. Uniform series has all colors flowering within one week. By choosing ImPower, growers can reliably produce high-density pots and packs that will consistently flower early and deliver superior show. Plus, this series includes a full range of exciting solids and bicolors on large blooms. Best in small containers.

Height: 8 to 10 in. (20 to 25 cm) Spread: 10 to 12 in. (25 to 30 cm)







🕖 2 😳 1 🛞 В Lavender (green foliage)



🕅 3 🚯 1 🛞 В Orange (green foliage)



(V) 3 (€) 1 (∭) B Purple Blue (green foliage)



(V) 2 (€) 1 (∭) B

Red Flame (green foliage)



(V) 3 (€) 1 (∭) B

Salmon (green foliage)



🕅 3 🚯 1 🛞 B Violet (green foliage)



White (green foliage)



(V) 2 (€) 1 (∭) B

Dark Red (dark green foliage)



(V) 3 (€) 1 (∭) B Electric Purple (dark green foliage)



🕅 3 🚯 1 🛞 B White Pink Eye

(dark green foliage)



White Red Flame (dark green foliage)



#### ColorPower<sup>™</sup> New Guinea Impatiens

Impatiens hawkeri

Count on ColorPower for a great range of colors, including bright novelties. Outstanding habit and flower presentation, in large pots and baskets with big, vibrant blooms that light up the shade.

Height: 8 to 10 in. (20 to 25 cm) Spread: 10 to 12 in. (25 to 30 cm)





🕅 2 🚯 2 🛞 В Cerise Frost (green foliage)



**♥ 3 𝔅 2 𝔅 B** 

Dark Pink (green foliage)



🕅 2 🚯 2 🛞 В

Magenta Frost (green foliage)



🕅 2 🚯 2 🛞 В Orchid (green foliage)



Purple Blue (green foliage)



🕅 з 💮 з 🛞 в

Red Flame (green foliage)



(V) 3 (€) 2 (∭) B

Rose (green foliage)



₩3 🕑 2 🛞 A Salmon Pink (green foliage)




(V) 3 (€) 2 (∭) B Violet





White (green foliage)





(*i*) 3 (*i*) 2 (*i*) B Coral Flame (dark green foliage)



𝒜 3 ↔ 2 ↔ B
 Dark Pink Flame
 (dark green foliage)



✓ 2 ↔ 2 ⊛ B
 Dark Red
 (dark green foliage)



🕅 3 💮 3 🛞 В

Lavender Flame (dark green foliage)



Light Pink+Eye (dark green foliage)



𝔍 3 𝔅 3 𝔅 BOrange Flame

Orange Flame (dark green foliage)



Orchid Flame (dark green foliage)



**♥ 3 𝔅 2 𝔅 B** 

White Red Flame (dark green foliage)



### Bounce<sup>™</sup> Interspecific Impatiens Impatiens hawkeri

Best for the shade, Bounce boasts plenty of color and excellent garden performance. Great branching, low maintenance and fast flowering, Bounce offers proven performance in shade and heat, plus downy mildew resistance.

Height: 14 to 20 in. (36 to 51 cm) Spread: 14 to 20 in. (36 to 51 cm)








🕑 3 🕓 2 🛞 A Bright Coral



🕅 3 🚯 2 🛞 A Cherry



Pink Flame


**Bright Coral** and Violet



(V) 3 (€) 2 (∭) A Violet



White





### Big Bounce<sup>™</sup> Interspecific Impatiens Impatiens hawkeri

Like Bounce, only bigger! Vigorous series is ideal for landscape use.

Height: 20 to 30 in. (51 to 76 cm) Spread: 20 to 36 in. (51 to 91 cm)







(V) 4 (€) 2 (∭) A Cherry



(V) 4 (€) 2 (∭) A Lavender



(V) 4 (€) 2 (∭) A Lavender Flame



Lilac



♥4 🕑 2 🛞 A Pink



(V) 4 (€) 2 (∭) A White



♥ 4 ⓑ 2 Ŵ A Red



Cherry



# Lobelia

Known for its heat tolerance, the entire Magadi<sup>™</sup> family brings variety to the lobelia class. Whether you are looking for a densely branched option to fill compact pots or a vigorous, trailing variety ideal for large hanging baskets, let Selecta One be your number one source for lobelia.





### Magadi<sup>™</sup> Lobelia Lobelia cultivars

The entire Magadi line is known for its heat tolerance. The nice mounding of Magadi works well in pots or the landscape. Best for 1-gallon and patio pots.

Height: 6 to 10 in. (15 to 25 cm) Spread: 8 to 12 in. (20 to 30 cm)







(V) 3 (€) 3 (∭) A Blue



(V 3 (3) 2 (8) A Dark Blue



(V) 3 (€) 2 (∭) A Electric Blue



♥3 ⊕2 ∭A Electric Purple



White 🚺

**Electric Purple** 

Annuals



## Magadi™ Compact Lobelia

#### Lobelia cultivars

Upright and densely branched, "Compact" lives up to its name. Ideal for quarts and 4.5-in. (11-cm) pots.

Height: 6 to 10 in. (15 to 25 cm) Spread: 8 to 12 in. (20 to 30 cm)



СОМРАСТ





♥ 2 € 2 ⑧ B Blue+Eye



♥ 2 ⓑ 2 ⑧ B Purple



✓ 2 ↔ 2 ↔ ADark Blue



White

Blue

Annuals

### Magadi<sup>™</sup> Basket Lobelia

Lobelia cultivars

Vigorous and floriferous varieties feature lovely trailing blooms. Best for 12 to 14-in. (30 to 36-cm) baskets.

Height: 6 to 10 in. (15 to 25 cm) Spread: 8 to 12 in. (20 to 30 cm)





𝔍 4 ↔ 2 🛞 B Dark Blue



♥ 2 ⊕ 2 ● BDark Purple





#### 🐨 Featherlight Lobularia

Lobularia maritima

A good variety of lobularia that offers a shippable cutting for use in different sizes of containers. This is a great choice for growers, allowing them to tailor their needs for large containers and single-species baskets. Provides a sweet fragrance on the retail shelf and in the home garden.

Height: 4 to 6 in. (10 to 15 cm) Spread: 12 to 16 in. (30 to 41 cm)





Featherlight White Lobularia

#### Dundee Mandevilla

Mandevilla sanderi

These very strong plants with vivid, non-fading flowers are available as unrooted or callused cuttings. With Dundee, growers can produce mandevilla cost-effectively and with different production options, providing top-performing, intensely colored plants.

Height: 24 to 48 in. (61 to 122 cm) Spread: 8 to 12 in. (20 to 30 cm)





𝔍 3 𝔄 2 𝔅 A
 Dundee Pink Mandevilla



𝔍 4 ↔ 2 ↔ A
 Dundee Red Mandevilla



Dundee Red Mandevilla



#### 睡 Magnetica Mandevilla

Mandevilla sanderi

A new mandevilla series for the Selecta One assortment! Comes in two colors, Pink and Dark Red. Magnetica provides a more vigorous and climbing habit with larger, non-fading blooms compared to Dundee.

Height: 24 to 48 in. (61 to 122 cm) Spread: 14 to 18 in. (36 to 46 cm)





𝔍 4 𝔅 2 𝔅 A
 Magnetica Dark Red
 Mandevilla



𝔍 4 𝔄 2 𝛞 A
 Magnetica Pink Mandevilla

#### Lara™ Nierembergia

Nierembergia caerulea

Compact, early-blooming Lara makes easy, attractive patio pots.

Height: 8 to 10 in. (20 to 25 cm) Spread: 8 to 10 in. (20 to 25 cm)





Magnetica Dark Red Mandevilla



𝔍 3 𝔄 2 𝛞 A
 Lara Dark Blue Nierembergia



Lara White Nierembergia



#### Daisy Falls™ Osteospermum

Osteospermum ecklonis

Perfect for early-Spring baskets! Daisy Falls is a breakthrough series that grows and blooms with traditional osteospermum on a more vigorous, trailing frame. Ideally suited for combos as well as single-variety applications. Continues to perform longer into the season. Will tolerate inclement early-Spring conditions with excellent shippability and shelf life at retail.

Height: 8 to 12 in. (20 to 30 cm) Spread: 20 to 24 in. (51 to 61 cm)





♥ 4 ⓑ 2 ⑧ A Purple

#### ► 🕅 4 🚯 2 🛞 A

White Amethyst

#### Trixi Daisy Dance

featuring MiniFamous Neo Orange+Red Eye Calibrachoa Daisy Falls Purple Osteospermum Lascar Mango Orange Verbena See page 4 for Trixi mixes.



#### 4D<sup>™</sup> Osteospermum Osteospermum hybrid

The next dimension in double osteos! 4D stays open 24/7 like its predecessor 3D, with improved branching for masses of blooms and better series uniformity. You can easily grow 4D right alongside your other osteos for an early-season lineup that's sure to be successful.

Height: 8 to 12 in. (20 to 30 cm) Spread: 12 to 16 in. (30 to 41 cm)



🛛 2 😳 2 🛞 В Harvest Moon



🛛 2 🚯 2 🛞 В Violet Ice 20



(V) 2 (€) 2 (∭) В Berry White



🔍 2 😳 2 🛞 В Dark Violet+White



(V) 2 (€) 2 (∭) B Lemon Ice



**₩2 🕄 2**  (В) В





Purple



(V) 2 €9 2 ∭ В Sunburst





### Zion<sup>™</sup> Osteospermum Osteospermum ecklonis

Inspired by the colors of Zion National Park in Utah, this series features distinctive, novel colors. Large flowers on plants with excellent branching and full, mounded habits have great consumer appeal. Available as callused cuttings.

Height: 16 to 20 in. (41 to 51 cm) Spread: 16 to 24 in. (41 to 61 cm)



🕅 3 🚯 2 🛞 A Morning Sun







(V) 3 (€) 2 (∭) C Copper Amethyst



(V) 3 (€) 1 (∭) B Blue Denim



🛛 3 🚯 3 🛞 В Pure Yellow



Red



Pure Yellow





Purple Sun

#### Purple Sun has been honored with the FleuroStar Award by Fleuroselect.

Part of the Zion series, Purple Sun has a natural medium vigor with superior branching that controls the habit. Plus, it features vibrant colors with several shades of orange that transition into a deep purple ring that surrounds the heart of the flower.



**NEW** Purple Sun



#### FlowerPower<sup>™</sup> Osteospermum

Osteospermum ecklonis

FlowerPower has been upgraded for larger flowers and welltested for cool growing and low-energy production, with no cold treatment required for flower development. This #1 series in Europe wows the North American market with its excellent branching, upright habit and brilliant colors. Available as callused cuttings.

Height: 10 to 14 in. (25 to 36 cm) Spread: 14 to 20 in. (36 to 51 cm)



𝔍 4 (𝔅) 2 (𝔅) CPurple Red



𝔍 3 𝔅 2 𝔅 B𝔅 B𝔅 B



**NEW** White 20



#### FlowerPower™ Spider Osteospermum

Osteospermum ecklonis

These unique and attractive flower shapes fit perfectly with the FlowerPower series. Nice upright habit. Available as callused cuttings.

Height: 10 to 14 in. (25 to 36 cm) Spread: 14 to 20 in. (36 to 51 cm)





𝔍 3 ↔ 2 🛞 B Spider Purple



#### FlowerPower™ Compact Osteospermum

Osteospermum ecklonis

This series features brilliant colors, medium, easy-to-control vigor and excellent branching. Uniform and early-flowering, this osteo has a more mounded habit that's great for high-density production and baskets. Available as callused cuttings.

Height: 8 to 12 in. (20 to 30 cm) Spread: 12 to 18 in. (30 to 46 cm)





Compact White



♥ 2 ♥ 1 ♥ B Compact Yellow 20



Compact Light Pink



Compact Purple



## Petunia

You can count on Selecta One for top-quality petunias in all of the unique patterns, like stars, swirls and flecks of white, plus the halo pattern in varieties like NEW Headliner<sup>™</sup> Dark Saturn. They are guaranteed to create a galactic splash at retail!



Main Stage Pink



Annuals



### Starlet<sup>™</sup> Petunia

Petunia cultivars

As grower-friendly as it gets! Compact and controlled, with well-matched timing, vigor and habit. Early to flower and fast to finish, this one's at home in small pots, baskets and combos.

Height: 8 to 10 in. (20 to 25 cm) Spread: 12 to 20 in. (30 to 51 cm)







𝔅 3 𝔅 2 𝔅 B
 Velvet 20



♥ 2 2 8 B
Red

Salmon Red Vein







V 2 3 2 B Burgundy



𝔍 2 🤄 2 🛞 B Dark Pink



𝔍 3 𝔄 2 𝔅 BLavender Star





𝔍 3 𝔅 1 🛞 B Magenta Star



♥ 2 ♥ 2 ♥ BPink Lemonade



♥1 ↔1 ⊛ B Pinot Red



♥1 ⓑ1 ⑧ B Purple Star





₩ 2 🕑 1 🛞 B White



Yellow



### Headliner<sup>™</sup> Petunia

MEDIUM

M

Petunia cultivars

Headliner is quickly becoming growers' first choice. This mounded petunia boasts early flowering for a fast finish and a dramatic color range. The result:

eye-catching finished baskets and pots

Height: 10 to 16 in. (25 to 41 cm) Spread: 20 to 30 in. (51 to 76 cm)

with large blooms!

Night Sky\*





Lipstick



🕅 2 🚯 2 🛞 В Lipstick



🕅 з 😳 з 🛞 в Dark Violet Picotee



🕅 3 🚯 2 🛞 B Dark Saturn



Pink Sky



🛛 2 😳 2 🛞 В Starry Sky Burgundy



(V) 4 (€) 2 (∭) B Night Sky®

Pink Sky



(V) 3 (€) 2 (∭) B Banana Cherry Swirl



🕅 3 🕑 2 🛞 В Blueberry Swirl



🕅 3 😳 2 🛞 В Raspberry Swirl

Headliner<sup>™</sup> continues on page 84



#### Headliner<sup>™</sup> Petunia Continued



𝔅 3 𝔅 2 𝔅 BPink Vein



White Rose Vein



♥ 3 ♦ 3 ∰ B Raspberry Star



♥ 2 ● 2 ● B Red Star



♥ 4 ⓑ 2 ⑧ A Rose Star



♥ 2 2 8 Blue



♥ 3 € 2 ⑧ B Electric Purple



𝒜 3 𝔅 2 𝔅 B
 Red



𝔍 3 𝔅 3 𝔅 B Sky Blue



(♥ 3 (€) 2 (∭) B White



Yellow

### SweetSunshine<sup>™</sup> Petunia

Petunia cultivars

Durable, fully double blooms stand up to tough weather. Well-branched, mediumvigor plants have a semi-trailing habit that looks great in hanging baskets. Series offers a range of unique colors in this popular flower form.

**Height:** 10 to 16 in. (25 to 41 cm) **Spread:** 20 to 30 in. (51 to 76 cm)





(V) 2 🚯 2 🛞 Β Burgundy





𝔅 3 𝔅 2 𝔅 BLight Pink



Magenta





♥ 4 ♥ 3 ♥ B Purple Picotee



Light Pink



### Main Stage<sup>™</sup> Petunia

Petunia cultivars

Our most vigorous petunia line! The eyecatching colors in the Main Stage series will boost retail sales and attract customers to endcaps of trailing, full hanging baskets. Perfect for balconies.

Height: 12 to 16 in. (30 to 41 cm) Spread: 24 to 36 in. (61 to 91 cm)





𝒜 4 ↔ 2 ∅ ABlueberry



♥ 3 € 2 ⑧ A Hot Pink



♥ 4 ④ 2 ⑧ A Pink



♥ 4 🕑 1 🛞 A Pink Vein



₩ 4 😳 2 🛞 A Violet





♥ 3 ③ 2 ⑧ A Red



𝔅 5 · 𝔅 2 · 𝔅 AViolet Picotee



(V) 4 (€) 3 (∭) A

White





Senecio x hybrida

The low-maintenance Senetti series is a great addition to early Spring assortments, thriving in cool temperatures. This durable pericallis will hold up at retail and offers fast sell-through. Plus, it fills a larger pot size than many other early Spring crops. Heads will turn at retail with masses of vivid blooms above rounded, compact foliage. Senetti offers superior garden performance, with strong stems, excellent vigor and the ability to withstand a range of weather conditions.

Height: 12 to 24 in. (30 to 61 cm) **Spread:** 12 to 18 in. (30 to 46 cm)



(V 3 (€) 1 (8) C Blue Bicolor 20



(V 3 (3) 2 (8) C Deep Blue



Blue Bicolor 20



Magenta



**♥**3 **④**1 **⑧** C Magenta Bicolor



(V) 3 (€) 1 (8) C Pink Bicolor



(V) 3 (€) 1 (8) C Violet Bicolor



#### Gisele<sup>®</sup> Phlox Phlox cultivars

Bred for reliable rooting, heat tolerance and large, attractive flower clusters. Trialed all over North America, Gisele is a top performer across all areas. Great in gardens, continuously producing colorful blooms.

Height: 10 to 12 in. (25 to 30 cm) Spread: 14 to 18 in. (36 to 46 cm)



♥ 3 ⓑ 2 ⑧ A Hot Pink

#### **NEW** Trixi You PINKed

**My Interest** featuring Gisele Hot Pink, Pink and White Phlox See page 4 for Trixi mixes.







𝔅 3 𝔅 2 𝔅 ALight Violet



𝔅 3 (𝔅) 2 (𝔅) A
 Pink



♥ 2 ⊕ 2 ● A White



Hot Pink



## Skyscraper<sup>™</sup> Salvia

Salvia cultivars

This tender perennial extends your shipping and selling season, and is great for late-Spring to Fall sales! It features large blooms that last longer and better branching than seed salvia, as well as a nice medium-vigor, rounded habit. Sturdy stems are ideal for shipping and for hold at retail.

Height: 14 to 28 in. (36 to 71 cm) Spread: 10 to 16 in. (25 to 41 cm) USDA Hardiness Zone: 7b

Orange





♥ 4 ♥ 1 ♥ A Pink



**♥**4 **④**1 **⑧** A

Orange



Dark Purple



Dark Purple, Orange and Pink



### Fairy<sup>™</sup> Scaevola Scaevola aemula

Well-branched, trailing plants have outstanding outdoor performance.

Height: 6 to 10 in. (15 to 25 cm) Spread: 18 to 24 in. (46 to 61 cm)





(V 3 (€) 3 (®) A Blue



V 4 3 A Pink



🕅 4 🕑 3 🋞 A

White

Trixi Fairy featuring Fairy Blue, Pink and White Scaevola See page 4 for Trixi mixes.



#### PortoGrande™ Portulaca

Portulaca oleracea

These vibrant, large blooms thrive in hot and arid conditions. Use these plants with full trailing habits in landscapes, baskets and mixed containers.

Height: 4 to 8 in. (10 to 20 cm) Spread: 14 to 16 in. (36 to 41 cm)





PortoGrande Magenta Portulaca



𝔍 3 𝔅 2 𝔅 A
 PortoGrande Orange
 Portulaca



₩ 3 🕑 2 🛞 A PortoGrande Raspbe

PortoGrande Raspberry Lemonade Portulaca



PortoGrande Scarlet Portulaca



✓ 4 (3) 3 (3) A
 PortoGrande White
 Portulaca



PortoGrande Yellow Portulaca

#### Tsavo™ Sanvitalia

Sanvitalia procumbens

Early-season, bright color is offset by dark foliage. Tidy, mounded habit works beautifully in small pots. Compact Yellow features an intense yellow color.

Height: 8 to 10 in. (20 to 25 cm) Spread: 10 to 12 in. (25 to 30 cm)





Tsavo Compact Yellow Sanvitalia



# Verbena

Selecta One has something for everyone, with four verbena series featuring sensational patterns and season-long performance. One newcomer that is sure to turn heads at retail and in the garden is NEW Lascar™ Vampire, featuring a bold red color and a distinct dark eye that changes to blue in low light conditions. From basket favorites to landscape lovers, we provide the simplest solution: just choose your post size and start growing.





## Annuals

### Pops<sup>™</sup> Verbena

Verbena cultivars

With its compact habit, Pops is tops for pot-tight production and holds well at retail. Pops mounds and spreads in the landscape better than comparable types – resists powdery mildew, too.

Height: 8 to 10 in. (20 to 25 cm) Spread: 12 to 14 in. (30 to 36 cm)



сомраст



😧 2 🚯 2 🛞 Α Dark Red



♥ 2 ● 2 ● A
Pink



𝔍 3 𝔄 2 𝔅 APink+Eye



Pink+Red Eye



② 2 · ③ 1 ⑧ ASalmon+Red Eye



♥ 2 ♥ 2 ♥ A

White





### Lascar<sup>™</sup> Verbena

Verbena cultivars

Excellent color range in a uniform, reliable series. Early-flowering with a mounded habit and medium vigor, Lascar varieties have full centers and make fantastic mixed containers, pots, gallons or mono baskets.

Height: 12 to 14 in. (30 to 36 cm) Spread: 12 to 16 in. (30 to 41 cm)





2 ⊕ 2 ⊕ A
 Lascar Vampire



𝔅 3
 𝔅 2
 𝔅 A
 Lascar Black Velvet



#### Trixi Prime Time

featuring Namid Special Yellow Bidens Lascar Dark Red Verbena Lascar Dark Violet Verbena See page 4 for Trixi mixes.





(V) 3 (V) 2 (W) A Lascar Red Rose



𝔅 3 𝔅 2 𝔅 A
 Lascar Dark Violet



**(**𝔅) 2 (𝔅) ALascar Burgundy



(V) 3 (V) 2 (W) A Lascar Mango Orange









♥ 2 ♥ 3 ♥ B Lascar White

## BeBop<sup>™</sup> Verbena

Verbena cultivars

Bright, exciting flower patterns and colors on semi-upright plants. Great branching and center-fill show beautifully in medium mono pots or baskets. Delivers superior season-long color and performance.

Height: 10 to 12 in. (25 to 30 cm) Spread: 12 to 16 in. (30 to 41 cm)



Medium Pot & Basket



𝔍 2 · 𝔅 2 · 𝔅 ABeBop Lavender



BeBop Pink



### Blues<sup>™</sup> Verbena

Verbena cultivars

With its medium vigor, semi-upright habit and excellent branching, Blues is perfect for mixed containers. Big flowers go straight to the top without overpowering other combo components. Great powdery mildew resistance, too.

Height: 10 to 12 in. (25 to 30 cm) Spread: 12 to 18 in. (30 to 46 cm)







(v) 3 (3) 2 (3) A
White 20



𝔅 3 𝔅 2 𝔅 A
 Magenta+Eye





♥ 3 € 2 ⊛ A Purple+Eye



𝔍 3 𝔄 2 𝛞 A
 Red



𝔍 3 𝔄 2 𝛞 A Rose+Eye



♥ 3 ⊕ 2 ⊛ A Violet+Eye



𝒜 3 𝔄 2 𝕘 ALight Pink+Eye

# Perennials





# Dianthus

Fulfill your carnation fixation this season with Selecta One's dianthus collection. From our hyper-uniform, compact pot carnations to our super durable, upright and spreading hardy perennial series, we have all the varieties you'll need, in the brilliant colors and bicolors you want. Just pick your pot size, and check out SelectaNorthAmerica.com for culture and scheduling information.



SelectaNorthAmerica.com or 800 879-2255



Perennials



EverLast™ (Upright) Dianthus

page 106 Dianthalot™ (Spreading) Dianthus page 107

HARDY DIANTHUS

**Dianthalot** Dark Red+Star **Everlast** Dark Pink



### Pink Kisses<sup>™</sup> Dianthus

Dianthus cultivars

"Grab and go" gift item gets the growing season off to a strong start, with tons of two-tone flowers that need no deadheading and keep looking great. Early-season pot crop is easy to grow and easier to sell.

Height: 12 to 16 in. (30 to 41 cm) Spread: 10 to 14 in. (25 to 36 cm) USDA Hardiness Zone: 5a







# Perennials

## Oscar<sup>®</sup> Dianthus

Dianthus caryophyllus

This hyper-uniform pot carnation series boasts the best-branched habit on the market. Compact, double-bloomed Oscar puts on a strong, long-lasting show in small pots and in the garden.

Height: 8 to 10 in. (20 to 25 cm) Spread: 6 to 10 in. (15 to 25 cm) USDA Hardiness Zone: 6a





(V) 2 (€) 2 (∭) B Cherry+Velvet



(V) 2 (У́) 2 (∭) В Dark Red



Pink



**₩**2 **№**2 **₩**В Pink+Purple



🕅 2 🚯 2 🛞 В Purple Star



🕅 2 🚯 2 🛞 В

Salmon



Salmon+White



Scarlet





### SuperTrouper<sup>™</sup> Dianthus

Dianthus caryophyllus

A strong performer in pots and gardens, SuperTrouper has an upright habit, excellent color range and a wonderful fragrance.

Height: 10 to 14 in. (25 to 36 cm) Spread: 10 to 12 in. (25 to 30 cm) USDA Hardiness Zone: 6a





𝔍 3 𝔅 2 𝔅 B
 Butterfly Dark Red

Orange

Purple





𝔅 3𝔅 2𝔅 BLavender+White



𝔍 3 𝔄 2 𝔅 BLilac On Purple



♥ 4 € 2 ⑧ B Magenta+White



♥ 3 ♦ 3 ♥ B Orange



𝒜 3 𝔄 2 𝔅 BPink+White



♥ 3 ⓑ 2 ⑧ B Purple



♥ 3 ♀ 2 ⑧ B Red+White



𝔍 3 𝔅 3 𝔅 BScarlet



𝔄 4 (♀) 2 (∅)Silver Pink



𝒜 3 𝔅 2 𝛞 BVelvet Red



Velvet+White



White



## EverLast<sup>™</sup> (Upright) Dianthus

Dianthus interspecific

EverLast offers an attractive upright habit and the most extensive color range in perennial dianthus. It blooms in early Spring and provides more days of brilliant, intoxicating color than any other perennial dianthus. A favorite of perennial gardeners, EverLast is tough as nails, with excellent performance in the roughest weather.

Height: 8 to 12 in. (20 to 30 cm) Spread: 10 to 14 in. (25 to 36 cm) USDA Hardiness Zone: 5a





🤍 3 🚯 3 🛞 Β Burgundy Blush



🕑 3 🚯 1 🛞 B Dark Pink



Orchid



Lavender+Eye







(₩) 3 (⊕) 2 (∰) B Orchid



𝔍 3 𝔄 2 𝔅 BRaspberry Cream



𝔍 3 𝔅 2 𝛞 B Red+Pink



White+Eye

# selecta Dianthalot<sup>™</sup> (Spreading) Dianthus

# Dianthus cultivars

Dianthalot is a super-tough spreading series that blooms in Spring. Its spreading habit blooms continuously all Summer long and overwinters. No vernalization is required. Dianthalot is an excellent fast crop perennial for Spring planting and is great for large pots.

Height: 8 to 12 in. (20 to 30 cm) Spread: 14 to 20 in. (36 to 51 cm) USDA Hardiness Zone: 5a





₩2 32 ()A Dark Red+Star



₩2 32 ()A Pink+Star



Pink+Star and Dark Red+Star





# Lido™ Delosperma

Delosperma cultivars

Colorful addition to your succulent program in a droughttolerant flowering plant! This cost-effective, impressive flowering perennial has lower watering needs, and produces carpets of bright color for garden beds, landscapes and rock gardens that will grab attention from home gardeners at retail, increasing sell-through.

Height: 4 to 6 in. (10 to 15 cm) Spread: 16 to 24 in. (41 to 61 cm) USDA Hardiness Zone: 5b







♥ 2 ● 2 ● A
Orange+Eye 20



Magenta



Pink



♥ 2 🚯 2 ⑧ A White



White



# Belleza® Gaura

Gaura lindheimeri

Excellent branching with short flower stems. Belleza has an upright habit, with the exception of mounding Compact Light Pink. Great companion plant.

Height: 12 to 18 in. (30 to 46 cm) Spread: 16 to 20 in. (41 to 51 cm) USDA Hardiness Zone: 6a to 9b





Compact Light Pink





♥ 3 ⓑ 2 ⑧ A White



♥ 4 ③ 2 ⑧ A Pink





# LaVela™ Lavender

Lavandula stoechas

Sturdy plants with excellent branching flower earlier than most *L. stoechas* for early-season sales. Strong, vivid colors make a beautiful presentation.

Height: 13 to 15 in. (33 to 38 cm) Spread: 10 to 12 in. (25 to 30 cm) USDA Hardiness Zone: 7a



𝔍 2 ↔ 2 ↔ BLaVela Compact Dark Pink



𝔍 2 𝔅 2 𝔅 BLaVela Compact Dark Violet



LaVela Dark Violet

# Sweet Dreams Lavender

Lavandula angustifolia

Sweet Dreams Lavender offers strong growing with low to no vernalization required. These strong, well-branched plants provide deeper blue flowers, superior fragrance and better Summer performance compared to other English Lavender.

Height: 12 to 20 in. (30 to 51 cm) Spread: 6 to 14 in. (15 to 36 cm) USDA Hardiness Zone: 5a





(V) 3 (€) 1 (∭) B

Sweet Dreams Blue



𝔅 3𝔅 2𝔅 BLaVela Dark Violet



Sweet Dreams Lavender







# Herbs

Choose from Selecta One's quality vegetative herb collection, from our reliable supply chain. These herbs add savory flavors to recipes, and they work great in borders, too.







Lemon Verbena Lippia citriodora



Lemon Balm Melissa officinalis



Moroccan Mentha spicata



Common Mentha x piperita



Chocolate Mint Mentha x piperita



Greek Columnar Ocimum basilicum



Italian Origanum vulgare



Compactum Origanum vulgare



Hot & Spicy Origanum vulgare



Marjoram Origanum vulgare



Tuscan Blue Rosmarinus officinalis



Perigord Rosmarinus officinalis

Herbs continues on page 114



SelectaNorthAmerica.com or 800 879-2255



# Herbs Continued



Prostratus Rosmarinus officinalis



**Common** *Rosmarinus officinalis* 



Purpurascens Salvia officinalis



Tricolor Salvia officinalis



Berggarten Salvia officinalis




Aurea Salvia officinalis



Grower's Friend Salvia officinalis



Compactus Thymus x citriodorus



Doone Valley Thymus x citriodorus



Silver Queen Thymus x citriodorus



Spanish Thymus x citriodorus



Faustinoi Thymus vulgaris





Kitchen Herb Garden



# Product Information

# **Product Forms**

Selecta One offers you a range of different product forms including unrooted cuttings and TrixiLiners. Groundbreaking products like our overwhelmingly successful Trixi program make Selecta One's product offering the most innovative in the industry. We develop programs with you in mind, and together we are Creating the Future™.





### **Unrooted cuttings**

All Selecta One varieties are available as URC.

- Variety minimum/multiples of 100
- Order minimum is 2,000
- Available exclusively
- through Ball Seed

• Also available in AutoStix Strip

# AutoStix strip cuttings

Same high-quality unrooted cuttings from Selecta One in a biodegradable strip for automated transplanting.

- Variety and order minimums are the same as URC
- Order minimum is 2,000
- Available exclusively through Ball Seed



### Callused cuttings

Available in Osteospermum, the cuttings can be direct stuck to the finish container, so propagation is cut by 7 to 9 days.

- Variety minimum/multiples of 100
- Order minimum is 2,000
- Available exclusively through Ball Seed



# **Rooted cuttings**

Selecta One varieties are available as rooted cuttings from Selecta One licensed Root & Sell Stations. To find contact information for our Root & Sell Stations in the U.S. and Canada, turn to the back cover.

• Available from your preferred broker



# Every Selecta One variety is rigorously tested before entering

Selecta One Clean & Field-Tested Varieties

our program. Every program variety is subject to the same testing annually. Our Selecta One Clean Stock program follows strict, internationally recognized protocols, and is based on 58 years of experience. Clean Stock starts in the Selecta One clean stock facility in Stuttgart, Germany. The Selecta One production centers are located in Kenya, Uganda and Canada. Our field-tested products are intensively rated for performance and provide benefits for growers as well as for consumers.



# Trixi®

Upgraded to customize the treatment of components, Trixi gives you a stronger start for a better finish of 100% complete and balanced color combos. For more information, see page 4 or go to SelectaNorthAmerica.com.

• Available from your preferred broker



# **Discontinued Selecta One Varieties for 2020**

	VARIETY	RECOMM
	Aureovariegata <i>Thymus x citriodorus</i>	Doone Val
	Bacopa Big Falls Blue	Bacopa Big
	Bidens Namid Compact Yellow	Bidens Nai
	Calceolaria Calynopsis Dark Red	Calceolaria
	Calibrachoa MiniFamous Neo Apricot Strike	Calibracho Lava+Red
	Calibrachoa MiniFamous Neo Coral+Red Eye	Calibracho Light Pink-
	Calibrachoa MiniFamous Neo Light Pink+Eye	Calibracho Light Pink-
	Calibrachoa MiniFamous Neo Pink Strike	Calibracho Light Pink-
	Calibrachoa MiniFamous Neo Purple	Calibracho Purple 20
	Calibrachoa MiniFamous Neo Royal Blue	Calibracho Dark Blue
	Calibrachoa MiniFamous Neo Violet + Eye	Calibracho
	Calibrachoa MiniFamous Standard Orange	Calibracho Deep Orar
	Calibrachoa MiniFamous Standard Pure Yellow	Calibracho Dark Yellov
	Calibrachoa MiniFamous Standard Vampire	Calibracho
	Calibrachoa MiniFamous Standard Double Apricot	Calibracho Double Ora
	Calibrachoa MiniFamous Standard Double Magenta	Calibracho Double Re
	Calibrachoa MiniFamous Standard Double Pink Vein	Calibracho Double Pir
	Calibrachoa MiniFamous Uno Apricot Star	Calibracho Orange+Re
	Calibrachoa MiniFamous Uno Pink	Calibracho
	Calibrachoa MiniFamous Uno Double Chiffon	Calibracho White+Pin
	Calibrachoa MiniFamous Uno Double Red	Calibracho Red 20
	Calibrachoa MiniFamous Uno Double Rose Chai	Calibracho PinkTastic
	Calibrachoa MiniFamous Uno Orange	Calibracho Orange
	Dahlia Dahlietta Leanne	Dahlia Dah
	Dahlia Dahlietta Marissa	Dahlia Dali
	Dahlia Dahlietta Patty	Dahlia Dah
	Dahlia Dahlietta Terry	Dahlia Dah
	Dahlia Dalaya Red+White	Dahlia Dala
	Delosperma Lido Orange+Eye	Delosperm
	Euphorbia Loreen Compact White	Euphorbia
	Geranium Zonal Moonlight Violet	Geranium 2
	Geranium Zonal Sunrise Bright Red	Geranium
	Geranium Zonal Sunrise Pink+Big Eye	Geranium Eye 20
	Geranium Zonal Sunrise Pink+Red Eye	Geranium Eye 20
	Ginger Mint <i>Mentha x gracilis</i>	Chocolate
	Impatiens New Guinea ColorPower Bright Orange+Eye	Impatiens Orange
	Impatiens New Guinea ColorPower Fire	Impatiens Dark Red
	Impatiens New Guinea ColorPower Salmon+Eye	Impatiens Salmon Pir

IENDED REPLACEMENT lley Thymus x citriodorus ig Falls Dark Blue amid Compact Yellow 20 ia Calynopsis Red oa MiniFamous Neo I Eye ba MiniFamous Neo +Eye 20 oa MiniFamous Neo (+Eye 20 oa MiniFamous Neo +Eye 20 oa MiniFamous Neo oa MiniFamous Neo a MiniFamous Neo Violet Ice a MiniFamous Neo nge oa MiniFamous Neo w oa MiniFamous Neo Vampire oa MiniFamous Neo rangeTastic oa MiniFamous Uno ed 20 oa MiniFamous Neo ink oa MiniFamous Neo Red Eye oa MiniFamous Uno Pink 20 oa MiniFamous Uno Double nk Whirl oa MiniFamous Uno Double oa MiniFamous Uno Double oa MiniFamous Neo Deep nlietta Patty 20 ietta Louise nlietta Patty 20 hlietta Rachel aya Dark Red+White na Lido Orange+Eye 20 Loreen White Zonal Moonlight Dark Fuchsia Zonal Sunrise Red Zonal Sunrise Pink+Big Zonal Sunrise Pink+Big Mint Mentha x piperita New Guinea ColorPower New Guinea ColorPower Impatiens New Guinea ColorPower Salmon Pink

VARIETY	RECOMMENDED REPLACEMENT
Impatiens New Guinea ImPower Salmon+Eye	Impatiens New Guinea ImPower Salmon
Osteospermum 4D Silver	Osteospermum 4D Violet Ice 20
Osteospermum 4D Violet Ice	Osteospermum 4D Violet Ice 20
Osteospermum FlowerPower Compact Yellow	Osteospermum FlowerPower Compact Yellow 20
Osteospermum FlowerPower Pink	Osteospermum FlowerPower Compact Light Pink
Osteospermum FlowerPower Pink Eye	Osteospermum FlowerPower Compact Light Pink
Osteospermum FlowerPower White	Osteospermum FlowerPower White 2
Osteospermum Zion Apricot Pink	Osteospermum Zion Purple Sun
Osteospermum Zion Magic Orange	Osteospermum Zion Purple Sun
Osteospermum Zion Shadow Yellow	Osteospermum Zion Morning Sun
Petunia Headliner Pink Star	Petunia Headliner Lipstick
Petunia Headliner Violet Dark Eye	Petunia Starlet Lavender Star
Petunia Main Stage Light Blue	Petunia Main Stage Violet
Petunia Starlet Carmine Star	Petunia Starlet Magenta Star
Petunia Starlet Velvet	Petunia Starlet Velvet 20
Repens Boule Rosmarinus officinalis	Common Rosmarinus officinalis
Spanish Rosmarinus officinalis	Perigord Rosmarinus officinalis
Trixi Ayers Rock	Trixi La Bomba 20
Trixi Batting Eyes	Trixi Batting Eyes 20
Trixi Berry Daring	Trixi Berry Daring 20
Trixi Bolero	Trixi Bolero 20
Trixi Crazy for Crayons	Trixi Crazy for Crayons 20
Trixi Double Date	Trixi Double Date 20
Trixi Electric Avenue	Trixi Nightfall
Trixi Express Yourself	Trixi Nightfall
Trixi Flamingo Feather	Trixi Flamingo Feather 20
Trixi Geisha Girl	Trixi Geisha Girl 20
Trixi Gold & Bold	Trixi Gold & Bold 20
Trixi Jam Session 19	Trixi La Bomba 20
Trixi La Bomba	Trixi La Bomba 20
Trixi Liberty Bell	Trixi Liberty Bell 20
Trixi Night Watch	Trixi Night Watch 20
Trixi Old Glory 19	Trixi Old Glory 20
Trixi Pretty Princess	Blueberry Parfait
Trixi Purple with a Purpose 19	Trixi Purple with a Purpose 20
Trixi Soul	Trixi Wild Berry 20
	Trixi Spring Valley 20
Irixi Spring Valley	
Trixi Spring Valley Trixi Strawberry Shortcake	Irivi Strawberry Shortcake 20
Trixi Strawberry Shortcake	Trixi Strawberry Shortcake 20 Trixi Sunset 20
Trixi Strawberry Shortcake Trixi Sunset 19	Trixi Sunset 20
Trixi Strawberry Shortcake Trixi Sunset 19 Trixi Sweet Candy	Trixi Sunset 20 Trixi Sweet Candy 20
Trixi Strawberry Shortcake Trixi Sunset 19 Trixi Sweet Candy Trixi Swing Time	Trixi Sunset 20 Trixi Sweet Candy 20 Trixi Heat of the Moment
Trixi Strawberry Shortcake Trixi Sunset 19 Trixi Sweet Candy Trixi Swing Time Trixi Twinkle Star	Trixi Sunset 20 Trixi Sweet Candy 20 Trixi Heat of the Moment Trixi Twinkle Star 20
Trixi Strawberry Shortcake Trixi Sunset 19 Trixi Sweet Candy Trixi Swing Time Trixi Twinkle Star Trixi Wild Berry	Trixi Sunset 20 Trixi Sweet Candy 20 Trixi Heat of the Moment Trixi Twinkle Star 20 Trixi Wild Berry 20
Trixi Strawberry Shortcake Trixi Sunset 19 Trixi Sweet Candy Trixi Swing Time Trixi Twinkle Star	Trixi Sunset 20 Trixi Sweet Candy 20 Trixi Heat of the Moment Trixi Twinkle Star 20

# **Renamed Selecta One Varieties for 2020**

VARIETY	RECOMMENDED REPLACEMENT
Bracteantha Mohave White 19	Bracteantha Mohave White
Calibrachoa MiniFamous Neo Double Blue	Calibrachoa MiniFamous Neo Double Dark Blue
Calibrachoa MiniFamous Neo Rose	Calibrachoa MiniFamous Neo Purple 20
Calibrachoa MiniFamous Standard Deep Yellow	Calibrachoa MiniFamous Neo Double Deep Yellow
Calibrachoa MiniFamous Uno Blue	Calibrachoa MiniFamous Neo Dark Blue
Diascia Picadilly Dark Salmon 19	Diascia Picadilly Dark Salmon
Geranium Zonal Sunrise Hot Pink 19	Geranium Zonal Sunrise Hot Pink
Lobelia Magadi Basket Dark Purple 19	Lobelia Magadi Basket Dark Purple
Petunia Headliner Raspberry Swirl 19	Petunia Headliner Raspberry Swirl
Petunia Starlet Lavender Star 19	Petunia Starlet Lavender Star
Trixi Blueberry Parfait 19	Trixi Blueberry Parfait
Trixi Cajun Flare 19	Trixi Cajun Flare
Trixi Cherry Kiss 19	Trixi Cherry Kiss
Trixi Nightfall 19	Trixi Nightfall
Trixi Starlight Starbright 19	Trixi Starlight Starbright
Trixi Sunset 19	Trixi Sunset 20
Trixi Treasure Chest 19	Trixi Treasure Chest
Verbena Pops Pink 19	Verbena Pops Pink

SelectaNorthAmerica.com or 800 879-2255



# Selecta Varieties Covered by Flowering Only Terms & Conditions

### COMMERCIAL NAME Arctotis Opera™ Fire

Opera™ Orange Opera™ Rose

### Argyranthemum

LaRita™ Hot Pink LaRita™ Pink Lemonade LaRita™ Red LaRita™ Red LaRita™ Rose LaRita™ Salmon Pink LaRita™ Toffee LaRita™ White LaRita™ Yellow Alessia

#### Bacopa/Sutera

Big Falls™ Dark Blue Big Falls™ Dark Pink Big Falls™ Pearl Big Falls™ White

#### Begonia

Marshmallow Mistral™ Dark Red Mistral™ Double Orange Mistral™ Orange Mistral™ Pink Mistral<sup>™</sup> Yellow

### Bidens

Namid™ Compact Yellow 20 Namid™ Early Yellow Namid™ Special Yellow

#### Bracteantha

Bracteantha Mohave™ Apricot Mohave™ Basket Yello Mohave™ Dark Red Mohave™ Dark Rose Mohave™ Dark Rose Mohave™ Purple Red Mohave™ White Mohave™ Yellow Yellow

#### Calceolaria

Calynopsis™ Orange Calynopsis™ Orange Red Eye Calynopsis™ Red Calynopsis™ Yellow Calynopsis™ Yellow With Red

### Calibrachoa

MiniFamous<sup>®</sup> Neo Blue MiniFamous<sup>®</sup> Neo Dark Blue MiniFamous<sup>®</sup> Neo Deep Orange MiniFamous® Neo Deep Yellow MiniFamous® Neo Lava+Red Eye MiniFamous® Neo Light Blue MiniFamous® Neo Light Pink MiniFamous® Neo Light MiniFamous" Neo Light Pink+Eye 20 MiniFamous" Neo Orange+Red Eye MiniFamous" Neo Pink MiniFamous" Neo Purple 20 MiniFamous" Neo Salmon Pink+Eye MiniFamous® Neo Vampire MiniFamous® Neo Violet Ice MiniFamous® Neo White MiniFamous® Neo White+Yellow Eye MiniFamous® Neo Yellow MiniFamous® Neo Double Amethyst MiniFamous® Neo Double Dark Blue MiniFamous® Neo Double Deep Yellow MiniFamous® Neo Double l emon MiniFamous® Neo Double OrangeTastic MiniFamous® Neo Double Pink MiniFamous® Neo Double Purple MiniFamous® Neo Double Silver Blue MiniFamous® Uno Dark Blue MiniFamous® Uno Pink 20 MiniFamous® Uno Pink 20 MiniFamous® Uno Pink Star MiniFamous® Uno Pink Strike MiniFamous® Uno Raspberry Star MiniFamous® Uno Red MiniFamous® Uno Violet Star MiniFamous® Uno White MiniFamous® Uno Yellow MiniFamous® Uno Yellow+Red Vein MiniFamous® Uno Double Close Up MiniFamous® Uno Double Dark Blue

### VARIETY NAME

KLEAT12611 KI EAT12609 KLEAT12610

KLEAF17084 PinkTastic MiniFamous® Uno Double KLEAF10067 PlumTastic MiniFamous® Uno Double KLEAF15097 KLEAF09060 KLEAF13075 Red 20 MiniFamous® Uno Double KLEAF16107 KI FAF09042 W/hite MiniFamous® Uno Double White+Pink Whirl KI EAE18112 KLEAF1611.3

Convolvulus KLESG12346 Early Blue Prime White KI ESG16007 KLESG15004 KLESG13255

COMMERCIAL NAME

Calibrachoa (cont.) MiniFamous® Uno Double

MiniFamous® Uno Double Light Pink

MiniFamous® Uno Double

Lemon

# Dahlia

Dahiia City Lights™ Golden Yellow City Lights™ Lavender Pink City Lights™ Purple City Lights™ Red Dahiietta® Anna Improved KLEBG15003 KI FBG14477 KLEBG15006 KLEBG13461 Dahlietta® Blanca KLEBG16500 Dahlietta® Cobv KLEBG16495 Dahlietta® Emily Dahlietta® Julia Dahlietta® Lily KLEBF19001 KLEBF11764 Dahlietta® Louise Dahlietta® Patty Improved KLEBF15323 Dablietta® Paula Dahlietta® Paula Dahlietta® Rachel Dahlietta® Tessy Dahlietta® Vicky KLEBA04075 KLEBB16011 Dalava™ Dark Red+White KLEBB16008

KI EBB14002 KLEBB16014 KLEBB18020 KLEBB08392 Dalava™ Red KI ECH10010 KLECH13021 KI ECHIOOII Dalaya™ Yellow Venti™ Golden Yellow KLECH10015 Venti™ Lemon KI ECH10008

KLECA12236 KI ECA17399

KLECA18501 KI ECA15327

KI ECA18408

KLECA16320

KLECA18445

KLECA18503

KLECA16334

KLECA16017

KLECA18504

KLECA12235

KI ECA16314

KLECA13259

KLECA09208

KI ECA15269

KLECA11225

KLECA15290

KI ECA19067

KI ECA16356

KI ECA14276

KLECA16364

KI ECA19487

KLECA18483 KLECA16006

KLECA17029

KLECA16376

KI ECA17038

KLECA16371

KLECA17002 KLECA17003

KI ECA16341

KI ECA15332

KI ECA19508

Delosperma Lido™ Golden Yellow Delosperma Lido™ Orange+Eye 20

Delosperma Lido™ White

# KLECA13251 KLECA13252 KI ECA14263

Dianthalot™ Dark Red+Star Dianthalot™ Pink+Star Diantnalot<sup>™</sup> Pink+Star EverLast<sup>™</sup> Burgundy Blush EverLast<sup>™</sup> Dark Pink EverLast<sup>™</sup> Lavender+Eye EverLast<sup>™</sup> Light Pink+Eye EverLast<sup>™</sup> Light-Fixe Everl ast™ Orchid EverLast™ Raspberry Cream EverLast™ Red+Pink EverLast™ White+Eye Oscar® Cherry+Velvet Oscar® Dark Red Oscar® Dark Red Oscar® Pink Oscar® Pink+Purple Oscar® Purple Star Oscar® Salmon Oscar® Salmon+White Oscar® Scarlet Pink Kisses™ SuperTrouper™ Butterfly Dark Red SuperTrouper™ Lavender+White SuperTrouper™ Lilac on Purple SuperTrouper™ Magenta+White Magenta+White SuperTrouper<sup>III</sup> Orange SuperTrouper<sup>III</sup> Purple SuperTrouper<sup>III</sup> Red+White SuperTrouper<sup>III</sup> Sariet SuperTrouper<sup>III</sup> Silver Pink SuperTrouper<sup>III</sup> Silvet Red SuperTrouper<sup>IIII</sup> Velvet Red SuperTrouper<sup>IIII</sup> Velvet+White SuperTrouper<sup>IIII</sup> Velvet+White Diascia Piccadilly™ Appleblossom Piccadilly™ Dark Orange Piccadilly™ Dark Red

### VARIETY NAME

Diascia (cont.) Piccadilly™ Dark Salmon KI ECA09204 Piccadilly™ Denim Blue Piccadilly™ Pink Piccadilly™ Pink Piccadilly™ White KLECA14264 KLECA18085

KI ECA18510

KLECA18514

KI ECA13242

KLECA18511

KI ECS04208

KLECS14837

KLEDH18122

KI FDH18127

KLEDH18119 KLEDH18010

Baldahanni

Baldablanci

Dapasulo (EU: Louise)

Baldacob

Daparos Baldajul Baldalily

Baldahatti

Danasuna

Dapao

Dapared Baldavic

Papagava

KI EDH10032

KLEDHII03I KLEDH16094 KLEDH14046 DAOTTEOGTREDIVE

KLEDH11031

KLEDH18110

KI EDH14083

Baldenrek DAATTEN KLEDH13033

KI EDH17008

DANIOGTYVE

DATRETTEN

KI EMH18005

KLEMH19002

KLEMH15041

KLEMH15023

KLEMH15021

KLEDG14178

KI FDG14177

KLEDG11143 KLEDG11143 KLEDG10117 KLEDG10117 KLEDG10118

KI EDG10119

KLEDP14205

KLEDP11114

KLEDP13122

KLEDP07092

KLEDP07094

KI EDP06080

KLEDP09102 KLEDP09100 KLEDP09103

KLEDP13155

KLEDP07093

KLEDP08086

KLEDP07088 KLEDP08098

KLEDI04015

KLEDB13528

KLEDB1178

DATOOGTYVE

DAFIREOGFYRRE

DANIOGTREDIVE Baldenink DASYVOGTYVE

DANITTEN

Euphorbia ™ White

COMMERCIAL NAME

Fuchsia Bellinto™ Compact Red+Violet Bellinto™ Compact Red+White Bellinto™ Red+Blue Bellinto™ Red+White

Belleza® White

Gaura Belleza® Compact Light Pink Belleza® Dark Pink Belleza® Pink

# Geranium/Pelargonium

Glacier White Marcada™ Dark Red Marcada™ Magenta Marcada™ Pink Marcada™ Pink+Purple Eye Moonlight™ Brilliant Red Moonlight™ Coral Moonlight™ Cranberry Blush Moonlight™ Granberry Blush Moonlight™ Dark Fuchsia Moonlight™ Dark Red Moonlight™ Lavender Moonlight™ Light Pink+Eye Moonlight™ Light Salmon Moonlight™ Light Salmon Moonlight™ Pink Moonlight™ Pink+Eye Moonlight™ Raspberry Blush Moonlight™ Red Moonlight<sup>™</sup> Ked Moonlight<sup>™</sup> Scarlet Red Moonlight<sup>™</sup> White Royal<sup>™</sup> Amethyst Royal<sup>™</sup> Brilliant Red Royal<sup>™</sup> Candy Cane<sup>®</sup> Royal<sup>™</sup> Candy Cane<sup>®</sup> Royal™ Dark Red Royal™ Lavender Royal™ Light Pink Royal™ Pink Royal™ Purple Red Roval™ Salmon Royal™ Scarlet Red Royal™ Sweet Candy Royal™ White Sunrise™ White Sunrise™ Bright Lilac Sunrise™ Bright Scarlet Sunrise™ Brilliant Red Sunrise<sup>™</sup> Dark Red Sunrise<sup>™</sup> Fuchsia Sunrise<sup>™</sup> Hot Pink Sunrise<sup>™</sup> Hot Rose+Eye Sunrise™ Lavender+Red Eye Sunrise™ Light Pink Sunrise™ Light Salmon Sunrise™ Light Salmon Sunrise™ Orange Sunrise™ Pink+Big Eye 20 Sunrise™ Raspberry Eye Sunrise™ Red Sunrise™ Salmon Sunrise™ Salmon+Red Eye Sunrise™ Violet Sunrise™ White Sunrise™ White+Eye Super Moon Red Helichrvsum

KLEDGI019 KLEDG13158 KLEDG15176 KLEDG14174 Silver Threads KLEDP07089 KLEDP11108 KI EDP10105 Marino™ Blue Marino™ White KLEDPI0105 KLEDP10111 KLEDP15180 KLEDP15179

Impatiens, Compact Interspecific

Bounce™ Bright Coral Bounce™ Cherry Bounce™ Pink Flame Bounce™ Violet Bounce™ White KLEDG12163 KLEDP10112

Big Bounce™ Lilac Big Bounce™ Lilac Big Bounce™ Pink Big Bounce™ Red Big Bounce™ White

Impatiens, New Guinea ColorPower<sup>™</sup> Cerise Frost ColorPower<sup>™</sup> Coral Flame ColorPower<sup>™</sup> Dark Pink ColorPower<sup>™</sup> Dark Pink Flame ColorPower<sup>™</sup> Dark Red ColorPower<sup>™</sup> Lavender Flame ColorPower™ Lavender Hame ColorPower™ Light Pink+Eye ColorPower™ Magenta Frost ColorPower™ Orange Flame

### VARIETY NAME

KI EDB18008 KLEDB13527 KLEEC15272

KLEFU14838 KLEFU14840 KI FFU14842 KI EEU14843 KLEGL06261

KLEAU04263 KI EGI 13599 KLEGL14844

KLEP04112

Sweet Dreams Blue Sweet Dreams Lavender KLEIP13342 KLEIP13348 KLEIP13347 KLEIP19162 Lavende KLEPZ17154 KLEPZ15395 KLEPZ0823 KLEPZ15397 KLEPZ17155 KLEPZ11229 LaVela™ Dark Violet KLEPZ13334 KI EP717400 KI EP710234 KLEP01007 KLEP03012 KLEP03107 KLEPZ15357 KI EP712316 KLEPP112310 KLEPP11274 KLEPP16382 KLEPP1028 KLEPP12267 KI FP04114 KLEPP07196 KLEP02060 KLEPP08209 KLEPP16381 Mandevilla KLEPP11273 KLEPP08207 KLEPP16390 KLEPP17459 Kleirro KLEPZ05141 1/1 ED07105 KLEP03105 KLEPZ17509 klecona KLEPZ18546 KLEPZ15403 KLEPZ13337 KLEPZ13337 klegoes KLEPZ17434 KLEPZ05129

KLEPZ19551 KLEPZ07197 KI FP718547 Klejana KLEPZ16424 KLEPZ11276 KLEPZ10271 KLEPZ17487 KI FP717484

HYBHS18021 HYBHS18023 HYBHS18538

KLEHA13711 KLEHA14006

Balboucor Balboucher Balboufink Balbouvimp

Balbouite

Balbigaven Balbigavame Balbigilac Balbigink Balbiged Balbigite

KI EI04077 KLENI05082 KLEI04073 KLEN111124 KI ENI15142 KI EI02058 KLENI13133 KLENI12130

#### VARIETY NAME

Impatiens, New Guinea (cont.) KLEN|17155 KI ENI13134 KLENI05080 KLENI17152 KLENI02057 **KLENI07088** KLENI05079 ColorPower™ Violet ColorPower™ White ColorPower™ White Red Flame ImPower™ Dark Red ImPower™ Dark Red ImPower™ Lavender ImPower™ Orange Medina KLENI17151 KLENI15142 KLENI10119 KI ENI17154 KI ENI14140 KLENI05080 KLENI17152 KLENI07088 **KLENI10128** KI ENI10117 ImPower™ White Pink Eye ImPower™ White Red Flame KI ENIITT KLENI1715

LaVender LaVela™ Compact Dark Pink LaVela™ Compact Dark Violet LaVela™ Compact White

#### Lobelia

COMMERCIAL NAME

ColorPower™ Orchid Elame

ColorPower™ Purple Blue ColorPower™ Red Flame

ColorPower™ Red Flame ColorPower™ Rose ColorPower™ Salmon Pink ColorPower™ Violet

ImPower™ Purple Blue ImPower™ Red Flame

ImPower™ Red Flar ImPower™ Salmon ImPower™ Violet ImPower™ White

Lavandula

ColorPower™ Orchic

Magadi™ Basket Dark Blue Magadi™ Basket Dark Purple Magadi™ Basket White Magadi™ Basket White Magadi™ Compact Blue Magadi™ Compact Blue+Eye Magadi™ Compact Dark Blue Magadi™ Compact Purple Magadi™ Compact Purple Magadi™ Compact White Magadi™ Blue Magadi™ Dark Blue Magadi™ Electric Blue Magadi™ Electric Purple Magadi™ White

Lobularia FeatherLight White

Dundee Pink Dundee Red Magnetica Dark Red Magnetica Pink

### Nierembergia Lara™ Dark Blue Lara™ White

Osteospermum 4D™ Berry White 4D™ Dark Violet+White 4D™ Harvest Moon 4D™ Lemon Ice 4D™ Pink 4D™ Purple 4D™ Sunburst 4D™ Violet Ice 20 Daisy Falls™ Pink Daisy Falls™ Purple Daisy Falls™ White Amethyst FlowerPower™ Compact Light Pink erPower™ Compact Purple FlowerPower™ Compact . FlowerPower™ Compact Yellow 20 FlowerPower™ Purple Red FlowerPower™ White 20 FlowerPower™ Spider Pink FlowerPower™ Spider Purple FlowerPower™ Spider White Zion™ Blue Denim Zion™ Copper Amethyst Zion™ Magic Yellow Zion™ Morning Sun

Zion™ Pure Yellov Zion™ Purple Sur Zion™ Red

Balbigery Pericallis/Cineraria Senetti\* Blue Bicolor 20 Senetti\* Deep Blue Senetti® Magenta Senetti® Magenta Bicolor Senetti® Pink Bicolor

KLENI05081

KLELV15115 KLELV17124 KLELV13110 KLELE12095 KLELE17018 KLELE11769 KLELE12094 KLELE12097 KLELE13407

KLELV17119

KLELV17122

KLELV1207

KLELE14001 KI EI E13476 KLELE106116 KLELE10724 KLELE10670 **KLELE14588** KLELE0862

### KLELB19130

KLEMS16028 KLEMS14012 KLEMS17025 KLEMS17026

#### KI ENCO7344 KLENC06134

KLEOE15257 KLEOE14225 KLEOE18043 KLEOE14228 KLEOE14226 **KLEOE17359** KLEOE17320 KI EOE18048 KLEOE16287 KI E003103 KLEOE17333 KLEOE14205 KLEOE18318 KLEOE12201 KLEOE18301 KLEOE05520 KLEOE16297 KLEOE08146 KLEOE03140 KLEOE12190 KLEOE09175

KLEOE17336 KLEOE19395 KI FOF14243 KLEOE19396 KLEOE16278 Sunsenebubakai

Sunsenedibu Sunsenere Sunsenereba Sunseneniha Sunsenebaiba

KI EPH16333

KLEC01037 KLEPH16332 KLEPH18130

KI EPH14250

klefaler

#### Senetti\* Violet Bicolor Petunia Headliner™ Banana Cherry

Headliner™ Banana Cherry Swirl Headliner™ Blue Headliner™ Blueberry Swirl Headliner™ Dark Saturn Headliner™ Dark Violet Picotee Headliner™ Electric Purple Headliner™ Lipstick

Silver Ribbon Silver Stitch

Heliotrope

Impatiens, Interspecific

Big Bounce™ Cherry Big Bounce™ Lavender Big Bounce™ Lavender Flame

Impatiens, New Guinea

Dalaya™ Dark Red+White Dalaya™ Pink+Lemon Dalaya™ Pink+Rose Eye Dalaya™ Pink+White Dalaya™ Pink+Yellow Eye Dalaya™ Purple+White Dalaya™ Red+Yellow Eye Dalaya™ Vampire Dalaya™ White Dalaya™ Yellow+Red Eye Venti™ Light Rose Venti™ Passion Fruit Venti™ Pink+White Eye

Venti™ Red+White Venti™ Royal Purple Venti™ Tequila Sunrise Venti™ White

# Delosperma

Delosperma Lido™ Magenta Delosperma Lido™ Pink

# Dianthus

selecta®

# Important Plant Protection & Licensing Information

### COMMERCIAL NAME

Petunia (cont.) Petunia (cont.) Headliner™ Night Sky Headliner™ Pink Sky Headliner<sup>™</sup> Pink Sky Headliner<sup>™</sup> Pink Vein Headliner<sup>™</sup> Raspberry Star Headliner<sup>™</sup> Raspberry Swirl Headliner<sup>™</sup> Red Headliner<sup>™</sup> Red Star Headliner™ Red Star Headliner™ Rose Star Headliner™ Sky Blue Headliner™ Starry Sky Burgundy Headliner™ White Headliner<sup>™</sup> White Rose Vein Headliner<sup>™</sup> White Rose Vein Headliner<sup>™</sup> Yellow Main Stage<sup>™</sup> Blueberry Main Stage<sup>™</sup> Hot Pink Main Stage<sup>™</sup> Pink Main Stage<sup>™</sup> Pink Main Stage<sup>™</sup> Pink Vein Main Stage<sup>™</sup> Purple Main Stage<sup>™</sup> Ked Main Stage<sup>™</sup> Violet Main Stage<sup>™</sup> Violet Picotee Main Stage<sup>™</sup> White Main Stage™ White Starlet™ Blue Starlet™ Burgundy Starlet™ Dark Pink Starlet™ Lavender Star Starlet™ Magenta Starlet<sup>™</sup> Magenta Star Starlet<sup>™</sup> Pink Lemonade Starlet<sup>™</sup> Pink Lemonade Starlet<sup>™</sup> Pinot Red Starlet<sup>™</sup> Punple Star Starlet<sup>™</sup> Red Starlet<sup>™</sup> Salmon Red Vein Starlet™ Velvet 20 Starlet™ White Starlet™ Yellow SweetSunshine™ Burgundy SweetSunshine™ Honeydew SweetSunshine™ Light Pink SweetSunshine™ Light Pink SweetSunshine™ Magenta SweetSunshine™ Provence SweetSunshine™ Purple Picotee

Phlox

Gisele™ Hot Pink Gisele™ Light Pink Gisele™ Light Violet Gisele<sup>™</sup> Pink Gisele™ White

### Portulaca

Portulaca PortoGrande™ Magenta PortoGrande™ Orange PortoGrande™ Raspberry Lemonade PortoGrande™ Scarlet PortoGrande™ White PortoGrande™ Yellow

#### Salvia

kyscraper™ Dark Purple Skyscraper™ Orange Skyscraper™ Pink

Sanvitalia Tsavo™ Compact Yellow

# Scaevola

Fairy™ Blue Fairy™ Pink Fairy™ White

### Verbena

BeBop™ Lavender BeBop™ Pink BeBop<sup>™</sup> Pink Blues<sup>™</sup> Lavender+Eye Blues<sup>™</sup> Light Pink+Eye Blues<sup>™</sup> Magenta+Eye Blues<sup>™</sup> Neon Blues<sup>™</sup> Purple+Eye Blues<sup>™</sup> Red Blues™ Red Blues™ Rose+Eye Blues™ Violet+Eye Blues™ White 20 Lascar™ Black Velvet Lascar™ Burgundy Lascar™ Burgunay Lascar™ Dark Red Lascar™ Dark Violet Lascar™ Hot Rose Lascar™ Mango Orange Lascar™ Pink Lascar™ Red Rose Lascar™ Red Ros Lascar™ Salmon Lascar™ Vampire Lascar™ White Pops™ Dark Red Pops™ Pink Pops™ Pink+Eve Pops™ Pink+Eye Pops™ Pink+Red Eye Pops™ Salmon+Red Eye Pops™ White

#### VARIETY NAME **Plant Protection** KLEPH15313

KLEPH17342 KLEPH14244 KLEPH14267

KLEPH18198 KLEPH14248

KLEPH14232

KLEPH14245

KLEPH18389

KLEPH14247

KLEPH14247 KLEPH11217 KLEPH15261 KLEPH14273

KLEPH11204 KLEPH11202

KLEPHII202 KLEPHI6274 KLEC03033 KLEPH12216 KLEPH17300 KLEPH09189

KLEPH12226

Balspunlu Balspunburg

KLEPH11199 KLEPZ17292

KLEPH15254

KLEPH17365 KLEPH14251 KLEPH18034

Balspunurst

KLEPH19412

KI EPH14253

KLEPH19035 Balspunwhi KLEPH13238

KLEPH09191 KLEPH17296

KI EPH14241 KLEPH13234 KLEPH13235

KI EPH14252

KA7114826

KAZI15789 KAZI14828

KAZI14750

KA7114830

KLEP012820 KLEP014824

KI EPO17022

KI EP014822

KLEP016012 KLEP014825

HYBSV16016

HYBSV18020 HYBSV16017

KI ESP14002

KLESC13594

KLESC13595 KI ESC13596

KLEVP13452

KLEVP13461

KLEVP12431 KLEVP12430 KLEVP12428 KLEVP12428 KLEVP13450

KLEVP12427 KLEVP14490

KLEVP12429 KLEVP12429 KLEVP12449 KLEVP19028 KLEVP15618

KLEVP08383

KLEVP08383 KLEVP12446 KLEVP15483 KLEVP03321 KLEVP15474 KLEVP12447

KI EVP11419

KLEVP11419 KLEVP11423 KLEVP19068 KLEVP12434 KLEVP15470 KLEVP15470

KLEVP18010 KLEVP12435 KLEVP15622 KLEVP15616

KLEVP15611

KI EPH16321

Selecta One varieties are covered by the Flowering Only Terms and Conditions of Sale Agreement. Many are also protected by U.S. Patents and/or Plant Breeders' Rights in Canada and elsewhere.

# Flowering Only Terms & **Conditions**

Plants shall be sold only as "Finished Plants", defined as plants grown in a 3-in. (7.5-cm) size pot/container or larger. Propagation and/or taking tip cuttings as well as the unlicensed sale and transfer of rooted or unrooted cuttings to any other company or individual, is strictly prohibited. By accepting an order and/or opening a box of Selecta One plants, you signify agreement with these Flowering Only Terms & Conditions of Sale. Flowering Only Terms & Conditions information is also available through Royalty Administration International (RAI). RAI has been appointed as our agent in the U.S. for the protection of Selecta One varieties. RAI reserves the right to inspect premises and plantings at any reasonable time to ensure compliance with the terms and conditions stated herein.

# **Propagation License** Agreement

Only Selecta One Geranium, New Guinea Impatiens, Osteospermum, Sutera and Poinsettia varieties are available for licensed propagation and only for the purpose of producing and selling "Finished" plants (defined above). Propagation is strictly prohibited without a license. To obtain a Propagation license, please contact RAI U.S. at (800) 472-4724. This royalty bearing license must be signed and returned to RAI in order to receive cuttings and maintain stock plants. Canada Growers, please contact Ball Licensing Adminstration at (630) 588-3111 or (630) 588-3311.



**ROYALTY Administration International** 10501 Ben C. Pratt / Six Mile Cypress Parkway, Suite 103 Fort Myers, FL 33966 Phone: (800) 472-4724 / (239) 278-9917 Fax: (239) 278-4833 E-mail: info@rai-na.com

# Selecta One Image, Tag and **Trademark Policy**

All images featuring Selecta One products are to be used for promotional materials, including but not limited to point-of-purchase items, tags, advertising, catalogs, fliers, websites, etc. They may not be used without permission from Selecta One or Ball.

All images loaned by Selecta One are copyrighted and are the property of Selecta Klemm GmbH & Co. KG and its subsidiaries. They are loaned to customers for promotional use only. Images may not be sublicensed or resold. Any unauthorized use is strictly prohibited.

All loaned images must be used in connection with the proper trademarks. The correct commercial name and variety name must be listed on all images used in connection with any reproduction.

All tags used for Selecta One products must be supplied or approved by Selecta One or Ball. Tags must include the full commercial name of the product, proper trademark

(<sup>™</sup> or <sup>®</sup>) as applicable, variety name, patent information and the term "Propagation is Prohibited" or "Propagation Prohibited" as applicable and Selecta One-approved images. All custom tag layouts and orders must be approved prior to production/reproduction.



# Terms & Conditions of Sale

Selecta Terms & Conditions of Sale are country/region specific. Visit SelectaNorthAmerica.com for current Terms & Conditions. The following Terms & Conditions of Sale apply to unrooted cuttings or rooted liners sold by Ball Seed within the United States and Canada. If you purchase rooted liners from a broker other than Ball Seed, contact your broker to obtain its current terms & conditions.

# Acceptance of Terms

These terms and conditions shall govern orders for plants (merchandise) placed with Seller. All negotiations with sales representatives or other agents of Seller are merged herein. No modification of these terms and conditions shall be effective unless in writing signed by Seller. Placement of the order shall constitute Purchaser's acceptance of these terms and conditions. All orders are subject to acceptance by Seller at our offices in West Chicago, Illinois.

# Limitation of Warranty

Seller warrants, to the extent required by law, that merchandise conforms to the description appearing in Seller's catalog and on container labels, within recognized tolerances. SELLER MAKES NO OTHER OR FURTHER WARRANTY, EXPRESS OR IMPLIED, ALL OTHER OR FURTHER WARRANTIES, INCLUDING ANY WARRANTIES OF MERCHANTABILITY, TITLE, NON-INFRINGEMENT AND FITNESS FOR A PARTICULAR PURPOSE, ARE EXCLUDED. Certain merchandise may be separately warranted by the manufacturer. Seller does not adopt or ratify any manufacturer warranties, express or implied, and Seller shall have no liability thereunder. Seller does not adopt or ratify any manufacturer warranties, express or implied, made by Purchaser upon resale of the merchandise, and Seller shall have no liability thereunder.

# Limitation of Remedy

PURCHASER'S SOLE AND EXCLUSIVE REMEDY SHALL BE REFUND OF THE PURCHASE PRICE. SELLER'S LIABILITY, WHETHER FOR BREACH OF CONTRACT, BREACH OF WARRANTY, NEGLIGENCE, PRODUCTS LIABILITY OR ANY OTHER THEORY OF LIABILITY, IS LIMITED TO THE AMOUNT OF THE PURCHASE PRICE. UNDER NO CIRCUMSTANCES SHALL SELLER BE LIABLE FOR DAMAGES IN EXCESS OF THE PURCHASE PRICE, OR FOR ANY SPECIAL, INCIDENTAL, INDIRECT OR CONSEQUENTIAL DAMAGES.

### **Excluded Use**

Merchandise is not intended for immediate or eventual sale to commercial growers, truck farmers, market gardeners or others who sell fruit or vegetables to the end user.

### Mandatory Arbitration

ANY CLAIM WHICH PURCHASER MAY HAVE AGAINST SELLER ARISING OUT OF OR RELATING TO THE SALE OF THE MERCHANDISE SHALL BE SETTLED BY **BINDING ARBITRATION IN** ACCORDANCE WITH THE COMMERCIAL ARBITRATION RULES OF THE AMERICAN ARBITRATION ASSOCIATION, SAID ARBITRATION TO BE VENUED IN COOK OR DUPAGE COUNTIES, ILLINOIS. The laws of several states require arbitration. conciliation or mediation of disputes involving allegedly defective plants before legal action may be taken. Purchaser should contact the State Department Of Agriculture for information. Such laws typically require that a complaint be filed with the State Department Of Agriculture in time to permit inspection of the crops or plants. If such a complaint is filed, a copy must be sent to Seller by registered or certified mail.

# Governing Law, Jurisdiction & Venue

The laws of the State of Illinois, including but not limited to the Uniform Commercial Code as adopted therein, shall govern all matters arising out of or relating to Seller's sale of merchandise. ANY DISPUTE NOT SUBJECT TO ARBITRATION AND ANY ACTION TO ENFORCE AN ARBITRATION AWARD ARISING OUT OF OR RELATING TO THE SALE OF MERCHANDISE HEREUNDER SHALL BE MAINTAINED IN THE STATE OR FEDERAL COURTS LOCATED IN DUPAGE OR COOK COUNTIES, ILLINOIS, AND PURCHASER SUBMITS TO THE JURISDICTION OF AND VENUE IN SAID COURTS.

### Indemnity

By accepting merchandise, Purchaser agrees to defend Seller, to hold it harmless and indemnify it from and against any claim or loss asserted by any or all transferees of such merchandise or users of the products of such merchandise who are not notified by Purchaser in writing of Limitation of Warranty, Limitation of Remedy, Mandatory Arbitration, Governing Law Jurisdiction and Venue, and Notice Regarding Seed-Borne Diseases in language substantially equivalent to that contained in these Terms & Conditions of Sale.

### Minimum Orders

The minimum quantity for each order is 500 unrooted cuttings. Total orders less than 2,000 unrooted cuttings will be subject to a minimum charge of \$30.

### Prices

All prices are subject to change without notice. The price in effect at time of shipment will prevail. Prices do not include installation; Seller takes no responsibility, and shall have no liability for installation.

# Payment

Payment is due in invoiced currency and in accordance with the terms specified on invoice. In the event of default in the payment of any amount when due, and in addition to all other rights and remedies available to Seller, SELLER SHALL BE ENTITLED TO COLLECT A LATE CHARGE OF 2% PER MONTH (24% PER YEAR) OR THE MAXIMUM RATE ALLOWED BY LAW, WHICHEVER IS LESS, ON ALL AMOUNTS PAST DUE FROM THE DATE DUE UNTIL THE DATE PAID A FEE OF \$25.00 WILL BE CHARGED FOR ANY RETURNED CHECK. DECLINED EFT TRANSACTION OR DECLINED BANKCARD TRANSACTION.

# Freight & Handling Charges, Inspection, Damaged Goods

The freight and handling charge on Purchaser's invoice covers shipment of the merchandise to Purchaser's destination, and replacement or credit for damaged merchandise if the steps listed here are followed. PURCHASER WILL NOT REFUSE OR RETURN GOODS, OR THE RIGHT TO FILE A CLAIM IS LOST AND PURCHASER WILL STILL BE LIABLE FOR THE MATERIAL AND THE FREIGHT. When Purchaser receives shipment: 1) Count all cartons, 2) Inspect all cartons for external damage. 3) Check for open or resealed cartons, 4) Note any damages, shortages, open or resealed cartons on the delivery receipt; the carrier's representative must also sign the receipt. 5) Open all boxes immediately and inspect for damage due to weather related issues such as scorched. frozen or broken plants; material shortages; etc. NOTIFY SELLER IMMEDIATELY IF A SHIPMENT IS DAMAGED. Call the Ball Traffic Department at 800 879-2255 to report the damage and receive details on what is needed to file a claim. Damaged unrooted cuttings

will be replaced by Selecta One. Damaged rooted cuttings will be replaced by Ball Seed.

### **Cancellation Policy**

Cancellations for unrooted cuttings must be received at least 30 days prior to scheduled ship date. Cancellations for liners or seedraised plugs must be received prior to stick or sow date.

### Notice & Return

No returns will be accepted. Seller shall have no liability for any defect unless notice is given promptly, not to exceed five (5) days after receipt of delivery of merchandise. Notice of defect should be addressed to Ball at 800 879-2255.

# Delays, Shortages & Substitutions

Seller shall not be responsible for delays in delivery or for losses resulting from such delays. Seller reserves the right to make partial shipment. In the event of shortages, Seller may substitute such other, similar merchandise as is available.

# **Plant Protection**

Varieties described herein may be covered by the Flowering-Only License Agreement, United States Plant Patents, Utility Patents, and/ or Plant Breeders Rights. These varieties may not be reproduced without authorization. The breeder or authorized representative has the right to inspect customers' nurseries during normal business hours to assess compliance with the restrictions on use of protected varieties.

# Trademarks

Trademarks are the property of Ball Horticultural Company or Selecta Klemm GmbH & Co. KG, unless otherwise indicated.

### Sales Limitations

THE COMPANY'S PRODUCTS MAY NOT BE SOLD, DIVERTED, TRANSFERRED OR RE-EXPORTED, DIRECTLY OR INDIRECTLY, TO ANY INDIVIDUAL, ENTITY OR DESTINATION THAT IS SUBJECT TO UNITED STATES OR UNITED NATIONS SANCTIONS PROGRAMS OR EMBARGOS (INCLUDING BUT NOT LIMITED TO OFAC SANCTIONS PROGRAMS AND THOSE LISTED ON OFAC'S "SPECIALLY DESIGNATED NATIONALS" LIST) WITHOUT AN APPROPRIATE **FXPORT LICENSE.** 

ALL SHIPMENTS MUST BE SHIPPED IN COMPLIANCE WITH THE FOREIGN CORRUPT PRACTICES ACT AND THE UK BRIBERY ACT.



# Annuals Rooting Guide See page 126 for Finishing Guide

		g oulde s	ee page 126 for 1	Finishing Guide		Annuals Rooting Guide See page 126 for Finishing Guide										
	Сгор	Series/Variety	Recommended Cell Size (in millimeters)	Rooting Hormone (IBA + NAA mix)	Average Days with Mist	Early PGR Treatment Recommended (after 7 - 10 days) <sup>1</sup>	Average Propagation Weeks	Pinch in Propagation	Comments							
	<b>Arctotis</b> Arctotis sp.	Opera™	25/35 mm	yes	9 to 12	no	4 to 5	no	None.							
	<b>Argyranthemum</b> Argyranthemum frutescens	Alessia	20 mm	yes	14	yes	5	optional								
	<b>Argyranthemum</b> Argyranthemum frutescens	LaRita™	20 mm	yes	14	optional	4	no								
	<b>Bacopa</b> Sutera grandiflora	Big Falls™	25 mm	no	7 to 9	yes	3 to 4	recommended	Stick two cuttings per cell; avoid overwatering of young plants; apply preventive fungicide treatment after sticking.							
	<b>Begonia</b> Begonia cultivars	Marshmallow	25/35 mm	optional	O to 3, reduce mist as soon as possible	yes	4 to 5	recommended; pinch to node #3 but before developing node #5	Avoid overmisting/watering of young plants. To avoid dormancy, tuberous Begonia requires a minimum day length of 14 hrs. and a minimum temperature of 55°F/13°C.							
	<b>Begonia</b> Begonia boliviensis	Mistral <sup>®</sup>	25/35 mm	optional	0 to 3, reduce mist as soon as possible	yes	4 to 5	recommended; pinch to node #3 but before developing node #5	Avoid overmisting/watering of young plants. To avoid dormancy, tuberous Begonia requires a minimum day length of 14 hrs. and a minimum temperature of 55°F/13°C.							
	<b>Bidens</b> Bidens ferulifolia	Namid™	25 mm	no	7 to 9	yes	3 to 4	optional	Avoid stretch.							
	<b>Bracteantha</b> Bracteantha bracteata	Mohave™	25/35 mm	recommended	9 to 12	no	4 to 5	no	Reduce mist as soon as possible; apply preventive fungicide treatment after sticking.							
	<b>Calceolaria</b> Calceolaria hybrida	Calynopsis™	35/45 mm	recommended	9 to 12	no	5 to 6	no	Cool and humid conditions provide best environment for rooting. Avoid standing water on leaves, over- misting, heavily saturated media and overly warm conditions.							
RU	<b>Calibrachoa</b> Calibrachoa cultivars	Neo	25 mm	optional	9 to 12	yes	4 to 5	optional	Don't stick too deep; avoid overwatering of young plants and water stress.							
	<b>Calibrachoa</b> Calibrachoa hybrida	Uno	20 mm	no	9 to 12	optional	4 to 5	optional								
	<b>Convolvulus</b> Convolvulus sabatius	Early Blue, Prime White	25 mm	optional	9 to 12	yes	4 to 5	optional	Stick right after arrival. Apply preventive fungicide treatment after sticking, and reduce mist as soon as possible.							
	<b>Cuphea hyssopifolia</b> Cuphea hyssopifolia	Pink, Purple, White	20 mm	optional	14	no	5	optional								

For more cultural details and Tech Sheets, please visit our website SelectaNorthAmerica.com.

All recommendations are made to the best of our knowledge. We cannot accept any responsibility for the correctness of this information in unique situations. Please pay attention to product labels and test chemicals or new treatments first before applying large scale.

PGR applications during rooting: Sprays only. Cover the plants and avoid run-off as much as possible. For vigorous products, first application should be done about 7-10 days after sticking, second when needed. Please test before use.



# **Annuals Rooting Guide**

	5							
Сгор	Series/Variety	Recommended Cell Size (in millimeters)	Rooting Hormone (IBA + NAA mix)	Average Days with Mist	Early PGR Treatment Recommended (after 7 - 10 days) <sup>1</sup>	Average Propagation Weeks	Pinch in Propagation	Comments
<b>Dahlia</b> Dahlia hybrida	City Lights™	25 mm	optional	14	yes, B-Nine 1,500 PPM (S)	5	yes	
<b>Dahlia</b> Dahlia pinnata	Dahlietta*	25 mm	yes	9 to 12	no	3 to 4	no	Hormone will improve rooting. Night-break lighting (10 p.m2 a.m.) will reduce likelihood of tuber formation.
<b>Dahlia</b> Dahlia hybrida	Dalaya™	25 mm	yes	9 to 12	optional	5 to 6	yes	Rooting hormone will even out rooting. Night interruption or extended day will help prevent tuber formation in short day seasons.
<b>Dahlia</b> Dahlia pinnata	Venti™	30	optional	9 to 12	Apply B-Nine 1,500 PPM (S)	4	optional	Begin feed regime as soon as roots are present to keep plant herbaceous. When propagating in short day season, give long days during liner growing.
<b>Diascia</b> Diascia cultivars	Piccadilly™	25 mm	no	7 to 9	yes	3 to 4	recommended	Stick two cuttings per cell.
<b>Euphorbia</b> Euphorbia hypericifolia	Loreen™	25/35 mm	optional	7 to 10	Apply B-Nine/ Cycocel tank mix (S) 7 to 10 days after stick	3 to 4	recommended	Ethylene sensitive, so stick as soon as possible. Flower buds are common in propagation. Reduce mist as soon as possible.
<b>Fuchsia</b> Fuchsia cultivars	Bellinto™	25 mm	no	7 to 10	no	4	yes	Avoid stretch and overwatering of young plants.
<b>Geranium</b> (Interspecific) Pelargonium cultivars	Marcada™	30/40 mm	yes	14	yes	5	no	In hot climates, use Cycocel (S) at 500 PPM.
<b>Geranium (Ivy)</b> Pelargonium peltatum	Glacier White	30/40 mm	yes	14	optional	5	optional	Use Cycocel (S) at a rate of 500 to 750 PPM if needed.
<b>Geranium (Ivy)</b> Pelargonium peltatum	Royal™	25/35 mm single or double strip	yes	14	yes	4 to 5	no	Stick right after arrival, keep cuttings hydrated for the first three days, and reduce mist afterwards as soon as possible. Apply preventive fungicide treatment after sticking. Avoid stretch.
<b>Geranium (Zonal)</b> Pelargonium x hortorum	Moonlight™, Sunrise™	25/35 mm single or double strip	optional	7 to 9	no	4	no	Stick right after arrival, keep cuttings hydrated for the first three days, and reduce mist afterwards as soon as possible. Apply preventive fungicide treatment after sticking.
<b>Geranium (Zonal)</b> Pelargonium x hortorum	Super Moon Red	30 mm	yes	7 to 9	yes	5	no	Cycocel 750 PPM spray.
<b>Glechoma</b> Glechoma hederacea	Variegata	20 mm	no	6	no	4	yes	Vining plant; pinching will help with branching and with avoiding cross-tangling of cells.

For more cultural details and Tech Sheets, please visit our website SelectaNorthAmerica.com. All recommendations are made to the best of our knowledge. We cannot accept any responsibility for the correctness of this information in unique situations. Please pay attention to product labels and test chemicals or new treatments first before applying large scale <sup>1</sup>PGR applications during rooting: Sprays only. Cover the plants and avoid run-off as much as possible. For vigorous products, first application should be done about 7-10 days after sticking, second when needed. Please test before use.



# **Annuals Rooting Guide**

	Сгор	Series/Variety	Recommended Cell Size (in millimeters)	Rooting Hormone (IBA + NAA mix)	Average Days with Mist	Early PGR Treatment Recommended (after 7 - 10 days) <sup>1</sup>	Average Propagation Weeks	Pinch in Propagation	Comments
	<b>Helichrysum</b> Helichrysum italicum	Silver Ribbon	25 mm	optional	15	25 mm	5	no	
	<b>Helichrysum</b> Helichrysum italicum	Silver Stitch, Silver Threads	25 mm	optional	15	optional	5	no	
	Heliotrope Heliotropium arborescens	Marino™	25 mm	optional	7 to 9	no	4	no	Stick right after arrival. Don't put URC in the cooler; apply preventive fungicide treatment after sticking, and reduce mist as soon as possible.
	Impatiens (Interspecific) Impatiens hawkeri	Big Bounce™, Bounce™	25 mm	no	6 to 9	yes	4 to 5	no	Reduce mist starting day 5; don't overwater.
	<b>Impatiens (New Guinea)</b> Impatiens hawkeri	ColorPower™	25 mm	no	7 to 9	no	3 to 4	no	Stick right after arrival. Apply preventive fungicide treatment after sticking, and reduce mist as soon as possible.
	<b>Impatiens (New Guinea)</b> Impatiens hawkeri	ImPower™	30 mm	no	7 to 9	no	4	no	
	<b>Lobelia</b> Lobelia cultivars	Magadi™ Basket	20 mm	no	14	optional	4	yes	
	<b>Lobelia</b> Lobelia cultivars	Magadi™, Magadi™ Compact	25 mm	no	7 to 9	yes	4	recommended	Keep cuttings hydrated. Avoid overwatering of young plants.
	<b>Lobularia</b> Lobularia maritima	Featherlight	20/30 mm	no	10	optional	4	no	
	<b>Lysimachia</b> Lysimachia nummularia	Goldilocks	20 mm	no	7 to 9	no	5	optional	
	<b>Mandevilla</b> Mandevilla sanderi	Dundee	30/45 mm	yes	14	optional	6 to 8	no	
×	Mandevilla Mandevilla sanderi	Magnetica	30/40 mm	optional	14	optional	6 to 8	no	
	<b>Nierembergia</b> Nierembergia caerulea	Lara™	25 mm	optional	7 to 9	yes	3 to 4	recommended	Stick two cuttings per cell.
	<b>Osteospermum</b> Osteospermum hybrid	4 <b>D</b> ™	25/35 mm	recommended	12 to 16	yes	4 to 5	no	Keep cuttings hydrated.

For more cultural details and Tech Sheets, please visit our website SelectaNorthAmerica.com. All recommendations are made to the best of our knowledge. We cannot accept any responsibility for the correctness of this information in unique situations. Please pay attention to product labels and test chemicals or new treatments first before applying large scale. PGR applications during rooting: Sprays only. Cover the plants and avoid run-off as much as possible. For vigorous products, first application should be done about 7-10 days after sticking, second when needed. Please test before use.



# **Annuals Rooting Guide**

Сгор	Series/Variety	Recommended Cell Size (in millimeters)	Rooting Hormone (IBA + NAA mix)	Average Days with Mist	Early PGR Treatment Recommended (after 7 - 10 days) <sup>1</sup>	Average Propagation Weeks	Pinch in Propagation	Comments
<b>Osteospermum</b> Osteospermum ecklonis	Daisy Falls™	30 mm	yes	12 to 16	yes	4	optional	
<b>Osteospermum</b> Osteospermum ecklonis	FlowerPower™, FlowerPower™ Compact, FlowerPower™ Spider, Zion™	25/35 mm	recommended	12 to 16	yes	4 to 5	no	Keep cuttings hydrated.
<b>Pericallis/</b> <b>Cineraria</b> Senecio x hybrida	Senetti*	25 mm	yes	21	optional	4	yes	Keep humidity high to ensure cuttings are kept moist. After 14 days of misting, cut misting time in half. Shade may be required to protect leaves. Use fertilizer once roots develop.
<b>Petunia</b> Petunia cultivars	Headliner™, Starlet™, SweetSunshine™	25 mm	no	7 to 9	yes	4	no	Avoid stretch; apply preventive fungicide spray after sticking.
<b>Petunia</b> Petunia cultivars	Main Stage™	30 mm	no	7 to 9	yes	4	optional	
<b>Phlox</b> Phlox cultivars	Gisele*	25 mm	no	12	no	4 to 5	no	Avoid overmisting, and misting after rooting.
<b>Portulaca</b> Portulaca oleracea	PortoGrande™	25 mm	no	7 to 9	no	3 to 4	optional	Avoid overwatering of young plants.
<b>Salvia</b> Salvia cultivars	Skyscraper™	25 mm	optional	14	yes	4	Yes	Use B-Nine 2,500 PPM spray
<b>Sanvitalia</b> Sanvitalia procumbens	Tsavo™	25 mm	no	7 to 9	yes	4	optional	Keep cuttings hydrated; avoid overwatering of young plants.
<b>Scaevola</b> Scaevola aemula	Fairy™	25 mm	recommended	9 to 12	yes	5 to 6	optional	Keep cuttings hydrated.
Trixi*	<b>Trixi recipes</b> Please ask for our detailed Tech Sheet	N/A	N/A	N/A	N/A	N/A	TrixiLiners ship pinched	TrixiLiner is pinched, treated with PGR, and well-toned for best results.
<b>Verbena</b> Verbena cultivars	BeBop™, Blues™, Lascar™, Pops™	25 mm	optional	7 to 9	yes	3 to 4	optional	Avoid stretch; reduce and stop misting as soon as possible.

For more cultural details and Tech Sheets, please visit our website SelectaNorthAmerica.com. All recommendations are made to the best of our knowledge. We cannot accept any responsibility for the correctness of this information in unique situations. Please pay attention to product labels and test chemicals or new treatments first before applying large scale <sup>1</sup>PGR applications during rooting: Sprays only. Cover the plants and avoid run-off as much as possible. For vigorous products, first application should be done about 7-10 days after sticking, second when needed. Please test before use.



# **Perennials Rooting Guide**

	Сгор	Series/Variety	Recommended Cell Size (in millimeters)	Rooting Hormone (IBA + NAA mix)	Average Days with Mist	Early PGR Treatment Recommended (after 7 - 10 days) <sup>1</sup>	Average Propagation Weeks	Pinch in Propagation	Comments
	<b>Delosperma</b> Delosperma cultivars	Lido™	20/30 mm	no	14	no	5	no	Very low mist or tent.
	<b>Dianthus</b> Dianthus cultivars	Dianthalot™, Pink Kisses™	25/35 mm	recommended	14 to 21	no	5 to 6	recommended	Keep hydrated. Sensitive root system; avoid overwatering of young plants.
S.	<b>Dianthus</b> Dianthus interspecific	EverLast™	25/35 mm	recommended	14 to 21	no	5 to 6	recommended	Keep hydrated. Sensitive root system; avoid overwatering of young plants.
	<b>Dianthus</b> Dianthus caryophyllus	Oscar*, SuperTrouper™	25/35 mm	recommended	14 to 21	no	5 to 6	recommended	Keep hydrated. Sensitive root system; avoid overwatering of young plants.
	<b>Gaura</b> Gaura lindheimeri	Belleza*	25 mm	optional	7 to 9	yes	4	optional	Avoid stretch.
	<b>Lavandula</b> Lavandula angustifolia	Sweet Dreams Blue, Sweet Dreams Lavender	20/30 mm	optional	12	no	6	yes	Reduce mist after day 5 to avoid rot and to drive root development.
	<b>Lavender</b> Lavandula stoechas	LaVela™	25 mm	no	14	no	6 to 7	yes	Use well-drained media. Avoid saturated media. Reduce mist early.



# **Annuals Finishing Guide**

			ROOTING & F	INISHING		FINISHING GUIDELINI	ES	
	Сгор	Series/Variety	Media pH <sup>2</sup>	Fertilizer Needs <sup>3</sup>	Watering⁴	Temperature Needs Day / Night <sup>s</sup>	Pinch after Transplant (unpinched liners)	Light Levels in Foot Candles
	<b>Arctotis</b> Arctotis sp.	Opera™	5.8-6.2	200-250 PPM N	grow on the dry side	65-75°F/50-60°F 18-24°F/10-16°C	no	5,000 to 6,000
	<b>Argyranthemum</b> Argyranthemum frutescens	Alessia	5.8-6.2	moderate	moderate	60-80°F/40-55°F 16-27°C/4-13°C	optional	4,000 to 7,000
	<b>Argyranthemum</b> Argyranthemum frutescens	LaRita™	5.8-6.2	moderate	moderate	60-80°F/45-60°F 16-27°C/7-16°C	optional	4,000 to 7,000
	<b>Bacopa</b> Sutera grandiflora	Big Falls™	5.4-5.8	200-250 PPM N/ EC 1.8-2.0	grow on the dry side	65-75°F/50-60°F 18-24°C/10-16°C	yes	4,000 to 5,000
	<b>Begonia</b> Begonia cultivars	Marshmallow	5.8-6.2	200-250 PPM N/ EC 1.8-2.0 - Keep N up	grow on the dry side	68-78°F/62-65°F 20-26°C/17-18°C	yes; pinch to node #3 but before developing node #5	5,000 to 6,000
	<b>Begonia</b> Begonia boliviensis	Mistral*	5.8-6.2	200-250 PPM N/ EC 1.8-2.0 - Keep N up	grow on the dry side	68-78°F/62-65°F 20-26°C/17-18°C	yes; pinch to node #3 but before developing node #5	5,000 to 6,000
	<b>Bidens</b> Bidens ferulifolia	Namid™	5.8-6.2	200-250 PPM N/ EC 1.8-2.0	grow on the dry side	65-75°F/50-60°F 18-24°C/10-16°C	yes	5,000 to 6,000
	<b>Bracteantha</b> Bracteantha bracteata	Mohave™	5.8-6.2	200-250 PPM N/ EC 1.8-2.0	keep constantly moist	65-75°F/50-60°F 18-24°C/10-16°C	for larger pots only	5,000 to 6,000
	<b>Calceolaria</b> Calceolaria hybrida	Calynopsis™	5.8	200-250 PPM N	grow on the dry side	55-76°F/40-52°F 13-24°C/4-11°C	no	4,000 to 6,000
RU	<b>Calibrachoa</b> Calibrachoa cultivars	Neo	5.4-5.8	200-250 PPM N/ EC 2.0-2.4	keep evenly moist	70-75°F/55-60°F 21-24°C/13-16°C	recommended	5,000 to 6,000
	<b>Calibrachoa</b> Calibrachoa hybrida	Uno	5.5-6.2	200-250 PPM N/ EC 2.0-2.4	keep evenly moist	65-80°F/55-65°F 18-27°C/13-18°C	optional	4,000 to 7,000
	<b>Convolvulus</b> Convolvulus sabatius	Early Blue, Prime White	5.8-6.2	225-300 PPM N	keep evenly moist	70-75°F/55-60°F 21-24°C/13-16°C	recommended	5,000 to 6,000
	<b>Cuphea</b> hyssopifolia Cuphea hyssopifolia	Pink, Purple, White	5.5-6.4	modest 150-200 PPM N constant feed	moderate	68-90°F/60-80°F 20-32°C/16-27°C	optional	5,000 to 7,000

<sup>2</sup> Media pH: Best results are achieved if media with the correct pH is used starting with propagation.

<sup>3</sup> Fertilizer needs: Start with low concentrations after roots show and increase with plant development to the recommended levels.



			CROP TIME FROM R	OOTED CUTTING/PL	ANTS PER POT (PPD)
Plant Growth Regulators (PGR) (S) = spray / (D) = drench	Pests and Fungal Diseases	Comments	4- to 5-inch (10- to 13-cm) Pots, Quarts	6-inch (15-cm) Pots, Gallons	10- to 12-inch (25- to 30-cm) Tubs or Baskets
none	Aphids	Avoid low light and humidity conditions.	6 to 8 weeks, 1 ppp	8 to 10 weeks, 1 ppp	9 to 12 weeks, 3 ppp
B-Nine 2,500 PPM (S)	Mites, Thrips				
B-Nine 1,500 PPM (S)					
B-Nine 750-1,500 PPM (S), Sumagic 5-10 PPM (S)/ Sumagic 0.25 PPM (D)	Thrips, Aphids, Botrytis, Pythium	Cool temperatures and high light levels will improve plant quality. Pinch as needed for improved plant habit. Watch for Fe deficiency.	5 to 7 weeks, 1 ppp	7 to 9 weeks, 2 ppp	8 to 10 weeks, 4 to 5 ppp
B-Nine 2,500 PPM (S), 250- 500 PPM Cycocel (S)	Aphids, Botrytis, Pythium	Start late Spring when day length increases and temperatures rise. Let media dry out between watering. Avoid stretch. To avoid dormancy, tuberous Begonias require a minimum day length of 14 hrs. and a minimum temperature of 55°F/13°C.	7 to 8 weeks, 1 ppp	9 to 10 weeks, 1 ppp	9 to 12 weeks, 4 ppp
B-Nine 2,500 PPM (S), 250- 500 PPM Cycocel (S)	Aphids, Botrytis, Pythium	Start late Spring when day length increases and temperatures rise. Let media dry out between watering. Avoid stretch. To avoid dormancy, tuberous Begonias require a minimum day length of 14 hrs. and a minimum temperature of 55°F/13°C.	7 to 8 weeks, 1 ppp	9 to 10 weeks, 1 ppp	9 to 12 weeks, 4 ppp
B-Nine 2,500 PPM (S), Sumagic 3-5 PPM (S)/ Sumagic 0.25 PPM (D)	Thrips, Aphids, Spider Mites, Botrytis, Pythium	Pinch as needed for improved plant habit. Let media dry out between watering.	5 to 7 weeks, 1 ppp	6 to 8 weeks, 1 to 2 ppp	6 to 9 weeks, 4 to 5 ppp
Sumagic 5-10 PPM (S), Bonzi 10-20 PPM (S)	Aphids, White Fly, Pythium	Cool temperatures and high light levels will improve plant quality.	6 to 7 weeks, 1 ppp	7 to 8 weeks, 2 ppp	8 to 10 weeks, 4 ppp (Mohave™ Basket Yellow)
none	Spider Mites	Provide cool temperatures and short days during bulking period. Provide long days (night interrupt) and cool to moderate temperatures for flower induction.	8 to 10 weeks, 1 ppp	10 to 12 weeks, 1 ppp	13 to 15 weeks, 3 ppp
B-Nine 2,500-3,500 PPM (S), Sumagic 10-20 PPM (S)/ Sumagic 0.25 PPM (D), Bonzi 1-2 PPM (D)	Aphids, Thrips, Pythium, Thielaviopsis	Start Calibrachoa warm. After side shoots have developed, cool temperatures and high light levels will improve plant quality. Watch for Fe deficiency.	7 to 8 weeks, 1 ppp	7 to 11 weeks, 1 to 2 ppp	9 to 12 weeks, 4 to 5 ppp
B-Nine 1,500 PPM (S), Bonzi 1 PPM (D)	Thielaviopsis, Powdery Mildew, Aphids, Mites		5 to 7 weeks, 1 ppp	7 to 9 weeks, 1 ppp	10 to 14 weeks, 3 to 4 ppp
B-Nine 2,500-3,500 PPM (S), Sumagic 10-20 PPM (S)/ Sumagic 0.25 PPM (D), Bonzi 1-2 PPM (D)	Aphids, Mites, Thrips	Can be grown dryer to promote higher flower count.	7 to 8 weeks, 1 ppp	9 to 10 weeks, 2 ppp	9 to 12 weeks, 4 ppp
none	Aphids, Mites, Thrips, Botrytis		5 to 6 weeks, 1 ppp	6 to 8 weeks, 1 to 3 ppp	10 to 12 weeks, 3 to 5 ppp

<sup>5</sup> Temperature needs day/night: During rooting keep soil temperature measured in the liner at 70°F/21°C until cuttings are well-rooted. After planting the liner, keep temperature up until roots have developed nicely. Afterward follow recommendations. The use of "Cool Morning" treatments will improve plant quality, flower and foliage color, and plant habit, and harden the plants. Lower the temperature by 8-12°F/4-6°C 2 hours before sunrise until 2-3 hours after sunrise. Start treatments after plants are rooted in, well-branched and cover the media (reach the pot edges). To avoid delayed flowering, keep the average day temperature under a close watch and if necessary, increase night temperatures. Finishing of the crop depends on the average day temperature, and positive or negative DIF methods as well as "Cool Morning" can be used to improve plant quality.



# **Annuals Finishing Guide**

		ROOTING & FINISHING		FINISHING GUIDELIN	ES			
Crop	Series/Variety	Media pH <sup>2</sup>	Fertilizer Needs <sup>3</sup>	Watering⁴	Temperature Needs Day / Night <sup>s</sup>	Pinch after Transplant (unpinched liners)	Light Levels in Foot Candles	
<b>Dahlia</b> Dahlia hybrida	City Lights™	5.8-6.2	200-250 PPM N/ EC 1.8-2.2	high	65-77°F/55-65°F 18-25°C/13-18°C	yes	4,000 to 7,000	
<b>Dahlia</b> Dahlia pinnata	Dahlietta*	5.8-6.2	200-250 PPM N/ EC 1.8-2.2	keep evenly moist	65-76°F/59-64°F 18-24°C/15-18°C	recommended	4,000 to 6,000	
<b>Dahlia</b> Dahlia hybrida	Dalaya™	5.8-6.2	200-250 PPM N/ EC 1.8-2.2	maintain even moisture and consistent fertility for best uniformity	65-68°F/55-65°F 18-26°C/13-18°C	yes	5,000 to 7,000	
<b>Dahlia</b> Dahlia pinnata	Venti™	5.8-6.2	200-250 PPM N/ EC 1.8-2.2	keep constantly moist	70-75°F/55-60°F 21-24°C/13-16°C	optional	4,000 to 7,000	
<b>Diascia</b> Diascia cultivars	Piccadilly™	5.8-6.2	200-250 PPM N/ EC 1.8-2.0	grow on the dry side	65-75°F/35-52°F 18-24°C/2-11°C	yes	5,000 to 6,000	
<b>Euphorbia</b> Euphorbia hypericifolia	Loreen™	5.8-6.2	175-225 PPM N/EC 1.8-2.0	sensitive to over-watering	65-76°F/59-67°F 18-24°C/15-19°C	yes	6,000 to 9,000	
<b>Fuchsia</b> Fuchsia cultivars	Bellinto™	5.8-6.2	175-225 PPM N/EC 1.8-2.0	keep evenly moist	65-70°F/50-55°F 18-21°C/10-13°C	reccomended	5,000 to 6,000	
<b>Geranium (Interspecific)</b> Pelargonium cultivars	Marcada™	5.4-5.9	200-250 PPM N/ EC 1.8-2.0	moderate	55-80°F/50-68°F 13-27°C/10-20°C	optional	6,000+	
<b>Geranium (Ivy)</b> Pelargonium peltatum	Glacier White	5.4-5.9	200-250 PPM N/ EC 1.8-2.0	moderate	55-80°F/50-65°F 13-27°C/10-18°C	yes	4,000 to 6,000	
<b>Geranium (lvy)</b> Pelargonium peltatum	Royal™	5.4-5.8	200-250 PPM N/ EC 1.8-2.0	grow on the dry side	65-75°F/60-65°F 18-24°C/16-18°C	recommended	3,000 to 5,000	
<b>Geranium (Zonal)</b> Pelargonium x hortorum	Moonlight™	5.8-6.2	200-250 PPM N/ EC 1.8-2.0	grow on the dry side	65-75°F/60-65°F 18-24°C/16-18°C	no	3,000 to 5,000	
<b>Geranium (Zonal)</b> Pelargonium x hortorum	Sunrise™	5.8-6.2	200 to 250 PPM N/EC 1.8 to 2.0	grow on the dry side	65-75°F/60-65°F 18-24°C/16-18°C	no	3,000 to 5,000	
<b>Geranium (Zonal)</b> Pelargonium x hortorum	Super Moon Red	5.8-6.2	200 to 250 PPM N/EC 1.8 to 2.0	grow on the dry side	65-77°F/55-65°F 18-25°C/13-18°C	optional	4,000 to 7,000	

<sup>2</sup> Media pH: Best results are achieved if media with the correct pH is used starting with propagation.

<sup>3</sup> Fertilizer needs: Start with low concentrations after roots show and increase with plant development to the recommended levels.



			CROP TIME FROM R	OOTED CUTTING/PL	/PLANTS PER POT (PPD)	
Plant Growth Regulators (PGR) (S) = spray / (D) = drench	Pests and Fungal Diseases	Comments	4- to 5-inch (10- to 13-cm) Pots, Quarts	6-inch (15-cm) Pots, Gallons	10- to 12-inch (25- to 30-cm) Tubs or Baskets	
B-Nine 2,500 PPM (S), B-Nine 1,000 PPM (S)/Cycocel 500 PPM (S) tank mix, Bonzi 2 to 4 PPM (D)	Pythium, Botrytis, Aphids, Thrips, Spider Mites, Mites, Root Rot, Powdery Mildew		5 to 7 weeks, 1 ppp	7 to 9 weeks, 1 ppp	10 to 14 weeks, 3-4 ppp	
B-Nine 2,500-4,000 PPM (S), Cycocel 1,000-1,500 PPM tank mix (S)	Thrips, Leafminer, Botrytis	Night-break lighting will reduce likelihood of tuber formation.	6 to 8 weeks, 1 ppp	7 to 9 weeks, 1 to 2 ppp		
B-Nine 1,500-2,500 PPM (S), B-Nine 1,500 PPM (S)/ Cycocel 750 PPM (S) tank mix, Bonzi 2 to 4 PPM (D)	Thrips, Leafminers, Aphids, Botrytis	Night-break or extended day lighting during early Spring (natural short days) will help prevent tuber formation.	6 to 8 weeks, 1 ppp	7 to 9 weeks, 1 ppp	10 to 12 weeks, 3 to 4 ppp	
B-Nine 1,500 PPM/Cycocel 500 PPM (S), Paclobutrazol 1-2 PPM (D), Sumagic 0.5-1 PPM (D)	Aphids, Thrips, Powdery Mildew, Botrytis	Manage humidity and avoid irrigation over blooms to prevent Botrytis and Powdery Mildew.	5 to 7 weeks, 1 ppp	7 to 9 weeks, 1 ppp	10 to 14 weeks, 3-4 ppp	
B-Nine 2,500 PPM (S), Sumagic 3-5 PPM (S)/ Sumagic 0.25 PPM (D)	Aphids, Pythium	Cool temperatures and high light levels will improve plant quality.	5 to 7 weeks, 1 ppp	7 to 9 weeks, 1 to 2 ppp	8 to 10, 4 to 5 ppp	
B-Nine (S) 2,500 PPM, Cycocel (S) 750 PPM tank mix 7-10 days after transplant. Do not use Florel.	White Fly, Aphids, Thrips, Botrytis, Pythium	Pinch for a better habit, especially in larger containers.	5 to 7 weeks, 1 ppp	6 to 9 weeks, 1 to 3 ppp	9 to 11 weeks, 3 to 5 ppp	
B-Nine 2,500 PPM (S)	Aphids, Thrips, Botrytis, Pythium, Rust	Pinch early for a better habit, especially in larger containers.	5 to 7 weeks, 1 ppp	7 to 9 weeks, to 2 ppp	8 to 10 weeks, 4 to 5 ppp	
Cycocel (S) at 500-1,000 PPM, use a light spray to glisten.	Aphids, Spider mites, Thrips, Botrytis, Pythium		6 to 7 weeks, 1 ppp	7 to 8 weeks, 1 ppp	10 to 12 weeks, 3 ppp	
Use Cycocel (S) at a rate of 500-1,000 PPM as needed.		Water in mornings only to prevent Oedema.	6 to 8 weeks, 1 ppp	8 to 10 weeks, 1 ppp	12 to 16 weeks, 3 ppp	
Cycocel 750-1,000 PPM + B-Nine 1,500-2,500 PPM tank mix (S), Bonzi 2-5 PPM (S)/ Cycocel 750-1,500 PPM (D)	Thrips, Fungus Gnats, Spider Mites, Rust, Botrytis, Pythium	Maintain temperature and grow the crop on the dry side, but avoid drying out, as this will slow growth (plants will push flowers). Provide excellent air circulation.	8 to 10 weeks, 1 ppp	10 to 12 weeks, 1 ppp	10 to 14 weeks, 3 to 4 ppp	
Cycocel 750-1,000 PPM + B-Nine 1,500-2,500 PPM tank mix (S), Sumagic 1-3 PPM (S), Bonzi 2-5 PPM (S)	Thrips, Fungus Gnats, Spider Mites, White Fly, Rust, Botrytis, Pythium	Maintain temperature and grow the crop on the dry side, but avoid drying out, as this will slow growth (plants will push flowers). Provide excellent air circulation.	8 to 12 weeks, 1 ppp	12 to 14 weeks, 1 ppp	12 to 14 weeks, 3 to 4 ppp	
Cycocel 750-1,000 PPM + B-Nine 1,500-2,500 PPM tank mix (S), Sumagic 1-3 PPM (S), Bonzi 2-5 PPM (S)	Thrips, Fungus Gnats, Spider Mites, White Fly, Rust, Botrytis, Pythium	Maintain temperature and grow the crop on the dry side, but avoid drying out, as this will slow growth (plants will push flowers). Provide excellent air circulation.	8 to 12 weeks, 1 ppp	12 to 14 weeks, 1 ppp	12 to 14 weeks, 3 to 4 ppp	
Cycocel 700-1,500 PPM spray	Botrytis, Pythium, Ralstonia, Xanthomonas, Mites, Worms/Caterpillars,		7 to 10 weeks, 1 ppp	8 to 12 weeks, 1 ppp	10 to 14 weeks, 1 to 3 ppp	

<sup>5</sup> Temperature needs day/night: During rooting keep soil temperature measured in the liner at 70°F/21°C until cuttings are well-rooted. After planting the liner, keep temperature up until roots have developed nicely. Afterward follow recommendations. The use of "Cool Morning" treatments will improve plant quality, flower and foliage color, and plant habit, and harden the plants. Lower the temperature by 8-12°F/4-6°C 2 hours before sunrise until 2-3 hours after sunrise. Start treatments after plants are rooted in, well-branched and cover the media (reach the pot edges). To avoid delayed flowering, keep the average day temperature under a close watch and if necessary, increase night temperatures. Finishing of the crop depends on the average day temperature, and positive or negative DIF methods as well as "Cool Morning" can be used to improve plant quality.



# **Annuals Finishing Guide**

		-	ROOTING & F	INISHING		FINISHING GUIDELIN	ES		
	Сгор	Series/Variety	Media pH <sup>2</sup>	Fertilizer Needs <sup>3</sup>	Watering <sup>₄</sup>	Temperature Needs Day / Night <sup>s</sup>	Pinch after Transplant (unpinched liners)	Light Levels in Foot Candles	
	<b>Glechoma</b> Glechoma hederacea	Variegata	5.4-6.5	moderate 150 PPM N	moderate	40-70°F/60-90°F 4-21°C/16-32°C	optional	2,500 to 7,000	
X	Helichrysum Helichrysum italicum	Silver Ribbon	5.8-6.2	moderate	moderate	60-70°F/45-55°F 16-21°C/7-13°C	no	4,000 to 7,000	
	Helichrysum Helichrysum italicum	Silver Stitch, Silver Threads	5.8-6.2	moderate	moderate	60-70°F/45-55°F 16-21°C/7-13°C	no	4,000 to 7,000	
	Heliotrope Heliotropium arborescens	Marino™	5.8-6.2	200-250 PPM N/ EC 1.8-2.0	keep constantly moist	70-75°F/55-60°F 21-24°C/13-16°C	no	5,000 to 9,000	
	Impatiens (Interspecific) Impatiens hawkeri	Big Bounce™, Bounce™	6.2-6.5	100-150 PPM N/EC 1.4-1.8	grow on the dry side	68-79°F/55-64°F 20-26°C/13-18°C	no	4,000 to 9,000	
	<b>Impatiens (New Guinea)</b> Impatiens hawkeri	ColorPower™	5.8-6.2	100-150 PPM N/EC 1.4-1.8	keep constantly moist	70-78°F/65-68°F 21-26°C/18-20°C	recommended for larger containers	3,000 to 5,000	
	<b>Impatiens (New Guinea)</b> Impatiens hawkeri	ImPower™	5.8-6.2	100-150 PPM N/EC 1.4-1.8	keep constantly moist	70-78°F/65-68°F 21-26°C/18-20°C	no	3,000 to 5,000	
	<b>Lobelia</b> Lobelia cultivars	Magadi™ Basket	5.8-6.2	200-250 PPM N/ EC 1.8-2.0	grow on the dry side	65-77°F/50-65°F 18-25°C/10-18°C	yes	3,000 to 6,000	
	<b>Lobelia</b> Lobelia cultivars	Magadi™, Magadi™ Compact	5.8-6.2	200-250 PPM N/ EC 1.8-2.0	grow on the dry side	70-75°F/55-60°F 21-24°C/13-16°C	yes	5,000 to 6,000	
	<b>Lobularia</b> Lobularia maritima	Featherlight	ph - 5.8-6.2	150-200 PPM N constant feed	moderate	60-85°F/50-65°F 16-29°C/15-18°C	no	5,000 to 7,000	
	<b>Lysimachia</b> Lysimachia nummularia	Goldilocks	5.5-6.2	200 PPM N	moderate	50-85°F/36-70°F 10-29°C/2-21°C	optional	1,500 to 6,000	
eşs.	<b>Mandevilla</b> Mandevilla sanderi	Dundee	5.6-6.2	150-200 PPM N constant feed	moderate	75-95°F/60-72°F 24-35°C/16-22°C	no	5,000 to 7,000	

<sup>2</sup> Media pH: Best results are achieved if media with the correct pH is used starting with propagation.

<sup>3</sup> Fertilizer needs: Start with low concentrations after roots show and increase with plant development to the recommended levels.



			CROP TIME FROM R	OOTED CUTTING/PL	ANTS PER POT (PPD)
Plant Growth Regulators (PGR) (S) = spray / (D) = drench	Pests and Fungal Diseases	Comments	4- to 5-inch (10- to 13-cm) Pots, Quarts	6-inch (15-cm) Pots, Gallons	10- to 12-inch (25- to 30-cm) Tubs or Baskets
	none	An easy-to-root vine that can grow aggressively if fed and watered well.	5 to 6 weeks, 1 ppp	6 to 8 weeks, 3 ppp	10 to 12 weeks, 4 ppp
B-Nine 1,500 PPM (S)	Aphids, Botrytis		5-6 weeks 1 ppp	7-9 weeks 1 ppp	10-14 weeks 1-3 ppp
B-Nine 1,500 PPM (S)					
B-Nine 2,500 PPM (S), Cycocel 1,000 PPM + B-Nine 2,500 PPM tank mix (S)	White Fly, Spider Mites, Botrytis, Pythium	Start warm. After side shoots have developed, cool temperatures and high light levels will improve plant quality.	5 to 7 weeks, 1 ppp	7 to 9 weeks, 1 to 2 ppp	8 to 10 weeks, 3 to 5 ppp
B-Nine 1,500 PPM (S) on Bounce and Big Bounce; Bonzi 5-10 PPM (S) or 0.5-1 PPM (D) on Big Bounce only	Thrips, Aphids, Mites, INSV, Botrytis, Pythium	Don't overwater or overfeed. Keep pH above 6 to avoid iron/manganese toxicity.	6 to 8 weeks, 1 ppp	8 to 10 weeks, 1 ppp	10 to 13 weeks, 3 to 4 ppp
Bonzi 2-5 PPM (S)	Thrips, Aphids, Spider Mites, Botrytis, Pythium	Maintain temperature. For flower development, grow the crop on the dry side, but avoid drying out, as this will reduce flower performance. Avoid high salt levels.	6 to 7 weeks, 1 ppp	8 to 9 weeks, 1 to 2 ppp	9 to 12 weeks, 4 to 5 ppp
No	Aphids, Spider Mites, Thrips, Pythium, Botrytis		4 to 6 weeks, 1 ppp	6 to 8 weeks, 1 to 2 ppp	8 to 12 weeks, 4 to 5 ppp
B-Nine 2,500 PPM (S), Bonzi 2 PPM (D)	Thrips, Aphids, Spider Mites, Botrytis, Pythium, Rhizoctonia				
B-Nine 1,500-2,500 PPM (S), Sumagic 3-5 PPM (S)/ Sumagic 0.25 PPM (D)	Thrips, Aphids, Spider Mites, Botrytis, Pythium	Pinch as needed for improved plant habit. Let media dry out between watering.	6 to 8 weeks, 1 ppp	8 to 10 weeks, 1 to 2 ppp	8 to 10 weeks, 4 to 5 ppp
not recommended	Pythium, Spider Mites		5 to 6 weeks, 1 ppp	6 to 7 weeks, 1 ppp	10 to 12 weeks, 3 ppp
none		Very easy to grow.	5 to 7 weeks, 1 ppp	6 to 9 weeks, 3 ppp	
not recommended	Spider Mites, Root Rot		10 to 12 weeks, 1 ppp	12 to 16 weeks, 2 to 3 ppp	14 to 18 weeks, 3 to 5 ppp

<sup>5</sup> Temperature needs day/night: During rooting keep soil temperature measured in the liner at 70°F/21°C until cuttings are well-rooted. After planting the liner, keep temperature up until roots have developed nicely. Afterward follow recommendations. The use of "Cool Morning" treatments will improve plant quality, flower and foliage color, and plant habit, and harden the plants. Lower the temperature by 8-12°F/4-6°C 2 hours before sunrise until 2-3 hours after sunrise. Start treatments after plants are rooted in, well-branched and cover the media (reach the pot edges). To avoid delayed flowering, keep the average day temperature under a close watch and if necessary, increase night temperatures. Finishing of the crop depends on the average day temperature, and positive or negative DIF methods as well as "Cool Morning" can be used to improve plant quality.



# **Annuals Finishing Guide**

		-	ROOTING & F	INISHING		FINISHING GUIDELIN	ES		
	Сгор	Series/Variety	Media pH <sup>2</sup>	Fertilizer Needs <sup>3</sup>	Watering <sup>4</sup>	Temperature Needs Day / Night <sup>s</sup>	Pinch after Transplant (unpinched liners)	Light Levels in Foot Candles	
	<b>Mandevilla</b> Mandevilla sanderi	Magnetica	5.6-6.2	150-200 PPM N constant balanced feed	moderate	75-95°F/60-75°F 24-35°C/16-24°C	no	5,000- 7,000	
	<b>Nierembergia</b> Nierembergia caerulea	Lara™	5.4-5.8	100-150 PPM N/EC 1.4-1.8	keep constantly moist	68-78°F/62-65°F 20-26°C/17-18°C	yes	5,000 to 6,000	
	<b>Osteospermum</b> Osteospermum hybrid	4D™	5.8-6.2	200-250 PPM N/ EC 1.8-2.0	dry regularly between waterings	59-76°F/35-55°F 15-24°C/2-13°C	recommended	5,000 to 9,000	
	<b>Osteospermum</b> Osteospermum ecklonis	Daisy Falls™	5.8-6.2	200-250 PPM N/ EC 1.8-2.0	dry regularly between waterings	50-75°F/40-60°F 15-24°C/4-16°C	optional	5,000 to 8,000	
	<b>Osteospermum</b> Osteospermum ecklonis	FlowerPower <sup>™</sup> , FlowerPower <sup>™</sup> Compact, FlowerPower <sup>™</sup> Spider, Zion <sup>™</sup>	5.8-6.2	200-250 PPM N/ EC 1.8-2.0	dry regularly between waterings	60-65°F/35-52°F 16-18°C/2-11°C	recommended	5,000 to 6,000	
	<b>Pericallis/</b> <b>Cineraria</b> Senecio x hybrida	Senetti*	5.5-6.0	medium 260 PPM	light	55-75°F/ 55-75°F 13-24°C/13-24°C	yes	5,000 to 6,000	
	<b>Petunia</b> Petunia cultivars	Headliner™, SweetSunshine™	5.4-5.8	250-300 PPM N/ EC 2.0-2.4	keep constantly moist	65-75°F/50-60°F 18-24°C/10-16°C	recommended	5,000 to 6,000	
6	<b>Petunia</b> Petunia cultivars	Main Stage™	5.8-6.2	250-300 PPM N/ EC 2.0-2.4	keep moist	65-75°F/50-60°F 18-24°C/15-16°C	yes	5,000 to 8,000	
	<b>Petunia</b> Petunia cultivars	Starlet™	5.4-5.8	250-300 PPM N/ EC 2.0-2.4	keep constantly moist	65-75°F/50-60°F 18-24°C/15-16°C	recommended	5,000 to 6,000	
	<i>Phlox</i> <i>Phlox cultivars</i>	Gisele*	5.8-6.2	150-200 PPM N	avoid overwatering	65-80°F/50-65°F 18-27°C/15-18°C	recommended	3,000 to 9,000	
	<b>Portulaca</b> Portulaca oleracea	PortoGrande™	5.8-6.2	200-250 PPM N/ EC 1.8-2.0	grow on the dry side	65-75°F/60-65°F 18-24°C/16-18°C	yes	5,000 to 6,000	
	<b>Salvia</b> Salvia cultivars	Skyscraper™	5.8-6.2	moderate	moderate	65-77°F/55-65°F 18-25°C/13-18°C	yes	4,000 to 7,000	
	<b>Sanvitalia</b> Sanvitalia procumbens	Tsavo™	5.8-6.2	200-250 PPM N/ EC 1.8-2.0	grow on the dry side	70-75°F/55-60°F 21-24°C/13-16°C	yes	4,000 to 5,000	

<sup>2</sup> Media pH: Best results are achieved if media with the correct pH is used starting with propagation.

<sup>3</sup> Fertilizer needs: Start with low concentrations after roots show and increase with plant development to the recommended levels.



				CROP TIME FROM R	ANTS PER POT (PPD)	
Plant Growth Regulator (S) = spray / (D) = dren	rs (PGR) ch	Pests and Fungal Diseases	Comments	4- to 5-inch (10- to 13-cm) Pots, Quarts	6-inch (15-cm) Pots, Gallons	10- to 12-inch (25- to 30-cm) Tubs or Baskets
not recommended		Spider Mites, Pythium		10 to 12 weeks, 1 ppp, staked	12 to 16 weeks, 2-3 ppp, trellised	14 to 18 weeks, 3-5 ppp, trellised
B-Nine 2,500 PPM (	S)	Aphids, Botrytis, Pythium	Start late Spring when day length increases and temperatures rise. Pinch as needed for improved plant habit. High light and warm temperatures will improve flowering, branching and plant development.	6 to 8 weeks, 1 ppp	8 to 10 weeks, 2 ppp	8 to 10 weeks, 5 ppp
Cycocel 750-1,500 F Cycocel 750-1,500 F (D), Sumagic 5-10 P Sumagic 0.5-1 PPM (	PPM PM (S)/	Thrips, White Fly, Aphids, Botrytis, Pythium, Rhizoctonia	It is recommended to NOT use B-Nine on 4D osteos, as it may have a negative effect on the expression of double flowers.	10 to 13 weeks, 1 ppp	11 to 14 weeks, 1 ppp	12 to 15 weeks, 3 ppp
B-Nine/Cycocel spra low-level Bonzi dren ppm)		Aphids, Thrips, Botrytis, Pythium		9 to 12 weeks, 1 ppp	10 to 13 weeks, 1 ppp	10 to 14 weeks, 3 ppp
Cycocel 1,000 PPM 2,500 PPM tank mix Sumagic 5-10 PPM ( Cycocel 750-1,500 P Sumagic 0.5-1 PPM ( 0.5-3 PPM (D)	: (S), S)/ PPM (D),	Aphids, White Fly, Thrips, Botrytis, Pythium	Pinch after plants have rooted into the media and are well-developed, but avoid stretch. Cool temperatures and high light levels will improve plant quality.	9 to 12 weeks, 1 ppp	10 to 13 weeks, 1 ppp	10 to 14 weeks, 3 to 4 ppp
B-Nine 2,000 PPM ( 14 days.	S) every	Aphids, Mites, Whitefly, Thrips, Powdery Mildew, Thielaviopsis	Avoid overwatering, avoid frost, shade in last three weeks of finishing may cause stretch.	10 to 20 weeks, 1 ppp	10 to 20 weeks, 1 ppp	10 to 20 weeks, 1 ppp
B-Nine 2,500 PPM ( Sumagic 20-30 PPM Sumagic 0.5 PPM (E 2-4 PPM (D)	1 (S)/	Aphids, Thrips, Leafminer, White Fly, Powdery Mildew, Pythium	Cool temperatures and high light levels will improve plant quality. Watch Fe deficiency.	6 to 7 weeks, 1 ppp	7 to 9 weeks, 1 ppp	9 to 12 weeks, 3 to 4 ppp
B-Nine 2,500-3,000 Bonzi 2-4 PPM (D)	PPM (S),	Spider Mites, Thrips, Botrytis, Tobacco Mosaic Virus		4 to 6 weeks, 1 ppp	6 to 8 weeks, 1 ppp	10 to 12 weeks, 3 ppp
B-Nine 2,500 PPM ( Sumagic 20-30 PPM Sumagic 0.5 PPM (D 2-4 PPM (D)	1 (S)/	Aphids, Thrips, Leafminer, White Fly, Powdery Mildew, Pythium	Cool temperatures and high light levels will improve plant quality. Watch Fe deficiency.	6 to 7 weeks, 1 ppp	7 to 9 weeks, 1 ppp	9 to 12 weeks, 3 to 4 ppp
B-Nine 1,500-2,000	PPM (S)	Thrips, Pythium, Powdery Mildew	Avoid overwatering.	5 to 6 weeks, 1 ppp	6 to 8 weeks, 1 to 2 ppp	10 to 12 weeks, 3 to 4 ppp
generally not neede dry to control vigor	d - keep	Aphids, Fungus Gnats, Slugs, Botrytis, Pythium	Pinch as needed for improved plant habit. Let media dry out between watering.	6 to 8 weeks, 1 ppp	8 to 10 weeks, 2 ppp	9 to 12 weeks, 4 to 5 ppp
B-Nine 2,500 PPM s	pray	Mites		4 to 5 weeks, 1 ppp	5 to 7 weeks, 1 ppp	8 to 10 weeks, 1 to 3 ppp
B-Nine 2,500 PPM ( Sumagic 2-5 PPM (S		Aphids, Spider Mites, Pythium	Start late Spring when day length increases and temperatures rise. High light and warm temperatures will improve flowering, branching and plant development.	6 to 7 weeks, 1 ppp	8 to 9 weeks, 1 to 2 ppp	9 to 12 weeks, 4 to 5 ppp

<sup>5</sup> Temperature needs day/night: During rooting keep soil temperature measured in the liner at 70°F/21°C until cuttings are well-rooted. After planting the liner, keep temperature up until roots have developed nicely. Afterward follow recommendations. The use of "Cool Morning" treatments will improve plant quality, flower and foliage color, and plant habit, and harden the plants. Lower the temperature by 8-12°F/4-6°C 2 hours before sunrise until 2-3 hours after sunrise. Start treatments after plants are rooted in, well-branched and cover the media (reach the pot edges). To avoid delayed flowering, keep the average day temperature under a close watch and if necessary, increase night temperatures. Finishing of the crop depends on the average day temperature, and positive or negative DIF methods as well as "Cool Morning" can be used to improve plant quality.



# **Annuals Finishing Guide**

		ROOTING & FINISHING			FINISHING GUIDELINES			
Сгор	Series/Variety	Media pH <sup>2</sup>	Fertilizer Needs <sup>3</sup>	Watering⁴	Temperature Needs Day / Night <sup>s</sup>	Pinch after Transplant (unpinched liners)	Light Levels in Foot Candles	
<b>Scaevola</b> Scaevola aemula	Fairy™	5.4-5.8	200-250 PPM N/ EC 1.8-2.0	grow on the dry side	68-78°F/62-65°F 20-26°C/17-18°C	yes	5,000 to 6,000	
Trixi*	<b>Trixi recipes</b> Please ask for our detailed Tech Sheet	5.4-5.8	200-250 PPM N/ EC 1.8-2.0	keep constantly moist	70-75°F/55-60°F 21-24°C/13-16°C	a second pinch is recommended	5,000 to 6,000	
<b>Verbena</b> Verbena cultivars	ВеВор™	5.8-6.2	200-250 PPM N/ EC 1.8-2.0	grow on the dry side	65-75°F/60-65°F 18-24°C/16-18°C	yes	5,000 to 6,000	
<b>Verbena</b> Verbena cultivars	Blues <sup>™</sup> , Pops™	5.8-6.2	200-250 PPM N/ EC 1.8-2.0	grow on the dry side	65-75°F/60-65°F 18-24°C/16-18°C	yes	5,000 to 6,000	
<b>Verbena</b> Verbena cultivars	Lascar™	5.8-6.2	200-250 PPM N/ EC 1.8-2.0	grow on the dry side	65-75°F/60-65°F 18-24°C/16-18°C	yes	5,000 to 6,000	

<sup>2</sup> Media pH: Best results are achieved if media with the correct pH is used starting with propagation.

<sup>3</sup> Fertilizer needs: Start with low concentrations after roots show and increase with plant development to the recommended levels.

<sup>4</sup> Watering: In general avoid drying out or overwatering the substrate as this will affect plant quality and finishing time. Root system will suffer when conditions change from one extreme to the other. "Growing on the dry side" means letting the substrate become dry (substrate color turns light brown and substrate starts to separate from the pot edge) before watering. "Keep constantly moist" means watering the plants just before substrate becomes dry. Water management in rooting and finishing is half the success and the best way to prevent root-bound diseases, improve performance and control plant quality.



		CROP TIME FROM R	CROP TIME FROM ROOTED CUTTING/PLANTS PER POT (PPD)			
Plant Growth Regulators (PGR) (S) = spray / (D) = drench	Pests and Fungal Diseases	Comments	4- to 5-inch (10- to 13-cm) Pots, Quarts	6-inch (15-cm) Pots, Gallons	10- to 12-inch (25- to 30-cm) Tubs or Baskets	
Sumagic 5-10 PPM (S), Bonzi 10-20 PPM (S)/ Bonzi 0.5-1 PPM (D)	Botrytis, Pythium, Phytophthora	Start late Spring when day length increases and temperatures rise. High light and warm temperatures will improve flowering, branching and plant development.	6 to 7 weeks, 1 ppp	8 to 10 weeks, 1 to 2 ppp	9 to 12 weeks, 4 to 5 ppp	
Depends on the Mix. B-Nine 2,500-3,500 PPM (S), Sumagic 5-20 PPM (S)/ Sumagic 0.25-0.50 PPM (D), Bonzi 2-4 PPM (D)	Depends on the Mix. See single crops for a list of possible problems.	Cool temperatures and high light levels will improve plant quality. Pinch as needed for improved plant habit. Watch for Fe deficiency.	5 to 6 weeks, 1 ppp	5 to 6 weeks, 1 to 2 ppp	8 to 10 weeks, 3 to 4 ppp	
B-Nine 1,500-2.500 PPM (S), Sumagic 5-10 PPM (S), Cycocel 1,000-2,000 PPM (S)	Thrips, Aphids, White Fly, Leafminer, Powdery Mildew	Let media dry out between watering. Avoid stretch, and pinch as needed to improve plant habit.	5 to 7 weeks, 1 ppp	6 to 9 weeks, 1 ppp	9 to 11 weeks, 3 to 5 ppp	
B-Nine 1,500-2,500 PPM (S), Sumagic 5-10 PPM (S), Cycocel 1,000-2,000 PPM (S)	Thrips, Aphids, White Fly, Leafminer, Powdery Mildew	Let media dry out between watering. Avoid stretch, and pinch as needed to improve plant habit.	6 to 7 weeks, 1 ppp	7 to 9 weeks, 1 ppp	8 to 10 weeks, 3 to 5 ppp	
B-Nine 1,500-2,500 PPM (S), Sumagic 5-10 PPM (S), Cycocel 1,000-2,000 (S)	Thrips, Aphids, White Fly, Leafminer, Powdery Mildew	Let media dry out between watering. Avoid stretch, and pinch as needed to improve plant habit.	6 to 7 weeks, 1 ppp	7 to 9 weeks, 1 ppp	8 to 10 weeks, 3 to 5 ppp	

<sup>5</sup> Temperature needs day/night: During rooting keep soil temperature measured in the liner at 70°F/21°C until cuttings are well-rooted. After planting the liner, keep temperature up until roots have developed nicely. Afterward follow recommendations. The use of "Cool Morning" treatments will improve plant quality, flower and foliage color, and plant habit, and harden the plants. Lower the temperature by 8-12°F/4-6°C 2 hours before sunrise until 2-3 hours after sunrise. Start treatments after plants are rooted in, well-branched and cover the media (reach the pot edges). To avoid delayed flowering, keep the average day temperature under a close watch and if necessary, increase night temperatures. Finishing of the crop depends on the average day temperature, and positive or negative DIF methods as well as "Cool Morning" can be used to improve plant quality.



# **Perennials Finishing Guide**

		ROOTING & F	INISHING		FINISHING GUIDELIN	ES		
Crop	Series/Variety	Media pH <sup>2</sup>	Fertilizer Needs <sup>3</sup>	Watering⁴	Temperature Needs Day / Night <sup>s</sup>	Pinch after Transplant (unpinched liners)	Light Levels in Foot Candles	
<b>Delosperma</b> Delosperma cultivars	Lido™	5.8-7.0	very low	very low	55-90°F/40-70°F 13-32°C/4-21°C	no	7,000+	
<b>Dianthus</b> Dianthus cultivars	Dianthalot™	6.2-6.5	100-150 PPM N	keep hydrated	65-70°F/50-55°F 18-21°C/10-13°C	yes	5,000 to 6,000	
<b>Dianthus</b> Dianthus interspecific	EverLast™	6.2-6.5	100-150 PPM N/EC 1.4-1.8	grow on the dry side	65-70°F/50-55°F 18-21°C/10-13°C	yes	5,000 to 6,000	
<b>Dianthus</b> Dianthus caryophyllus	Oscar*, SuperTrouper™	6.2-6.5	100-150 PPM N/EC 1.4-1.8	grow on the dry side	65-70°F/50-55°F 18-21°C/10-13°C	yes	5,000 to 6,000	
<b>Dianthus</b> Dianthus cultivars	Pink Kisses™	6.2-6.5	100-150 PPM N/EC 1.4-1.8	grow on the dry side	65-70°F/50-55°F 18-21°C/10-13°C	optional based on liner	5,000 to 6,000	
<b>Gaura</b> Gaura Iindheimeri	Belleza*	5.8-6.2	200-250 PPM N/ EC 1.8-2.0	keep constantly moist	65-75°F/50-60°F 18-24°C/10-16°C	yes	5,000 to 6,000	
<b>Lavandula</b> Lavandula angustifolia	Sweet Dreams Blue	5.8-6.2	Modest 100-150 PPM N constant feed	moderate	50-90°F/38-68°F 15-32°C/3-20°C	yes	5,000 to 7,000	
<b>Lavandula</b> Lavandula angustifolia	Sweet Dreams Lavender	5.8-6.2	100-150 PPM N constant feed	moderate	50-90°F/38-68°F 15-32°C/3-20°C	yes	5,000 to 7,000	
Lavender Lavandula stoechas	LaVela™	5.8-6.2	150-200 PPM N	grow on the dry side	60-75°F/38-60°F 15-23°C/3-15°C	yes	5,000 to 9,000	

<sup>2</sup> Media pH: Best results are achieved if media with the correct pH is used starting with propagation.

<sup>3</sup> Fertilizer needs: Start with low concentrations after roots show and increase with plant development to the recommended levels.



			CROP TIME FROM R	OOTED CUTTING/PL	ANTS PER POT (PPD)
Plant Growth Regulators (PGR) (S) = spray / (D) = drench	Pests and Fungal Diseases	Comments	4- to 5-inch (10- to 13-cm) Pots, Quarts	6-inch (15-cm) Pots, Gallons	10- to 12-inch (25- to 30-cm) Tubs or Baskets
none		Grow warm and dry. Will rot if too wet.	12 to 16 weeks, 1 ppp	16 to 20 weeks, 3 ppp	
B-Nine 2,500 ppm (S), Bonzi 2-5 ppm (S); PGRs are optional.	Spider Mites, Rust, Fusarium	Pinch when bud is visible and side shoots start to develop. Cool temperatures and high light levels will improve plant quality.	10 to 18 weeks (depending on time of the year), 1 ppp	12 to 20 weeks (depending on time of the year), 2 ppp	12 to 20 weeks (depending on time of the year), 4 to 5 ppp
B-Nine 2,500 PPM (S), Bonzi 2-5 PPM (S); PGRs are optional.	Spider Mites, Rust, Fusarium	Pinch when bud is visible and side shoots start to develop. Cool temperatures and high light levels will improve plant quality.	14 to 20 weeks (depending on time of the year), 1 ppp	16 to 22 weeks (depending on time of the year), 2 ppp	16 to 22 weeks (depending on time of the year), 4 to 5 ppp
B-Nine 2,500 PPM (S), Bonzi 2-5 PPM (S); PGRs are optional.	Spider Mites, Rust, Fusarium	Pinch when bud is visible and side shoots start to develop. Cool temperatures and high light levels will improve plant quality.	14 to 20 weeks (depending on time of the year), 1 ppp	16 to 22 weeks (depending on time of the year), 2 ppp	16 to 22 weeks (depending on time of the year), 4 to 5 ppp
B-Nine 2,500 PPM (S), Bonzi 2-5 PPM (S); PGRs are optional.	Spider Mites, Rust, Fusarium	Leave early flowers on plant. Blooms last a long time.	14 to 20 weeks (depending on time of the year), 1 ppp	16 to 22 weeks (depending on time of the year), 2 ppp	
B-Nine 2,500 PPM (S), Sumagic 15-20 PPM (S)/Bonzi 30-40 PPM (S)	White Fly, Aphids, Root Rot, Botrytis	Avoid stretch; pinch early for better plant development.	7 to 9 weeks, 1 ppp	9 to 12 weeks, 1 to 2 ppp	10 to 13 weeks, 3 to 4 ppp
not recommended	Spider Mites, Fusarium		14 to 16 weeks, 1 ppp	16 to 20 weeks, 1 to 2 ppp	
not recommended	Spider Mites, Fusarium		14 to 16 weeks, 1 ppp	16 to 20 weeks, 1 to 2 ppp	
none	Rosemary Beetle, Pythium, Rhizoctonia	Grow cool and on the dry side.	8 to 10 weeks, 1 ppp	10 to 12 weeks, 1 to 2 ppp	10 to 13 weeks, 3 to 4 ppp



### SelectaNorthAmerica.com

# "How-to-grow" info at your fingertips

You have easy 24/7 online access to detailed culture for every Selecta One variety, including a handy printerfriendly version.

<sup>5</sup> Temperature needs day/night: During rooting keep soil temperature measured in the liner at 70°F/21°C until cuttings are well-rooted. After planting the liner, keep temperature up until roots have developed nicely. Afterward follow recommendations. The use of "Cool Morning" treatments will improve plant quality, flower and foliage color, and plant habit, and harden the plants. Lower the temperature by 8-12°F/4-6°C 2 hours before sunrise until 2-3 hours after sunrise. Start treatments after plants are rooted in, well-branched and cover the media (reach the pot edges). To avoid delayed flowering, keep the average day temperature under a close watch and if necessary, increase night temperatures. Finishing of the crop depends on the average day temperature, and positive or negative DIF methods as well as "Cool Morning" can be used to improve plant quality.



# **Rooted Cuttings**

Selecta One varieties are available as rooted cuttings from Selecta One licensed Root & Sell Stations. Contact your favorite broker for ordering details.

# **U.S. Root & Sell Stations**

**Amos Zittel & Sons** 3275 Webster Rd. Eden, NY 14057 Phone (716) 649-6340 Fax (716) 649-6347

**Ball Tagawa** 819 Zenon Way Arroyo Grande, CA 93420 Phone (805) 481-7526 Fax (805) 431-2192

**DGI Propagators** 7073 40th Ave. Hudsonville, MI 49426 Phone (616) 669-0552 Fax (616) 669-2557

**Dickman Farms** 13 Archie Street Auburn, NY 13021 Phone (315) 253-3030 Fax (315) 253-3377

**DS Cole Growers** 251 N. Village Road Loudon, NH 03307 Phone (603) 783-9561 Fax (603) 783-9562

**Esbenshade's Greenhouses, Inc.** 546 A East 28th Division Highway Lititz, PA 17543 Phone (717) 626-7000 Fax (717) 626-7302 Fessler Nursery Co.

12666 Monitor McKee Road NE Woodburn, OR 97071 Phone (503) 634-2448 Fax (503) 634-2866

**GreenLeaf** (Dianthus only) 2369 Old Philadelphia Pike Lancaster, PA 17602 Phone (800) 321-9573 Fax (717) 299-7162

**Gro'n Sell, Inc.** 320 Lower State Road Chalfont, PA 18914 Phone (215) 822-1276 Fax (215) 997-1770

Hardy Starts by Welby Gardens 2761 East 74th Avenue Denver, CO 80229 Phone (303) 288-3398 Fax (303) 287-9316

Knox Nursery, Inc. 940 Avalon Road Winter Garden, FL 34787 Phone (800) 441-5669 Fax (407) 654-2302

Lucas Greenhouses 1049 Whig Lane Monroeville, NJ 08343 Phone (856) 881-0234 Fax (856) 881-2502

### Mast Young Plants, Inc.

6564 Peach Ridge Avenue NW Grand Rapids, MI 49544 Toll Free (800) 541-3910 Phone (616) 784-0583 Fax (616) 784-3136

N G Heimos Greenhouses – Millstadt 6627 IL Rte. 158 Millstadt, IL 62260 Phone (866) 444-4590 Fax (618) 476-9244

**Pacific Plug & Liner** 750 Casserly Road Watsonville, CA 95076 Phone (831) 722-5396 Fax (831) 722-1306

**Plantpeddler, Inc.** 530 2nd Avenue SW Cresco, IA 52136 Phone (800) 827-1654 Fax (563) 547-5712

**The Plug Connection** 2627 Ramona Drive Vista, CA 92084 Phone (760) 631-0992 Fax (760) 940-1555

**Raker-Roberta's** 10371 Rainey Road Litchfield, MI 49252 Phone (517) 542-2316 Fax (517) 542-2565

# Sunbelt Greenhouses

200 Thompson Drive Douglas, GA 31535 Phone (912) 384-3806 Fax (912) 384-0502

Van de Wetering Greenhouses Inc.

5784 Sound Avenue Jamesport, NY 11947 Phone (631) 722-8757 Fax (631) 722-8765

### Van Wingerden Greenhouses

8210 Portal Way Blaine, WA 98230 Phone (360) 366-3906 Fax (360) 366-3911

Wagner Greenhouses

6024 Penn Avenue South Minneapolis, MN 55419 Phone (612) 922-1262 Fax (612) 927-7126

Wenke Greenhouses 2525 North 30th Street Kalamazoo, MI 49048 Phone (269) 349-7882

Fax (269) 373-6166

# **Canada Root & Sell Stations**

George Sant & Sons Greenhouses 11831 Cold Creek Road Kleinburg, ON LOJ 1CO Phone (905) 893-1592 Les Serres Frank Zyromski 1853 Chemin Laliberté Rivière-Rouge, QC JOT 1TO Phone (819) 275-5156 Fax (819) 275-7976 Van Wingerden Greenhouses 8210 Portal Way Blaine, WA 98230 Phone (360) 366-3906 Fax (360) 366-3911 Servicing Western Canada

# Unrooted Cuttings & Callused Cuttings

Unrooted cuttings and callused cuttings exclusively through Ball Seed.

# Ball Seed

ballseed.com/webtrack Ball Seed: 800 879-2255 Ball ColorLink®: 800 686-7380

# Visit SelectaNorthAmerica.com for Current Terms & Conditions of Sale.

© 2019 Ball Horticultural Company 18537 BALL is a registered trademark of Ball Horticultural Company in the U.S. "> denotes a trademark of and \* denotes a registered trademark of Selecta Klemm GmbH & Co. KG in the U.S., which may be registered in other countries.