

AWARDS

■ Best Vincas ■ Best Marigolds ■ Best Zinnias





Holi PPROVED AND ELL Scarlet HOVELTY



Big Duck



Big Duck Yellow

Big Duck Örange



Garuda Deep Gold



The cultivar trials are conducted to observe the performance of new and recently introduced plant





varieties underenviron mental conditions typical of Central Ohio.

ISTA is an independent organisation supported by the

onganisation supported by the non-profit cooperation of experienced seed scientists and analysts. An authority in seed science and technology, we have been developing seed

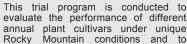


AMERISEED MEMBERSHIPS



Colorado State

AAS, non-profit plant trialing organization, awards to varieties that perform best and judged with impartial trials in North America.



evaluate the performance of different annual plant cultivars under unique Rocky Mountain conditions and to provide education, research and outreach to students, community members and industry professionals.



advancement of the industry. Asia Pacific Association (APSA) with the

Fleuroselect's missions are to

test and evaluate new pot and bedding plants, promote award winners, protect

members varieties, network

contribute to

development

protect

the

aim of promoting quality seed production and marketing in the Asia Pacific Region

Vegetables



94

95



AmeriSeed

The "AmeriSeed Group" was founded in 1982. Varieties are selected for heat, humidity and disease tolerance.

Symbols

■Irrigation Requirements







■Season







■Information

























Perennial



Pinch

Day length has effect on plant height

CONTENTS

FLOWER SEED

	page		page
Ageratum	1	Helianthus	34
Alyssum	1	Hollyhock	34
Angelonia	2	Impatiens	35
Antirrhinum	3	Lavender	39
Aster	6	Marigold	40
Begonia	7	Melampodium	53
Calendula	10	Millet Ornamental	53
Carnation	10	Osteospermum	53
Cabbage	11	Pansy & Viola	55
Canna	12	Petunia	57
Celosia	13	Phlox	63
Cineraria	15	Portulaca	64
Cleome	15	Ranunculus	64
Calibrachoa	16	Salvia	65
Coleus	17	Stock	68
Cosmos	19	Torenia	69
Dahlia	22	Verbena	70
Dianthus	23	Vinca	72
Dichondra	26	Zinnia	78
Dusty Miller	26		
Eucalyptus	27		
Gaillardia	27		
Gazania	28		
Gerbera	29	AMERIVEG SEED	84

30

31

31

32 32

33

Statice

Zinnia

Geranium

Gloxinia

Gomphrena

Gypsophila

Hypoestes

Hibiscus

AMERIVEG SEED	84
Lettuce	85
Pepper	87

CUT FLOWER SEED 88 89 Aster 91 Celosia Cristata 92 Gomphrena 93 Helianthus











AgeratumAgeratum houstonianum

Puffy

"Puffy" is a new Ageratum series bred for uniformity and earliness. Plants have small leaves and flower up to 7 days earlier than other varieties.

General Information

Germination : 3-5 days Sowing to transplant : 35-40 days Transplant to 1st flower : 35-40 days Plant height : 10-12 cms. Plant width : 20-30 cms. Flower size : Multiple Flowers







Alyssum Lobularia maritima

Perfume

The most vigourous diploid variety.





















ALY014 Lemonade



ALY011 Deep Pink



ALY015 Peach



ALY012 Deep Rose



ALY016 Violet



ALY013 Lavender



ALY017 White

Series	Germination	Sowing to transplant	Transplant to 1st flower	Flower size	Plant height	Plant width
Perfume	3-5 days	30-35 days	30-35 days	0.5-1 cms.	10-25 cms.	25-30 cms.





ANG 010 Mix









Do not

F1 Angelonia
Angelonia angustifolia
Angelino

"Angelina" is a dwarf Angelonia suitable for bedding and pot plants. No PGR needed. Like all Angelonia, "Angelina" grows very well in hot and humid conditions.



ANG 011 Raspberry



ANG 014 Lavender Pink



ANG 012 White



ANG 015 Pink



ANG 013 Purple



ANG 016 Sky Blue

General Information *** Heat Tolerant / Drought Tolerant / Low Maintenance

Series	Germination	Sowing to transplant	Transplant to 1st flower	Spike length	Plant height	Plant width
Angelina	4-5 days	35-40 days	55-60 days	8-12 cms.	30-35 cms.	30-35 cms.

Suggested bedding plant spacing: 20 cms.

F1 Antirrhinum (Snapdragon) Antirrhinum majus















Our "Dragon" hybrid Antirrhinum can be used by both professional landscapers and home gardeners. Ideal as tall bedding plants.

- Perfume.
- Long flowering season.
- Attracts butterflies and hummingbirds.
- · Strong and sturdy root system.
- Multiple uses: mixed containers, landscape or garden displays.
- Can be used for home garden or cut flower production.



General Information

Rose

Series	Germination	Sowing to transplant	Transplant to 1st flower	Spike length	Plant height	Plant width
Dragon	5-7 days	25-30 days	75-85 days	15-20 cms.	45-60 cms.	25-30 cms.

Mix

Yellow

F1 Antirrhinum (Snapdragon)

Antirrhinum majus

Dwarf Dragon

The new "Dwarf Dragon" is distinct from other series by being the most day length neutral series in the market. Strong main stem, very good basal branching and available in a range of strong colors.





ANT331 White



ANT332 Yellow





ANT334 Peach

ANT335 Scarlet

ANT336 Red



ANT337 Rose Bicolor

ANT333

Sunglow



ANT338 Violet



ANT339 Burgundy Bicolor



ANT330 Mix

Series	Germination	Sowing to transplant	Transplant to 1st flower	Spike length	Plant height	Plant width
Dwarf Dragon	5-7 days	25-30 days	50-60 days	8-10 cms.	15-20 cms.	20-25 cms.

F1 Antirrhinum (Snapdragon)

Antirrhinum majus

Falling Dragon

A trailing snapdragon from seed, "Falling Dragon" is beautiful as a single color or as a mix of colors in hanging baskets, mixed containers or as a colorful ground cover.

- · Blooms under short daylength.
- Strong, flexible stems ship well and stand up in the garden.
- · Ideal for mixed containers.
- · Available only as multipellets.



ANT322 Orange




ANT323 White



ANT324 Deep Purple



ANT320 Mix



ANT325 Rose



ANT321 Yellow



ANT326 Red

F1 Antirrhinum (Snapdragon)

Antirrhinum majus

Double Dragon

"Double Dragon" is the first semi-double flower F1 hybrid dwarf Antirrhinum series on the market. "Double Dragon" is recommended for 10-12 cms. (4-5 inc.) pots and large containers. Its tolerance to hot and wet weather conditions results into an exceptional garden performance.



ANT351 Appleblossom



ANT352 Bronze Shades



ANT353 Peach



ANT354 Rose



ANT355 Violet



ANT356 White



ANT357 Yellow Shades



ANT350 Mix

General Information

Series	Germination	Sowing to transplant	Transplant to 1st flower	Flower size	Plant height	Plant width
Falling Dragon	5-7 days	30-35 days	70-75 days	2 cms.	10-15 cms.	25-30 cms.
Double Dragon		25-30 days	50-55 days	2-3 cms.	25-30 cms.	20-25 cms.

Page 5 : Antirrhinum





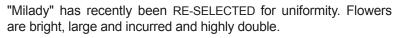







Aster
Callistephus chinensis

Milady





AST011 Scarlet



AST012 Deep Blue



AST013 Red Rose



AST014 Lilac



AST016 Rose



AST017 White

General Information

Germination : 4-8 days Sowing to transplant : 25-30 days Transplant to 1st flower : 50-55 days Flower size : 7-8 cms. Plant height : 10-15 cms. Plant width : 15-20 cms.



AST010 Mix











F1 Begonia
Begonia semperflorens

Bronze Adam

Begonia fibrous "Bronze Adam and Green Eve" produce natural beauty in the garden. Plants have a free flowering habit and recover fast after rain. Plants are uniform, compact and all colors flower at the same time.







BEG032 Pink Picotee



BEG033 Red



BEG034 Rose



BEG035 White



BEG036 Deep Pink



BEG031 Mix





BEG020 Mix



BEG022 Pink



BEG023 Red



BEG024 Rose



BEG026 White



BEG028 Bicolor



Series	Germination	Sowing to transplant	Transplant to 1st flower	Flower size	Plant height	Plant width
Adam & Eve	7-10 days	55-60 days	30-40 days	3-3.5 cms.	10-15 cms.	25-30 cms.

F1 Begonia Begonia Interspecific

Sumo Super

- Extra large flowers.
- Eye-catching in large pots & baskets.
- · Perfect for large landscape plantings.
- · Excellent in sun or shade.



** Super size++ / Super color / Super sales







BEG066 Red **Green Leaf**



BEG067 Rose **Bronze Leaf**



BEG068 Pink **Green Leaf**

F1 Begonia Begonia x hybrida

Dragon Wing

"Dragon Wing" was developed from tropical Begonia varieties. Grows well in heat and shade with vigorous growth and large bushy appearance. These Begonia produce beautifully large pots and hanging baskets. Seeds are pelleted for easy sowing.





BEG061 Pink

General Information

BEG060 Red

Series	Germination	Sowing to transplant	Transplant to 1st flower	Flower size	Plant height	Plant width
Super Sumo	5-10 days	50-55 days	55-65 days	4-5 cms.	30-50 cms.	30-40 cms.
Dragon Wing	7-10 days	50-55 days	55-65 days	4-5 cms.	30-40 cms.	35-45 cms.

F1 Begonia

Begonia boliviensis

ava

"Lava" have red, bright salmon and white colors. Their unique bell shaped flowers cover wing-shaped green leaves. Upright during production, followed by a cascading habit. This low-maintenance Begonia is ideal for hanging baskets, containers and mass plantings.

- · Available only as pelleted seed
- Drought and rain tolerant, thrives in full sun and shade; low maintenance.







BEG081 Red **BEG082 White**

BEG083 Bright Salmon

F1 Begonia Begonia truberhybrida Double Flora

- · Green leaves with large, fully double flowers.
- · Early lateral branches produce a full, mounded plant habit.
- · Dark leaves with a full color range.
- · Excellent field performance.
- · Good branching producing more flowers.







BEG040 Green Leaf Mix

General Information

Series	Germination	Sowing to transplant	Transplant to finish	Flower size	Plant height	Plant width
Lava	7-10 days	50-60 days	50-60 days	4-5 cms.	30-40 cms.	40-50 cms.
Double Flora	7-14 days	40-50 days	80-90 days	7.5-10 cms.	20-25 cms.	20-25 cms.

Page 9 : Begonia

Calendula

Calendula officinalis











A dwarf, early flowering Calendula. These plants are very free flowering and bushy and perform well in cool weather.











CAL010 Orange

CAL011 Yellow

CAL012 Light Yellow CAL013 Apricot

CAL001 Mix

General Information

Series	Germination	Sowing to transplant	Transplant to 1st flower	Flower size	Plant height	Plant width
Eclipse	3-5 days	25-30 days	30-35 days	8-10 cms.	20-25 cms.	25-30 cms.



Carnation Dianthus caryophyllus









"Lollipop" series has a robust habit and is suitable for landscape use. Colorful plants for growing in cool climates. Uniform plant habit and color.

- Genetically compact Carnation, this variety is suitable for cultivating in pots 10-15 cms.
- Stays compact, making application of PGR and pinching unnecessary.

CAR010 Mix











CAR011 CAR012 Scarlet

CAR014 Purple

CAR016 Orange Bicolor

CAR018 White

Series	Germination	Sowing to transplant	Transplant to 1st flower	Flower size	Plant height	Plant width
Lollipop	5-7 days	30-35 days	105-165 days	4-5 cms.	20-25 cms.	15-20 cms.











Cabbage Ornamental Brassica oleracea

agoya

- Excellent, colorful bedding plants requiring cool temperatures to initiate colored leaves.
- · Uniform plant habit and growth.
- · Responds well to PGR
- Grow in 10-15 cms. pots.



CAB020 Mix







CAB021 Red **CAB023 White** CAB024 Rose



Cabbage Ornamental Brassica oleracea

saka

Excellent ornamental plant for cool seasons. Wavy edged leaves with very tight uniform and compact heads.







CAB001 Mix **CAB061 White** CAB062 Pink CAB063 Red

Tip: To achieve bright colored centres plants require Day Temperature less than 20 °C and Night Temperature less than 13 °C

Series	Germination	Sowing to transplant	Transplant to 1st flower	Plant height	Plant width
Nagoya	3-5 days	20-25 days	40-55 days	25-30 cms.	20-25 cms.
Osaka	0-0 days	20 20 day3	40 33 days	25-00 0113.	20-20 0113.

Cabbage Ornamental Brassica oleracea

"Pigeon" series has a robust habit and is suitable for landscape use. The colorful plants should be grown in cool seasons. Uniform plant habit and color.







CAB003 White



CAB004 Pink



CAB005 Purple

General Information

Tip: To achieve bright colored centres plants require Day Temperature less than 20 °C and Night Temperature less than 13 °C

Series	Germination	Sowing to transplant	Transplant to 1st flower	Plant height	Plant width	
Pigeon	3-5 days	20-25 days	40-55 days	15-25 cms.	25-30 cms.	

Canna Canna generalis

Tropical











• Canna Tropical series is produced from seed and is extra dwarf.

Production time is fast.



CAN011 Bronze Scarlet



CAN012 Red

CAN015 White









CAN016 Yellow



General Information

Series	Germination	Sowing to transplant	Transplant to 1st flower	Plant height	Plant width
Tropical	12-15 days	50-55 days	55-60 days	60-75 cms.	35-40 cms.

Celosia Celosia cristata













- Attractive large flower heads in bright colors on robust plants with lush foliage.
- · Ideal item for hot summer gardens as well as pot use.







CEL061 Yellow



CEL062 Red



CEL063 Purple



CEL064 Orange

Celosia Celosia plumosa

- "Castle" is semi-dwarf in height, vigorous and has a self-branching habit.
- The long-lasting flowers easily withstand summer heat and drought.
- Excellent for landscaping, containers and gardens.



CEL310 Pink



CEL311 Scarlet



CEL312 Yellow



CEL313 Orange



CEL314 Mix

Celosia Celosia plumosa

Large, long plumes, with numerous basal branches. Suitable for large scale outdoor landscaping. Flower colour does not fade, even under high light conditions.



CEL380 Mix



CEL381 Red



CEL382 Gold



CEL383 Orange



CEL384 Yellow

Series	Germination	Sowing to transplant	Transplant to 1st flower	Flower size	Plant height	Plant width
Comb	8-10 days	20-25 days	30-35 days	15-20 cms.	30-40 cms.	20-25 cms.
Castle	3-5 days	20-25 days	25-30 days	20-25 cms.	30-35 cms.	20-25 cms.
Flame	3-5 days	20-25 days	30-35 days	20-25 cms.	30-35 cms.	25-30 cms.

Celosia Celosia plumosa

Century

Very large, long plumes, bright colors. Suitable for large scale outdoor cutflower production and landscaping.

- Extra early and easy to cultivate.
- Produces large plumes measuring 20 cms. in height on strong stems with sturdy branching.
- Suitable for cut-flowers, semi-tall flower-beds, and large containers.
- Can be used for commercial cut flowers with tight spacing culture.





CEL111 Fire



CEL112 Red



CEL113 Rose



CEL114 Yellow



CEL115 Apricot Brandy

Celosia Celosia plumosa

The most popular dwarf series. Plumes are plump, colors are bright and appealing in garden displays. All colors bloom uniformly. Suitable for pot and bedding culture.



CEL290 Cherry Red



CEL291 Scarlet



CEL292 Rose



CEL299 Mix



CEL293 Yellow





CEL295 Salmon Pink CEL296 Cream





CEL297 Orange

Series	Germination	Sowing to transplant	Transplant to 1st flower	Flower size	Plant height	Plant width
Century	7 10 days	lays 25-30 days	30-35 days	25-30 cms.	40-45 cms.	20-25 cms.
Kimono	7-10 days	25-50 days	30-40 days	15-20 cms.	15-20 cms.	20-25 cms.











F1 Cineraria


Cineraria senecio

Jester

"Jester" has a compact rounded plant habit and small leaves. Uniform blooms across the color range. Perfect for cool seasons.

General Information

Germination : 3-5 days Sowing to transplant : 25-30 days Transplant to 1st flower : 90-95 days : 4-5 Flower size cms. Plant height : 20-25 cms. Plant width : 30-35 cms.



CIN001 mix

F1 Cleome Cleome hassleriana Dynamite

Very attractive with bright flowers and uniform flowering habit. Extremely heat and rain tolerant.

General Information

Germination : 5-7 days Sowing to transplant : 20-25 days Transplant to 1st flower : 45-50 days Flower size : 10-15 cms. Plant height : 70-100 cms. Plant width : 20-25 cms.



CLE001 mix



CLE011 Blush



CLE012 Lavender



CLE013 Rose



CLE014 White













CalibrachoaCalibrachoa x hybrida

Shining Star

- "Shining Star" is well-suited to 10-15 cms. pots, hanging baskets and mixed combos.
- Bushy, trailing plants show off abundant, bright blooms.
- · Available in solid colors.

General Information

Germination : 5-7 days Sowing to transplant : 45-50 days Transplant to 1st flower : 65-70 days Flower size : 3-4 cms. Plant height : 20-30 cms. Plant width : 25-35 cms.





CLB002 Deep Pink



CLB003 White



CLB004 Yellow



CLB005 Strawberry Star



CLB006 Denim

Calibrachoa is a must-have in any garden. Featuring hundreds of colorful, small bell-shaped flowers with a trailing plant habit, it is perfect for use in hanging baskets and containers. Kabloom has medium vigour and will spread or trail 50 to 75 cm. Suitable for 10 cm pots upwards. An ideal premium container plant for both single and mixed combinations.



Series	Germination	Sowing to transplant	Transplant to ready to use	Plant high	Plant width
Kong	5-7 days	35-40 days	30-40 days	45-50 cms.	40-45 cms.



Coleus

Solenostemon scutellarioides

Wizard

General Information

Compact plants have very colorful, medium-size leaves. An excellent choice for shade plantings. "Wizard" also works well in indoor lifestyle plant programs. Low-maintenance, uniform and basal-branching plants. Ideal for bedding, baskets, containers and landscapes.

Series	Germination	Sowing to transplant	Transplant to ready to use	Plant high	Plant width
Wizard	5-7 days	25-30 days	40-45 days	25-30 cms.	25-30 cms.

Page 18 : Coleus















Little Bee

"Little Bee" cosmos with large flowers colorful flowers. Long and strong stems. Easy to grow the whole year round.

General Information

Germination : 3-5 days Transplant to 1st flower : 20-25 days Plant height : 25-45 cms. Plant width : 20-30 cms. Flower size : 4-8 cms.



COS100 Mix





COS102 Rose



COS103 Pink



COS104 White



COS105 Pink Blush

Cosmos *bipinnatus*

Double Sensation

"Semi-double" colorful flowers. Long and strong stems. Easy to grow the whole year round.



COS010 Mix

Cosmos bipinnatus

This series is a unique dwarf Cosmos with large flowers. Uniform and continuous flowering with high heat tolerance. Easy to grow the whole year round.



COS021 Carmine



COS022 Pink



COS024 White



COS025 Pink Blush



COS020 Mix

General Information

Series	Germination	Sowing to transplant	Transplant to 1st flower	Flower size	Plant height	Plant width
Double Sensation	2 E dovo	15 20 days	20.25 days	4 F ama	80-100 cms.	25-30 cms.
Sonata	3-5 days	15-20 days	20-25 days	4-5 cms.	45-50 cms.	25-30 CHS.

Page 20 : Cosmos

Cosmos Sulphureus Honey

The smallest of all Cosmos series. Very bright flowers supported on strong stems. Highly adaptable to a wide range of climates, this series has recently been RE-SELECTED and improved.







COS062 Orange



COS063 Yellow



COS064 Red



COS066 Lemon

Cosmos Sulphureus

Bright Lights

Single flowers with orange and yellow shades. Long and strong stems.



COS050 Bright Lights

General Information

Series	Germination	Sowing to transplant	Transplant to 1st flower	Flower size	Plant height	Plant width
Bright Lights	3-5 days	20-25 days	20-25 days	4-5 cms.	75-80 cms.	25-30 cms.
Honey	0-0 days	20 20 day3	20-20 day3	3-4 cms.	30-35 cms.	20-00 dili3.

Page 21 : Cosmos

Dahlia

Dahlia X hybrida

Early Bird

"Early Bird" is compact with a dwarf habit, dark foliage and semi to fully double flowers. Suitable for bedding, borders and pots.



DAH010 Mix











DahliaDahlia X hybrida

Figaro



"Figaro" is ideal for bedding borders as well as containers. Semi and fully double flowers with uniform flowering time on compact plants.

Dahlia

Dahlia X hybrida

Tender Heart

A bicolored Dahlia with early blooms and beautiful colors. The plant growth about 35 cms. tall. Dahlia flowers are attractive to bees and butterflies. "Tender Heart" has an extremely wide range of colors.



DAH070 Mix

Series	Germination	Sowing to transplant	Transplant to 1st flower	Flower size	Plant height	Plant width
Early Bird	3-5 days	25.40	25 40 days	-40 days 5-6 cms.	40-45 cms.	30-35cms.
Figaro		20-25 days	35-40 days		20-25 cms.	
Tender Heart			30-35 days		30-35 cms.	15-20 cms.













Dianthus

Dianthus chinensis x barbatus

Star

"Star" has been selected for heat tolerance and has a wide range of colors. Earlier blooming than "Telstar", "Star" matches well with other flowers in mixed containers.



DIA070

Mix

Early flowering series is good for use as an annual or biennial. "Star" offers the best colors of the original Ideal series. Well-suited to high-density pack and small pot programs for cool seasons.

General Information

Series	Germination	Sowing to transplant	Transplant to 1st flower	Flower size	Plant height	Plant width
Star	4-5 days	25-30 days	25-30 days	3-3.5 cms.	15-20 cms.	20-25 cms.

Deep Pink Center

DIA072

Dianthus

Dianthus chinensis x barbatus

Telstar

This popular variety with strong bushy plants is well adapted to tropical climates and always gives good garden performance.





- The series produces vibrant flowers on well-branched plants.
- "Telstar" was developed to have a high degree of resistance to Phytophthora and dam-ping-off pathogens, and is also resistant to heat

Series	Germination	Sowing to transplant	Transplant to 1st flower	Flower size	Plant height	Plant width
Telstar	4-5 days	25-30 days	25-30 days	2.5-3 cms.	15-20 cms.	15-20 cms.

Dianthus

Dianthus chinensis

Blaze
Dianthus chinensis

Large flowers on healthy and compact plants. "Blaze" has many colors.











DIA010 Red Pepermint



DIA011 Raspberry



DIA012 Strawberry



DIA361 Crimson



DIA363 Crimson Picotee



DIA364 Purple with White



DIA365 Red with White



DIA370 Mix



DIA366 Rose shade



DIA367 Scarlet




DIA369 White



DIA374 Lavender Picotee



DIA375 Crimson with White Pink



DIA376

Series	Germination	Sowing to transplant	Transplant to 1st flower	Flower size	Plant height	Plant width
Blaze	4-5 days	25-30 days	45-50 days	4-5 cms.	15-20 cms.	15-20 cms.



DIC001 Silver Fall (Dichondra argentea)

General Information

Germination : 4-5 days
Sowing to transplant : 35-40 days
Transplant to ready to use : 50-55 days
Plant high : 5-10 cms.
Plant width : 100-120 cms.

Tips: Grows best in warm and dry conditions. In hot climates "Emerald" should be grown in partial shade to avoid leaf burn.


















Dichondra

Dichondra repens, Dichondra argentea

"Dichondra" is heat and drought tolerant and should be grown in well drained soil or media. Pinching or PGR are not necessary. Growth is fast and covers ground or containers quickly. "Dichondra" can be used as either ground cover, in mixed pots or in hanging baskets.



DIC002 Emerald (Dichondra repens)











Dusty Miller

Cineraria maritima / Senecio cineraria

Silver white, velvety foliage on uniform plants. The striking leaves are superb for adding contrast and texture to beds, borders and mixed baskets.

General Information

Germination : 5-7 days
Sowing to transplant : 35-40 days
Transplant to ready to use : 35-40 days
Plant high : 20-30 cms.
Plant width : 25-30 cms.



DUS001 Silver Dust

"Silver Dust" has lacy and deeply cut, fringed, silver leaves with velvety foliage on uniform plants. The striking leaves are superb for adding contrast and texture to beds, borders and mixed baskets.



DUS005 New Look

Soft, oval, silvery white leaves with wooly hairs. "New Look" is one of the great all-purpose foliage fillers. Ideal for beds, borders and mixed baskets.















Day length has effect on plant height

Eucalyptus

Eucalyptus gunnii

Silver Dollar

Versatile, fragrant variety with multiple uses. Suitable for year-round greenhouse or outdoor production. "Silver Dollar" is also suited for cut flower foliage production and is often used in mixed bouquets.

General Information

Germination	: 4-5	days
Sowing to transplant	: 35-40	days
Transplant to ready to use	: 85-90	days
Plant high	: 50-60	cms.
Plant width	: 30-40	cms.



EUC008 Silver Dollar











Gaillardia Gaillardia x grandiflora Triton

"Daisy" like petals in Red, Gold and Yellow Shades. Continuous blooming. Flowers are very attractive to butterflies. Compact, eye-catching plants for borders and pots. Prefers full sun.



GAI000 Red Shade



GAI001 Sun



GAI002 Apricot

General Information

Germination : 5-7 days Sowing to transplant : 25-30 days Transplant to 1st flower : 60-70 days Flower size : 6-7 cms. Plant height : 20-25 cms. Plant width : 25-30 cms.

Features

- Flowers the first year without vernalization.
- Excellent branching habit.
- Unique flower color and masses of flowers.
- · Great impact in pots, mixed containers.

Page 27 : Eucalyptus & Gaillardia













GazaniaGazania rigens

New Day

Bred to deliver larger flowers, shorter peduncles and strong looking plants. "New Day" series is compact and easy to produce. Suitable for high density pack production.

General Information

Germination	: 5-7	days
Sowing to transplant	: 25-30	days
Transplant to 1st flower	: 25-30	days
Flower size	: 6-7	cms.
Plant height	: 10-15	cms.
Plant width	: 25-30	cms.



GAZ020 Mixture



GAZ021 Bronze



GAZ022 Pink Shades



GAZ023 Clear Orange



GAZ024 White



GAZ025 Yellow



GAZ026 Red Shades



GAZ027 Rose Stripe



GAZ028 Red Stripe

Gazania

Gazania rigens

Kiss

"Kiss" is very uniform and compact, so PGR are not required. Large, daisy-like flowers on top of short, sturdy stems with beautifully formed, mounding plants.

Germination	: 5-7	days
Sowing to transplant	: 25-30	days
Transplant to 1st flower	: 25-30	days
Flower size	: 6-7	cms.
Plant height	: 10-15	cms.
Plant width	: 25-30	cms.



GAZ004 Mix













GazaniaGazania rigens

Big Kiss

Extremely large flowers. Full, bushy plants fill large containers quickly. A unique, heat-loving product.

General Information

: 5-7 Germination days Sowing to transplant : 25-30 days Transplant to 1st flower : 25-30 days Flower size : 7.5-8.5 cms. : 10-15 Plant high cms. Plant width : 30-35 cms.

It's hard to believe that a plant this rugged can be so beautiful! Gazania is a well-known annual and perennial because of its extreme heat and drought tolerance. It also has exceptionally beautiful flowers that can stretch to 10 cms. across.



GAZ070 Mix

Yellow







GAZ071 Yellow Flame



GAZ072 White Flame



GAZ075 Red











Gerbera Gerbera james

Very popular as a pot plant with a dwarf and compact habit. Medium flower size with many flowers per plant. Colorful flowers appear above deep green foliage. This variety requires application of PGR to achieve compact plants.







GEB121 Semi Double Mix

General Information

Series	Germination	Sowing to transplant	Transplant to 1st flower	Flower size	Plant height	Plant width
Pride	5-7 days	35-40 days	45-50 days	8-10 cms.	20-30 cms.	20-25 cms.

Page 29 : Gazania & Gerbera











F1 Geranium Pelargonium x hortorum Ouantum

Geranium F1 "Quantum" has outstanding heat tolerance and is long flowering in regions with high temperatures. Star-shaped flowers are less prone to shattering therefore giving a great display of colour for much longer. With the added attraction of serrated foliage, this new variety really can add something new to your garden.





GER100 Mix







GER101 Light Pink

GER102 Red

GER103 Salmon

Geranium Pelargonium peltatum

Trailing type Ivy leaved Geranium. No pinching or PGR needed, naturally trailling and free flowering with excellent lateral branching.



General Information

GEB178 Twister Mix

Series	Germination	Sowing to transplant	Transplant to 1st flower	Flower size	Plant height	Plant width
Quantum	5-7 days	30-35 days	90-100 days	10-12 cms.	30-40 cms.	30-40cms.
Twister	4-5 days	20-25 days	70-80 days	10-12 cms.	25-30 cms.	25-30 cms.

Page 30 : Geranium













Gomphrena *Gomphrena globosa*

Gnome

A very compact type of Gomphrena, producing many flowers on a single plant. Excellent for hot climates.

- · Easy to grow in pots and packs even under hot conditions
- Flowers throughout the summer
- · No fading under strong sunshine in hot or cool climates

General Information

Germination : 4-5 days : 20-25 Sowing to transplant days Transplant to 1st flower : 40-45 days Flower size : 1-2 cms. Plant height : 20-25 cms. Plant width : 25-30 cms.







GOM031 White



GOM032 Rose Pink



Gloxinia

Sinningia speciosa

ouble Brocade

Dwarf and compact with small leaves. Suitable to grow the whole year round.

- 100% double flowering series
- · Compact series with small leaves for easy packing and shipping
- Recommended for 10-12 cm pot production







General Information

Germination : 8-10 days Sowing to transplant : 50-55 days Transplant to 1st flower : 80-85 days Flower size : 4-5 cms. Plant height : 15-20 cms. Plant width : 20-25 cms.



GLX003 Mix



GLX004 Red



GLX005 Blue&White



GLX006 Blue



GLX007 Red&White

Page 31 : Gloxinia & Gomphrena

Gypsophila *Gypsophila muralis*

n Bride

"Garden Bride" has masses of single flowers on each plant. Beautiful light pink colored flowers. Easy to grow the whole year round. Suitable for hanging baskets and mixed pots.



Gypsophila

Gypsophila muralis











Double flowered variety. Unique pink and deep rose colored flowers. Easy to grow the whole year round. Suitable for hanging baskets and mixed pots.





GYP004 Deep Rose

GYP005 **Pink**

General Information

Germination	Sowing to transplant	Transplant to 1st flower	Flower size	Plant height	Plant width
5-7 days	25-30 days	30-40 days	0.5 cms.	10-15 cms.	15-20 cms.

Hypoestes

Hypoestes phyllostachya

Excellent shipping tolerance and shelf life. Often grown as an indoor lifestyle plant, Hypoestes is also ideal for shaded garden beds.

Tips: High temperature with too much light will cause leaves to curl.













General Information

Germination : 3-5 days Sowing to transplant : 25-30 days Transplant to 1st flower : 30-35 days Plant height : 15-20 cms. Plant width : 15-20 cms.



HYP001 Pink



HYP002 White



HYP003 Rose



HYP004 Red

Page 32: Gypsophila & Hypoestes

Hibiscus *Hibiscus moscheutos*















New Moon

Hibiscus "New moon" is available in 3 distinct colors including the deepest red. "New Moon" is a truly eyecatching variety with real shelf appeal. It creates a naturally well branched plant, reaching 60 cms. wide feet which is ideal for large containers or for planting out directly in the garden. "New Moon" is a very heat tolerant variety and will enjoy a sunny spot in the garden. Hibiscus responds very well to PGR and with the correct programme will make a very saleable, bushy, flowering plant in as little as 14 weeks from sowing.



HIB040 Mix



HIB041 Deep Red

General Information

: 5-7	days
: 25-30	days
: 60-70	days
: 15-20	cms.
: 60-80	cms.
: 50-60	cms.
	: 25-30 : 60-70 : 15-20 : 60-80



HIB042 White



HIB043 Light Rose

Hibiscus

Hibiscus moscheutos

Disco Belle

All varieties have very good basal branching habits bearing numerous large sized flowers. Early flowering and excellent for growing the whole year round.



- True landscape item adding height to flower beds in warm climates
- Excellent patio plant in cool climates
- Ideal for perennial plant assortments.
- Scarified seed is offered to precipitate germination, making further treatment unnecessary
- Responsive to PGR.

General Information

Germination	: 5-7	days
Sowing to transplant	: 25-30	days
Transplant to 1st flower	: 60-65	days
Flower size	: 20-25	cms.
Plant height	: 60-70	cms.
Plant width	: 45-60	cms.

Tip: "Disco Belle" increasing daylength (14-16 hrs.) will promote early flowering













Helianthus

Solar Angel



HLS007 Solar Angel

Very compact, well branched plants produce lemon-yellow flowers with dark chocolate brown centers over very dark green leaves. Sets a large bloom on the central stalk, with several smaller flowers on side shoots.

HelianthusHelianthus annuus

Big Smile



HLS001 Big Smile

"Big Smile" is a popular Pot Helianthus with a large flowers on a compact plant.

- Ideal for spring to summer production, but can also be used for production any time of year with warm temperatures
- "Big Smile" is suitable for pots and containers, and is good for impulse sales at retail level.

General Information

Series	Germination	Sowing to transplant	Transplant to 1st flower	Flower size	Plant height	Plant width
Choco Sun	2-3 days	15-20 days	45-50 days	13-15 cms.	25-30 cms.	30-25 cms.
Big Smile		13-20 days	35-40 days	8-12 cms.	20-25 cms.	50-25 CITIS.

Hollyhock Alcea rosea annua











Spring Celebrities

A double to semi double dwarf Hollyhock with excellent basal branching. Flowers in the first year and will continue to flower for 3 months.

General Information

Germination : 3-5 days Sowing to transplant : 20-25 days Transplant to 1st flower : 130-150 days Spike length : 55-80 cms. Plant height : 100-150 cms. Plant width : 45-60 cms.



HOL010 Mix



"Summer" series is the standard type of Impatiens selected for warm growing conditions. "Summer" has a wide color range, is early and uniform blooming, growing well in shady conditions resulting in a strong













Impatiens *Impatiens walleriana*



IMP100 Mix



IMP104 Scarlet



IMP105 White



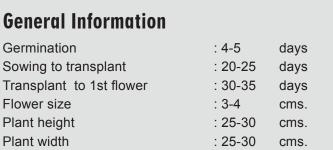
IMP107 Lilac



IMP108 Red



IMP111 Salmon





IMP116 Ruby



IMP117 Orange

Page 35 : Impatiens

Impatiens Summer

garden performance.

Germination

Flower size

Plant height

Plant width

Impatiens Impatiens walleriana Summer



IMP118 Violet



IMP120 Lipstick



IMP122 Punch



IMP123 Blue Pearl



IMP125 Pink




IMP136 Salmon Splash



IMP137 Red Starburst



IMP140 Violet Starburst



Impatiens *Impatiens walleriana*

ashmere

"Cashmere" brings to the market the great impact of consistently semi double blooms. "Cashmere's" spreading habit makes it well suited for hanging baskets. The fantastic colour range gives it superb point of sale appeal and makes it stand out in the landscape.



IMP083 Appleblossom



IMP081 Red

IMP084 Orange



IMP085 Orange Flash





IMP086 Bright Purple

IMP087 Coral Pink

Germination	: 4-5	days
Sowing to transplant	: 20-25	days
Transplant to 1st flower	: 30-40	days
Flower size	: 4	cms.
Plant height	: 25-30	cms.
Plant width	: 35-40	cms.









IMP352 Lavender


IMP353 Orange Bronze Leaf





IMP354 Pink

IMP362 Scarlet Bronze Leaf





IMP369 Lipstic

IMP370 Orchid



Germination : 5-7 days Sowing to transplant : 30-40 days Transplant to 1st flower : 45-50 days Flower size : 5-6 cms. Plant height : 25-35 cms. Plant width : 30-35 cms.





IMP371 Orange

IMP372 Red

Page 38 : Impatiens

Lavender

Lavandula angustifolia

















Bred for large-scale, first year flowering pot production. Excellent branching to fill the pot quickly and finish with large, dense flower spikes and very strong stems. High tolerance to foliar diseaes.







LAV012 Purple

LAV014 Snow

LAV016 Pink

General Information

Series	Germination	Sowing to transplant	Transplant to 1st flower	Plant height	Plant width
Wonderland	15-20 days	40-50 days	75-110 days	30-35 cms.	25-30 cms.


Lavender Lavandula stoechas

Spanish

- Compact to medium habit with good branching and uniformity
- Flowers profusely almost covering the plant.
- · Long-flowering and self-cleaning

General Information

Germination : 15-20 days
Sowing to transplant : 40-50 days
Transplant to 1st flower : 90-120 days
Plant height : 25-30 cms.
Plant width : 25-30 cms.



LAV004 Pink Lavender









"AmeriSeed Marigolds"

Flowers with a "Rich Golden History in Asia"

Marigolds have been a part of
Asian life for the last 50 years.
























Marigold F1 Tagetes erecta Little Ducks



The most compact, natural dwarf Marigolds available today. Tidy plants with outstanding, fully double bright flowers. Flowers sit on top of dark green foliage.

"Little Ducks" have tube shaped, tightly clustered petals and are suitable for pots, beds and mass plantings. "Extremely heat tolerant".

General Information

Germination : 3-5 days Sowing to transplant : 15-20 days Transplant to 1st flower : 20-25 days Flower size : 6-7 cms. : 15-25 Plant height cms. Plant width : 15-20 cms.



MAR351 Yellow





A natural, semi-dwarf variety with huge double flowers. "Big Ducks" are beauties on their own or grouped in large pots, beds and landscape. The flowering plants offer a spectacular "Carpet-Like" view. "Big Ducks" are extremely heat tolerant.

General Information

Germination	: 3-5	days
Sowing to transplant	: 15-20	days
Transplant to 1st flower	: 30-35	days
Flower size	: 7-8	cms.
Plant height	: 30-40	cms.
Plant width	: 25-30	cms.









MAR346 Yellow MAR347 Orange MAR348 Gold

Page 42 : Marigold

Marigold Talshan Tagetes erecta

- · Aggressive side branching that fill packs quickly.
- · Large flowers hold their doubleness and shed water well.
- Good tolerance to overhead watering promoting a longer shelf life.







MAR021 Yellow



MAR022 Gold



MAR023 Orange

Marigold Tagetes erecta

Inca II

Good branching performance, compact, early flowering-even under long days. Provides fast and reliable flowering to meet the demand for large color containers. Also suitable for bedding and landscapes.



MAR050 Mix



MAR051 Yellow



MAR052 Gold



MAR053 Orange



MAR054 Primrose

Marigold Tagetes erecta Ceberg

The only F1 White Marigold variety. Firm flowers with a high percentage of fully double blooms. Outstandingly compact with deep green foliage. Heat will decrease the percentage of fully double flowers.

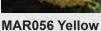


MAR079 Iceberg

Marigold Antigua Tagetes erecta

"Antigua" is uniform and continuous flowering. Flowers are compact with deep green foliage. Flowers are initiated fast. Producing mounded plants that shine in landscape plantings.

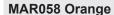






MAR057 Primrose







MAR059 Mix

Series	Germination	Sowing to transplant	Transplant to 1st flower	Flower size	Plant high	Plant width
Taishan		15-20 days	30-35 days	7-8 cms.	30-40 cms.	25-30 cms.
Inca	3-5 days		30-40 days	7-8 cms.	50-70 cms.	30-40 cms.
Iceberg	5-5 days		50-60 days	6-7 cms.	20-30 cms.	25-30 cms.
Antigua			45-55 days	7-8 cms.	25-35 cms.	20 00 0113.

Marigold F1 Tagetes erecta



















"Bali" is bred and tested under tropical conditions. Excellent for cut flower production with high yields. Has been known to produce over 100 flowers per plant. Plants are strongly branched and will not fall over during heavy rain. Flowers are round and firm. Heat loving and disease tolerant.




Flower size	Plant height		Plant width		Transplant to first flower	
	Long days	Short days	Long days	Short days	Long days	Short days
8 - 10 cm.	60 - 80 cms.	25 - 30 cms.	55 - 60 cms.	25 - 30 cms.	70 - 80 days	50 - 55 days



MAR343 Orange

Flower size	Plant height		Plant width		Transplant to first flower	
	Long days	Short days	Long days	Short days	Long days	Short days
8 - 10 cms.	80 - 100 cms.	45 - 50 cms.	65 - 70 cms.	45 - 50 cms.	60 - 65 days	50 - 55 days



MAR302 Orange



Bred under hot and humid conditions. Extremely strong and stiff stems producing large and bushy plants. Very suitable for cut flower vase and bouquet production. Plants produce many firm large flowers. Suitable for garland production. Heat loving and disease tolerant.

Growing Information

Flower size : 8-10 cm. / 3-4 in.

Transplant to 1st flower long days : 65-70 days

Transplant to 1st flower short days : 60-65 days

Plant height long days : 80-100 cm.

Plant height short days : 55-60 cm.

Plant width long days : 55-60 cm.

Plant width short days : 45-50 cm.



MAR301 Creamy Yellow



MAR338 Yellow

Marigold F1

Tagetes erecta



Large and firm flowers with a long shelf life. Beautiful uniform flower shape. Continuous flowering in the field. "Jedi " is tolerant to soil born diseases including fusarium.

Excellent adaptability to a wide range of climates.

Growing Information

Flower size : 10-12 cm.

Transplant to 1st flower long days : 70-80 days

Transplant to 1st flower short days : 65-70 days

Plant height long days : 140-150 cm. / 55-60 in.

Plant height short days : 80-100 cm. / 31-40 in.

Plant width long days : 75-80 cm. / 29-31 in.

Plant width short days : 55-60 cm. / 22-23 in.



MAR063 Jedi Gold



MAR066 Jedi Yellow



MAR064 Jedi Orange



- ♠ Firm, ball shaped flowers
- ♦ Deepest gold color
- ♠ Extra long flower stems
- ♦ Thick flower petals
- ♦ Excellent for short day production (day length 10-12 hours)
- Very long transportation and shelf life.
- Heat loving and disease tolerant.







General Information

10 - 12 cm.

Flower size	Plant height		Plant width		Transplant to first flower	
	Long days	Short days	Long days	Short days	Long days	Short days

100 - 120 cms. 80 - 90 cms. 55 - 60 cms. 45 - 50 cms.

MAR889 Yellow

65 - 70 days

55 - 60 days

Marigold Tagetes erecta

Oriental

- "Oriental" Series produces vivid deep gold, gold & yellow flowers.
 Firm, ball shaped flowers with strong stems.
- Good to grow all year roundContinuous flowering
- Heat loving and disease tolerant.



MAR333 Deep Gold






MAR332 Yellow

General Information

Flower size	Plant height		Plant width		Transplant to first flower	
1 10WC1 3120	Long days	Short days	Long days	Short days	Long days	Short days
10 - 13 cm.	80- 100 cms.	45 - 50 cms.	55 - 60 cms.	25 - 30 cms.	65 - 70 days	55 - 60 days

Page 49 : Marigold







MAR191 Fire

MAR192 Flame





MAR193 Gold

MAR194 Harmony





MAR195 Orange

MAR196 Spry





MAR197 Yellow

MAR190 Mix

Yes, you can fire up your Marigold sales!

Say hello to "Hot Pak", the first French Marigold series bred to bloom all Summer long, even in the highest temperatures and humidity. Developed IN the heat FOR the heat, these perfectly matched plants stay compact and keep on flowering without stretching or falling open.

- Hot Pak extends the marigold season in areas with high temperatures and high humidity.
- A French Marigold series with all the key colours, genetically matched.
- · Ideal for pack programs and landscapes.




French Marigold Tagetes patula

Lucifer

Medium sized "Crested" flowers. The most heat tolerant French Marigold. Continuous flowering.





French Marigold Tagetes patula

nt Lucifer



"Giant Lucifer" has a larger flower than Lucifer, and is more vigorous. Suitable for spring and autumn planting.



MAR160 Bee

MAR161 Deep Orange MAR119 Mix

French Marigold Tagetes patula Royal

Large sized "Anemone" flowers. Uniform and rich color. Strong plant habit with long garden life.



Page 52 : Marigold















Melampodium

Melampodium paludosum

"Show Star" is uniform with small bright yellow flowers. A most vigorous veriety.

General Information

Germination : 3-5 days Sowing to transplant : 25-30 days Transplant to 1st flower : 40-45 days Flower size : 2-2.5 cms. Plant height : 25-30 cms. Plant width : 25-30 cms.



MEL001 Show Star















Millet Ornamental Pennisetum glaucum



An ornamental plant with deep purple foliage, stems and flower plumes. A striking backdrop plant and excellent choice for mass planting, large mixed containers and borders. Also makes a good cut flower.

Tips: We recommend sowing seed into final beds or containers.

General Information

Germination days Sowing to transplant : 20-25 days Transplant to ready to use : 50-55 days Spike length : 20-25 cms. Plant height : 120-150 cms. Plant width : 20-30 cms.







Osteospermum Passion
Osteospermum ecklonis



- "Passion" is a heavily-branched, compact and bushy variety which does not need pinching.
- Unlike the vegetative varieties, seed-raised Passion series retains its compact habit.

Tip : Providing a night-cold treatment (10-13 °C) will increase flower buds

General Information

Germination : 4-5 days Sowing to transplant : 20-25 days Transplant to 1st flower 65-75 days Flower size 6-7 cms. Plant height : 15-25 cms. : 25-30 Plant width cms.

















Pansy

Viola x wittrockiana

Smile

Medium flower sized Pansies with 15 attractive colors that will be sure to put a smile on your face. A compact and bushy plant habit, early flowering and continuous blooming with peduncles that do not stretch.



PAN208 Rose Blotch



PAN210 Red Blotch



PAN255 Orange



PAN256 Rose Wing



PAN272 White Blotch



PAN275 Purple



PAN276 Red Wing



PAN278 Beaconsfield



PAN279 Blue Blotch



PAN281 True Blue



PAN282 Primrose



PAN283 White



PAN284 Yellow



PAN285 Yellow Blotch

Page 54: Pansy & Viola



A real trailing Pansy from seed with true winter flowering performance. The low spreading habit is ideal for use in late summer production. This day-neutral species ensures greater color even though the winter months.



General Information

Series	Germination	Sowing to transplant	Transplant to 1st flower	Flower size	Plant height	Plant width
Smile			40-50 days	7-8 cms.	20-25 cms.	15-20 cms.
Free Fall	4-5 days 25-30 days	35-45 days	2.5-3.5 cms.	12-15 cms.	20-25 cms.	

Page 55 : Pansy & Viola



Viola

Viola cornuta

Baby Face

Small sized flowers with great outdoor performance. Can be used in pots, bedding or landscapes. Many flowers per plant with a continuous flowering habit. "Baby Face" does not stretch under warm conditions. Violas are usually more heat tolerant than Pansies.



VIO010 Blueberry Frost Mixture



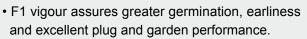
VIO120 Harvest Mixture



VIO130 Jump up Mixture



VIO200 Mix



- Early-blooming plants remain compact in both hot and cold climates.
- Free-flowering plants perform across a wide range of climatic conditions and have excellent overwintering.
- Includes a wide range of clear colours, which allow landscapers to produce custom mixes.

General Information

Germination : 4-5 days Sowing to transplant : 25-30 days Transplant to 1st flower : 30-40 days Flower size : 2-3 cms. Plant height : 10-15 cms. Plant width : 8-10 cms.









HOTUNIA "RADIANCE" is the first Mounding Petunia F1 to be bred and produced under Tropical, Hot & Humid conditions.

A Heat Lover with good disease tolerant.













Mounding Petunias F1

HOTUNIA "RADIANCE" has a mounding plant habit with large flowers in 11 colors.

Heat loving and disease tolerant

General Information

: 5-6	days
: 25-30	days
: 40-45	days
: 35-40	days
: 2-3 in.	(6-7 cm.)
: 6-8 in.	(15-20 cm.)
: 2.5-3 ft.	(75-90 cm.)
	: 25-30 : 40-45 : 35-40 : 2-3 in. : 6-8 in.



PET150 Mix



Petunia-Trailing *Petunia x hybrida*

Mini Spready

Extremely prolific with petite flowers. Fast flowering and strong branching, filling baskets quickly. Best for containers.







PET111 White

PET112 Coral Red

PET113 Rose







PET114 Pink

PET115 Pink Vein

PET116 Red







Blue Shades

PET118 Deep Purple

PET120 Mix

Petunia-Trailing Petunia x hybrida

General Information

General Information

Sowing to transplant

Transplant to 1st flower

: 4-5

: 40-45

: 35-40

: 20-25

: 40-55

: 4-5

days

days

days

cms.

cms.

cms.

Germination

Flower size

Plant height

Plant width

Spready II

"Spready II" is an exciting choice for landscapes and ground cover as well as baskets and patios. Masses of flowers form along the entire length of each branch. "Spready II Petunias" are more Botrytistolerant than most Petunias and stand up well to both hot and cool conditions.





PET191 Pearl

PET192 Lavender





PET194 Purple

PET195 Pink

Series	Germination	Sowing to transplant	Transplant to 1st flower	Flower size	Plant height	Plant width
Spready II	4-5 days	35-40 days	50-60 days	5-6 cms.	10-15 cms.	55-65 cms.

Page 59 : Petunia



Petunia-Grandiflora

Petunia x hybrida

Jumbo Series

"Jumbo" is very early flowering with large blooms, setting it apart from the competition. "Jumbo" has a naturally compact habit and uniform finishing across an outstanding color range and is the best series of standard Grandiflora Petunia.



PET019 Neon Rose



PET020 Rose



PET022 Light Pink



PET025 Blue



PET026 Sky Blue



PET027 Burgundy

PET032 Pink



PET030 Red





PET035



PET023

General Information

Series	Germination	Sowing to transplant	Transplant to 1st flower	Flower size	Plant height	Plant width
Jumbo	4-5 days	25-30 days	25-30 days	5.5-6.5 cms.	10-20 cms.	25-30 cms.

Page 60: Petunia

Petunia-GrandifloraPetunia x hybrida

Jumbo Vein

The best selling and only full series of veined Grandiflora Petunias available. Early blooming and dependable with high-quality pack habit.





PET056



displayed in garden beds.



White picotee edged flowers provide striking contrast to

the inner color of each flowers. Eye catching when

Petunia-Grandiflora
Petunia x hybrida

Jumbo Frost



Pink Vein

Fire Frost

Velvet Frost

PET081

Blue Frost

PET082

PET057 Light Pink Vein



PET085 Red Frost

PET087 Burgundy Frost







PET089 Mix

PET059

Blue Vein

PET063 Orchid Vein

PET060 Mix Vein


Petunia-Grandiflora

Petunia x hybrida

Attractive with white stars, lower temperatures will induce larger white stars. Performs well in packs and landscapes.







PET070 Mix Star

PET073 Crimson Star

PET074 Rose Star

Series	Germination	Sowing to transplant	Transplant to 1st flower	Flower size	Plant height	Plant width
Jumbo Vein	4-5 days			7-8 cms.	10-20 cms.	30-40 cms.
Jumbo Frost		25-30 days	30-35 days	0.0.5	15-25 cms.	
Jumbo Star				8-9 cms.	20-25 cms.	



Petunia-Grandiflora

Petunia x hybrida

Grandis

The early flowering, naturally dwarf "Grandis" series combines huge flowers with a unique genetically dwarf plant habit. No PGR needed.

General Information

Germination : 4-5 days Sowing to transplant : 25-30 days Transplant to 1st flower : 30-35 days Flower size : 8-9 cms. Plant height : 15-25 cms. Plant width : 25-30 cms.







PET201 Blue

PET202 Rose

PET203 Deep Purple







PET204 Purple

PET205 Violet

PET206 Salmon







PET207 White

PET208 Burgundy

PET209 Peach







PET219 Plum

PET233 Pink Morn







PET235 Red Vein

PET236 Rose Morn

PET237 Rose Vein







PET238 Salmon Morn PET239 Sweet Pink

PET200 Mix











Phlox

Phlox drummondii

21st Century

This versatile F1 series maintains a compact growth habit across a wide range of conditions. Vigorous lateral branching produces full, mounded plants with strong flower power. These easy-to-grow plants are day length neutral.

General Information

Germination : 4-5 days Sowing to transplant : 25-30 days Transplant to 1st flower : 40-45 days Flower size : 2-2.5 cms. Plant height : 20-25 cms. Plant width : 25-30 cms.





PHL040 Mix



PHL044 Scarlet





PHL046 Blue

PHL048 Crimson



PHL049 White













Portulaca

Portulaca grandiflora

- Uniform plant habit and earliness
- Keeps flowering from morning to sunset







POR005 Mix POR020 Mix

General Information Tip: Do not let plugs get root bound.

Series	Germination	Sowing to transplant	Transplant to 1st flower	Spike length	Plant height	Plant width
Happy Trails	4-5 days	20 25 days	40-45 days	3-4 cms.	15-20 cms.	30-35 cms.
Daylight		30-35 days	20-25 days		20-30 cms.	25-30 cms.

Ranunculus Ranunculus asiaticus













oomingdale

- · Early flowering
- · Less stretching
- · Good basal branching
- · Large, round shaped foliage can cover pot easily

General Information

Germination : 15-20 days Sowing to transplant : 45-50 days Transplant to 1st flower : 95-100 days Flower size : 7-8 cms. Plant height : 20-25 cms. Plant width : 20-25 cms.



Page 64: Portulaca, Ranunculus



Salvia Salvia splendens

Solar

with excellent outdoor bedding and garden performance. "Solar Red" is very strong and does not easily fade under hot conditions.

The <u>deep flower color</u> is complemented by dark green foliage. The plants produce many compact spikes and do not stretch under hot conditions.

SAL001 Red

Series	Germination	Sowing to transplant	Transplant to 1st flower	Spike length	Plant height	Plant width
Solar	4-5 days	20-25 days	35-45 days	12-15 cms.	25-30 cms.	25-30 cms.







SAL005 Red

SAL000 Red

Salvia Salvia splendens

esert Red

<u>Superior basal branching</u> and <u>bright red flower</u> <u>spikes</u> on dark green leaves.

Salvia Salvia splendens

A Vigorous Red Salvia suitable for landscaping. "Oasis" is the <u>tallest Salvia</u> Splendens.

General Information

Series	Germination	Sowing to transplant	Transplant to 1st flower	Spike length	Plant height	Plant width
Desert Red	4-5 days	20-25 days	35-45 days	12-15 cms.	20-30 cms.	20-25 cms.
Oasis			45-55 days	15-20 cms.	30-35 cms.	25-30 cms.

Page 66 : Salvia







SAL033 Purple

SAL034 Salmon





SAL036 Red & White

SAL039 Rose





SAL009 Red

SAL040 White

SAL046 Lavender

SalviaSalvia Bicolor

Selected especially for Asia, this Salvia has a wide range of colors from solids to bicolors. "Spiky" is recommended for cooler climates as the spike will last longer with a deeper color. Plants are uniform, early and flower continuously.

· Dense spikes and dark green foliage hold their colour all season.



SAL010 Mix

General Information

Series	Germination	Sowing to transplant	Transplant to 1st flower	Spike length	Plant height	Plant width
Spiky	4-5 days	20-25 days	45-55 days	15-20 cms.	30-35 cms.	30-35 cms.

Page 67 : Salvia

Salvia Salvia Farinacea

Victoria

A very attractive and uniform type of Salvia that is early to flower on compact plants. Heat and rain tolerant.









SAL050 Blue


SAL063 Bicolour

SAL064 White

SAL112 Rhea Blue

General Information

Series	Germination	Sowing to transplant	Transplant to 1st flower	Spike length	Plant height	Plant width
Victoria	4-5 days	20-25 days	35-40 days	10-12 cms.	40-45 cms.	20-25 cms.



STO690 Mix













Stock *Matthiola incana*

Imbrella

Very well-branched, dwarf plants have highly perfume, brightly colored blooms.

General Information

Germination days : 3-5 Sowing to transplant : 20-25 days Transplant to 1st flower : 40-55 days Spike length : 15-20 cms. Plant height : 25-35 cms. Plant width : 15-20 cms.

Page 68 : Salvia



Torenia *Torenia fournieri*











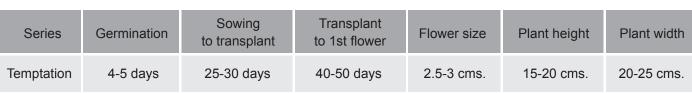




Temptation

This new compact series is more manageable on the bench and offers the fullest complement of the most vivid colors. Advantages include, extreme heat and humidity tolerance, exotic apperance in small garden settings and perfect suitability for mixed combos and color bowls.

- Compact series offers the fullest complement of the most vivid colours.
- A compact Torenia.
- Superior performance in extreme heat and humidity





TOR037 Blue&White













Verbena

Verbena bonariensis

Probence

- Easy to grow
- Long flowering time
- Heat and rain tolerant
- Amazing flower power
- Bright lavender-purple flower spikes
- · Blooming from mid-summer until late autumn

General Information

Germination : 15-20 days Sowing to transplant : 30-35 days Transplant to 1st flower : 35-40 days Flower size : 3-4 cms. Plant height : 100-120 cms. Plant width : 30-35 cms.



VER011 Probence

Verbena *Verbena bonariensis*

Serenity

Dainty branches with a spreading ground cover habit. Masses of delightful little flowers of intense violet blue.



VER020 Mix

General Information

Series	Germination	Sowing to transplant	Transplant to 1st flower	Flower size	Plant height	Plant width
Serenity	5-7 days	25-30 days	40-50 days	1-2 cms.	20-30 cms.	30-35 cms.

Page 70 : Verbena





VER031 Red





VER032 White

VER034 Blue with Eye





VER036 Burgundy with Eye

VER039 Lavender



Strong garden performance, with good uniformity and proven mildew tolerance. The spreading mounded plants display huge umbels of large, beautiful florets.

Excellent for bedding, hanging baskets and mixed plantings.





VER041 Pink

VER044 Red with Eye





VER047 VER048 Purple Violet with Eye

General Information

Germination : 5-7 days Sowing to transplant : 25-30 days Transplant to 1st flower : 45-50 days Flower size : 1.5-2 cms. Plant height : 12-15 cms. Plant width : 20-25 cms.

Page 71 : Verbena



Vinca Catharanthus roseus

A native to Madagascar, Vinca is well-known to Asian people and is extremly heat and drought tolerant.



Vinca "MEGA BLOOM" is the largest flowered F1 Vinca from seed.

Bred in South East Asia under tropical conditions.

"MEGA BLOOM" is exceptionally Heat, Rain and Phytophthora Tolerant

V















General Information

Germination : 5-6 days Sowing to transplant : 25-30 days Transplant to 1st flower : 40-45 days Flower size : 7-8 cms. Plant height : 20-25 cms. Plant width : 25-30 cms.

















VIN504 Pink



VIN505 Grape



VIN506 Orchid Halo



VIN507 Pink Halo



VIN508 Purple



VIN509 Peach Pink



VIN510 Burgundy with Eye



VIN511 Strawberry



VIN512 Icy Pink



VIN513 Lavender



VIN514 White



VIN515 Polka Dot



VIN516 Dark Red







VIN048 Lilac



VIN054 Rose with Eye



VIN061 Apricot



VIN074 Punch



VIN060 Mix

Vinca Tropic

With its wide range of colors and compact bush habit, "Tropic" has been the choice for most growers in Asia. "Tropic" is highly recommended for regions with warm climates and lowland growing areas. "Tropic" is early flowering. A true winner suitable for bedding and landscapes.









VIN077 Peppermint

Vinca Catharanthus roseus Tropic

- Outstanding in hot, dry and sunny conditions but also tolerant to cool & wet.
- Very floriferous and well branched plants with bright, overlapping flowers.
- Plants are fully rounded and do not show gaps during heat.

Series	Germination	Sowing to transplant	Transplant to 1st flower	Flower size	Plant height	Plant width
Tropic	4-5 days	25-30 days	25-30 days	3.5-4.5 cms.	15-20 cms.	20-25 cms.









VIN010 Hot Rose



VIN011 Peach Pink



VIN013 Strawberry Red



VIN016 Dark Red



VIN017 Red



lediterranean


A very popular series of trailing Vinca. The lush, free-flowering plants bloom early with an extensive color range. Outstanding in sunny, hot and dry conditions. "Mediterranean" has vigorous basal branching and big, high-impact blooms with overlapping petals.

- The only full series of trailing vinca offering a true red.
- Mediterranean varieties fill in fast with terrific coverage.
- Low water requirement.



VIN006 Mix

Series	Germination	Sowing to transplant	Transplant to 1st flower	Flower size	Plant height	Plant width
Mediterranean	4-5 days	25-30 days	30-35 days	4.5-5.5 cms.	8-10 cms.	30-50 cms.



Zinnia

Zinnias originally came from South America but have been traditionally grown in Asia for many years. Breeding and selection has resulted in superior performance and bright colors.



Fahrenheit



Moonlight





Dreamland



Page 78 : Zinnia















Zinniq Zinnia marylandica

Fahrenheit

A spreading habit with vigorous plants. Excellent tolerance to Downy Mildew and other diseases. Good heat resistance







ZIN265 Golden



ZIN071 Hot Cherry



ZIN072 Fire



ZIN078 White



ZIN079 Yellow



ZIN075 Mix

Series	Germination	Sowing to transplant	Transplant to 1st flower	Flower size	Plant height	Plant width
Fahrenheit	3-5 days	15-20 days	10-15 days	3.5-4 cms.	10-15 cms.	10-15 cms.

Zinnia Zinnia marylandica Fahrenheit Double

"Fahrenheit Double" has attractive double flowered petals. Plants have high disease tolerance making this variety easy to cultivate.

- Award-winning, all-season performance in beds and containers.
- Outstanding disease tolerance with low water needs.



Zinnia Zinnia angustifolia

oonlight

Spreading habit ideally suited as a ground cover. Attractive 'Star' shaped flowers. Well adapted to all climates.



ZIN050 Gold











ZIN053 Mix

General Information

Series	Germination	Sowing to transplant	Transplant to 1st flower	Flower size	Plant height	Plant width
Fahrenheit Double	3-5 days	15-20 days	45-50 days	3.5-4 cms.	30-35 cms.	30-35 cms.
Moonlight		10 20 days	15-25 days	3-5 cms.	35-30 cms.	20-25 cms.

Page 80 : Zinnia



- Our "AmeriSeed" special Zinnia breeding program developed "Holi" with exceptional heat & disease tolerant.
- "Holi" has fully double flowers and is outstanding as a container or bedding plant. A must grow variety!



Expert's Comments:

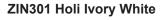
"Vibrant red bloom, double flower, and uniform dwarf compact habit make it a great addition to the landscape"

"It was in good bloom even after the extreme heat wave we had and held up well all season"

"The color and longevity of the bloom make it perfect for cut flowers"

"Loved this plant, color is gorgeous and perfect compact form for mass planting"







ZIN302 Holi Yellow



ZIN303 Holi Pink



ZIN304 Holi Orange



ZIN300 Holi Mix

Series	Germination	Sowing to transplant	Transplant to 1st flower	Flower size	Plant height	Plant width
Holi	5-6 days	20-25 days	40-45 days	7-8 cms.	15-20 cms.	20-25 cms.

F1 Zinnia Dreamland Zinnia elegans

"Dreamland" is a well known F1 Hybrid Zinnia. Flowers are large with bright colors on dwarf plants. Wide adaptability to all climates.

- Early, large dahlia-flowered type providing a great color show both in containers and in the garden
- · Excellent choice for pot and pack sales, with great consumer appeal



ZIN120 Mix

Zinnia Queer Zinnia elegans

Exceptionally large, double flowers with a compact plant habit. "Queen Series" has a wide range of colors and a continuous flowering habit. Plants are strong and sturdy, making this variety eminently. making this variety eminently suitable for transportation.



ZIN160 Mix









ZIN165 Pink



ZIN167 Salmon ZIN168 Yellow

General Information

Series	Germination	Sowing to transplant	Transplant to 1st flower	Flower size	Plant height	Plant width
Dreamland	2 5 days	15 20 days	25 20 days	9-10 cms.	25-30 cms.	25-30 cms.
Queen	3-5 days	15-20 days	25-30 days	9-10 CHIS.	25-30 CHIS.	20-30 CHS.

Page 83 : Zinnia

ZIN127 Yellow







Lettuce **Hot Springs**







General Information


Germination : 7-10 days Sowing to transplant : 20-25 days Transplant to ready to use : 30-40 days Plant height : 10-15 cms. : 15-20 Plant width cms.

Lettuce

Lactuca sativa

Hot Springs Green Oak

Tender, serated light-green leaved lettuce with heat tolerance. Harvest 45-50 days (Short daylength), 55-60 days (Long daylength). from transplanting.



LET022 Green Oak

Lettuce Lactuca sativa **Hot Springs Red Oak**

Tender, crinkle-curly red leaved lettuce with heat tolerance. Hervest 45-50 days (Short daylength), 55-60 days (Long daylength), from transplanting.



LET021 Red Oak



LET023 Iceberg

Lettuce Lactuca sativa

Hot Springs Iceberg

Tender with firm, crisp light-green leaves and heat tolerance. Harvest 45-65 days (Short day length), 65-75 days (Long daylength) from transplanting.





LET024 Frilly Iceberg

Lettuce

Hot Springs Frilly Iceberg

Tender frilly light-green leaves with great heat tolerance. Harvest 50-55 days (Short daylength), 60-65 days (Long daylength) from transplanting.



LET025 Cos



LET026 MIni Cos

Lettuce Lactuca sativa

Hot Springs Cos

Light-green long firm leaves with a tender tube shaped head. Good heat tolerance. Harvest 50-55 days (Short daylength), 60-65 days (Long daylength) from transplanting.

Lettuce Lactuca sativa

Hot Springs Mini Cos

Light-green, long firm leaves with a tender tube shaped head. Good heat tolerance. Harvest 45-50 days (Short daylength), 55-60 days (Long daylength) from transplanting.

Lettuce Lactuca sativa

Hot Springs Butterhead

Tender, yet firm, curvy light-green butterhead lettuce. Superior heat tolerance. Harvest 55-60 days (Short daylength), 65-70 days (Long day length) from transplanting.



Lettuce

Lactuca sativa

Hot Springs Red Coral

Red-purple tightly crinkled leaves. Coral lettuce has soft leaves that are delicate to the touch. Fantastic heat tolerance. Harvest 40-45 days (Short daylength), 50-55 days (Long daylength) from transplanting.



LET028 Red Coral



Lettuce Lactuca sativa

Hot Springs Baby Red Coral

Coral lettuce with red - purple long crinkly leaves. Super heat tolerance.

Harvest 35-40 days (Short daylength), 45-50 days (Long daylength) from transplanting.

LET029 Baby Red Coral

Chilli Pepper Capsicum annuum









emon Red

"Demon Red" is a superb, prolific, high yielding ornamental edible pepper with excellent uniformity. Fruit color is initially green turning to deep red at maturity. Flesh is very thin.

General Information

Germination : 5-7 days : 25-30 Sowing to transplant days Transplant to ready to use : 55-60 days Plant height : 15-20 cms. Plant width : 15-20 cms.




PEP100 Chaw Red



PEP000 Demon Red

Chilli Pepper Chaw Capsicum annuum

Vigorous plant with very high yields. It is a compact plant excellent for home garden use. Fresh fruits are green but turning red when mature.















Aster Callistephus chinensis

owder Puff

A special selection of "Powder Puff" types producing an upright and well branched plant with fully double flowers.

General Information

Germination	: 4-8	days
Sowing to transplanting	: 25-30	days
Transplanting to 1st flower	: 95-100	days
Flower size	: 5-7	cms.
Plant height	: 60-65	cms.
Plant width	: 20-25	cms.





AST020 Mix

Aster

Callistephus chinensis

"Fruity" is more tolerant to Fusarium than other varieties and has strong sturdy stems with fully double flowers. First blooms are similar to "Powder Puff" types.



AST131 Blue



AST132 Pink









AST134 Scarlet



AST135 White



AST136 Light Blue

Series	Germination	Sowing to transplanting	Transplanting to 1st flower	Fruit size	Plant high	Plant width
Fruity	5-7 days	25-30 days	115-125 days	5-6 cms.	60-75 cms.	20-25 cms.



Aster Callistephus chinensis













"Matsumoto" is an Aster type with semi double flowers. Plants are tolerant to Fusarium. Strong and sturdy stems. Available in many colors.

Harvesting:

Cut stems when 2-3 flowers are 1/4 open.

Tips: Under short days (8-10 hours) provide 4 hours of supplemental lighting for 3 weeks from 10 p.m. to 2 a.m. at the 5th true leaf stage and then apply short day conditions (<12 hours). If plants are too short, maintain lighting for longer than 3 weeks to add height and delay flowering.

General Information

Series	Germination	Sowing to transplanting	Transplanting to 1st flower	Fruit size	Plant high	Plant width
Matsumoto	5-7 days	25-30 days	105-115 days	5-6 cms.	60-75 cms.	20-25 cms.

Page 90 : Aster



CEL071 Gold



CEL072 Rose



CEL073 Fire



CEL074 Persimmon



CEL075 Carmine Page 91 : Celosia



CEL076 Red



One of the best cockcombs for cut flower production. Strong and sturdy stems with very uniform combs. Under hot conditions "Havana" keeps its bright colors.

- High quality cut flower
- Very uniform growth pattern
- Dense plantings produce strong stems
- Produces large, uniform, globe shaped flower heads
- Highly suitable for cut flower during periods of high heat.

Harvesting: When combs are full and fresh.

Tips: Pinch small flowers off side shoots to retain a good first flower. The size of the comb is determined by plant spacing.















General Information

Germination : 3-5 days Sowing to transplanting : 20-25 days Transplanting to 1st flower : 55-60 days Flower size : 13-15 cms. : 60-75 Plant height cms. Plant width : 15-20 cms. Spacing : 15 x 15 cms.













Gomphrena

Gomphrena haageana

Drought tolerant with low maintenance. Excellent both fresh or dried. Globular flowers on tall stems. An excellent cut flower for hot climates.





GOM003 White

General Information

Series	Germination	Sowing to transplant	Transplant to 1st flower	Flower size	Plant height	Plant width
Ruby	3-5 days	20-25 days	65-70 days	2.5-3 cms.	80-100 cms.	35-40 cms.

Gomphrena *Gomphrena haageana*

Large flowers on strong stems. Excellent both fresh or dried.

Harvesting: When flowers are fully open.

General Information

Germination : 3-5 days : 20-25 Sowing to transplant days Transplant to 1st flower : 75-85 days Flower size : 2.5-3.5 cms. Plant height : 60-70 cms. Plant width : 40-50 cms.







GOM005 Red

Page 92 : Gomphrena







HLS031 Lemon

HLS032 Orange







HLS033 Gold

HLS034 Premier Lemon

HLS035 Premier Light Yellow

Helianthus
Helianthus annuus
Sunshine













Extra-early flowering with excellent uniformity. Suitable for long day length production (12 -14 hrs.). "Sunshine" is a non-branching F1 hybrid pollenless Helianthus.

General Information

Series	Germination	Sowing to transplant	Transplant to 1st flower	Flower size	Plant height	Plant width
Sunshine	3-5 days	15-20 days	45-55 days	12-15 cms.	70-80 cms.	20-25 cms.

Helianthus Helianthus annuus

Vincent

Day length neutral Helianthus. Upright facing flowers with small upper leaves. Pollenless F1 variety with high uniformity of germination and growth.

General Information

Germination : 3-5 days Sowing to transplant : 15-20 days Transplant to 1st flower : 40-50 days Flower size : 12-15 cms. : 80-90 Plant height cms. Plant width : 20-25 cms.







HLS202 Orange Green Center

Harvesting: Cut stems when the flowers are 1/4 open with the petals perpendicular to disc.

Page 93 : Helianthus





Statice

Limonium perezii

Dense sprays of small, papery blooms on stiff stems. Easy to grow and drought tolerant.

General Information


Germination : 5-7 days Sowing to transplant : 25-30 days Transplant to 1st flower : 120-140 days : 0.5-1 Flower size cms. Plant height : 80-90 cms. Plant width : 30-40 cms.

Harvesting:
When 80% of the spike is fully open.
Do not cut too early as stems may be weak.

Tips : Optimum growing temperatures, Day : 13-16 °C, Night : 10-13 °C.

Statice needs low moisture and fertilizer to avoid weak, thin stems, flower abortion and disease.

Page 94 : Statice





ZIN181 Carmine



ZIN182 GoldenYellow



ZIN184 Pink



ZIN185 Salmon



ZIN180 Mix ZIN186 Scarlet



ZIN187 White

Zinnia Zinnia elegans

Heaven

Excellent for bedding or as cut flower. Bright colors with fully double flowers. Strong and sturdy stems.

- "Heaven" is a prolific bloomer producing large PomPom flowers on long sturdy stems
- Seedling blight resistant and high yielding, "Heaven" is ideal for commercial cut flower production

 $\label{eq:harvesting:} \textbf{Harvesting:} \ \text{When flowers are almost fully open.}$

Tips: Zinnia requires long day length (14 hrs.) and cool temperatures for superior quality flowers.











Germination	: 5-7	days
Sowing to transplant	: 15-20	days
Transplant to 1st flower	: 60-75	days
Flower size	: 8-10	cms.
Plant height	: 80-90	cms.
Plant width	: 40-50	cms.
Spacing	: 30x30	cms.





Zinnia Zinnia elegans


Fully double, high quality flowers. Uniform in growth habit and flowering time. Excellent for bedding or as a cut flower. Vigorous plants with long vase life.

• Fully double flowers on long sturdy stems • Perfect for greenhouse cut flower production

Harvesting: When flowers are almost fully open.

Tips: Zinnia requires long day length (14 hrs.) and cool temperatures for superior quality flowers.

Series	Germination	Sowing to transplant	Transplant to 1st flower	Flower size	Plant height	Plant width
Sumo	5-7 days	15-20 days	65-70 days	10-12 cms.	100-120 cms.	40-50 cms.



Bank Account Details.



AMERISEED INC.

COASTHILLS CREDIT UNION: (USD)

*North America only

Bank account : 530-2-00560-7 Swift Code : 322270822



Ameriseed International Co.,Ltd

KASIKORNBANK PUBLIC COMPANY LIMITED : (TH BAHT)

Bank account : 018-3-93169-5 Swift Code : K A S I T H B K



Ameriseed International Co.,Ltd. UNITED OVERSEAS BANK: (USD)

Bank account : 809-900-032-5 Swift Code : U O V B T H B K



Ameriseed International Co.,Ltd. BANKOK BANK PUBLIC COMPANY LIMITED: (TH BAHT)

Bank account : 587-0-53429-3 Swift Code : B K K B T H B K



AMERISEED PTE.

UNITED OVERSEAS BANK : (USD)

Bank account : 450-902-706-9 Swift Code : U O V B S G S G

Please, Contact us before transfer E-mail: sales@ameriseed.net Tel: +66 53 353 810 Ext. 301,302 Office Open: Monday - Friday at 8.00 am - 5.00 pm

Seed Technology













Natural Seed
High quality non treated seed.



Chemical Treated Seed
Seed treated with a fungicide for helps
increase germination & seedling survival.



De-Tailed Seed
Seed with tails removed for improved handling and sowing.



Coated Seed
Polymer coated seed for easy handling sowing and enhanced visability.



Pelleted Seed
Small seeds covered with a pelleted shell to provide easy sowing & enhanced visability.



Multipelleted Seed 3-6 seeds within a pelleted shell.



Primed Seed

Seed with higher, and faster germination producing more even emergence & uniform seedlings.



Rubbed Seed

Natural seeds passed through a rubbing process to remove seed coat & hair to improve germination and reduce disease.



AmeriSeed Production

