

# SEPTEMBER 1-5 DILLON, MT

HOME OF MONTANA'S

# BIGGEST WEEKEND







# FAIR ADMISSION

BUY ONE
BUTTON FOR
THE ENTIRE
WEEK

\$5.00

HIGH SCHOOL AGE AND UP

FAIR BUTTONS WILL BE SOLD AT THE FAIR AND IN ADVANCE

ADVANCE SALE FAIR
BUTTONS WILL BE
AVAILABLE TO PURCHASE
AT 3D AND WOMACK'S
PRINTING PLACE

BUY YOUR BUTTON IN ADVANCE FOR A CHANCE TO WIN 1 OF 2 \$100 CASH PRIZES

BUTTONS GO ON SALE MONDAY, AUGUST 16<sup>TH</sup>

# THE BEAVERHEAD COUNTY FAIR BOARD WELCOMES YOU TO THE

# 2021 FAIR

# BEAVERHEAD COUNTY FAIR

## THANKS TO ALL OF OUR EXHIBITORS, SPONSORS AND CONTRIBUTORS!

#### BEAVERHEAD COUNTY FAIR BOARD

Pete Hansen, Chair Cathy Konen, Member David Schuett, Member Jackie Sutton, Member Jules Marchessault, Member Tyler Tintzman, Member Brandon Ferguson, Member

#### **BOARD OF COUNTY COMMISSIONERS**

John Jackson

Mike McGinley

Tom Rice

#### FAIR MANAGEMENT

Marvin Burch, Fair Manager 2 S. Pacific, CL #4 Dillon, MT 59725 (620) 617-4602 marvinburch143@hotmail.com Keeley Fitzgerald, Executive Director
2 S. Pacific, CL #4
Dillon, MT 59725
(406) 925-3645
keeleyfitz@hotmail.com

#### SUPPORT STAFF & PROGRAMS

Jill Anderson, Arena Events Secretary
Cody Brown, Arena Director
Jessica Murray, Beaverhead County Extension Agent
Shannon McWilliams, Beaverhead County Extension Secretary
Caleb Igo, Beaverhead County High School Vo-Ag and FFA Programs

#### EXTENSION SERVICE AND 4-H CONTACT INFORMATION

Beaverhead Co. Courthouse 2 S. Pacific, Dillon, MT 59725 4-H Phone: (406) 683-3785 or (406) 683-6836

The 4-H Office will be located in the 4-H Building Wednesday of Fair through Sunday.

# SCHEDULE OF EVENTS

#### \*4-H & FFA EVENTS

#### **MONDAY, AUGUST 9**

5:00 p.m. Deadline to register all OPEN CLASS livestock exhibits for the fair

\*Deadline to register all 4-H & FFA livestock exhibits for the fair

\*4-H Building Project entries due

\* Livestock Quality Assurance Activity Due

\* Livestock Record Books Due

\* Livestock Photos Due

#### WEDNESDAY, AUGUST 18

9:00 a.m. \*4-H Rodeo (Cutting at 9 a.m. / Rodeo at 11 a.m.)

#### **TUESDAY, AUGUST 24**

8:00 a.m. \*4-H Working Ranch Horse Show

1:00 p.m. \*4-H Horsemanship Show

#### **TUESDAY, AUGUST 31**

10 a.m. – 8:00 p.m. Open Class Entries, All Non-Animal Departments

#### WEDNESDAY, SEPTEMBER 1 (Buildings will be open after judging until 8 p.m.)

8:00 a.m. - 10:00 p.m. Commercial and Food Booth Set-up, Fairgrounds

9:00 a.m. - 8 p.m. Judging of Open Class Entries, All Non-Animal Departments

Noon - 8:00 p.m. \*4-H Building Open for entries

3:00 p.m. \*4-H Cat Show and Judging, Poultry and Rabbit Building

4:00 p.m. - 8:00 pm \* Check in of all 4-H, FFA, and Open Class Livestock (not including Poultry & Rabbits)

(4-H Market Hog pictures taken upon check-in. Please dress in 4-H attire.)

6:30 p.m. Beaverhead County Fair Open 4D Barrel Race

7:30 p.m. Boots Country Karaoke

#### THURSDAY, SEPTEMBER 2 (Buildings Open 10:00 a.m. - 9:00 p.m.)

8:00 a.m. \*4-H, FFA & Open Market Swine Judging

8:00 a.m. - 8:00 p.m. \*4-H Building Exhibits Entry (NO entries accepted after 8:00 p.m. or on Friday morning)

9:30 a.m. Beaverhead County Stock Horse Show, Harry Andrus Arena

1:00 p.m. \*4-H, FFA & Open Market Beef Judging followed by Beef Showmanship Class 1:00 p.m. - 8:00 p.m. \*4-H & Open Poultry & Rabbits Entry (NO entries accepted after 8:00 p.m. or on

Friday morning)

2:00 p.m. Beaverhead County Fair Team Roping Classic

5:00 p.m. \*4-H, FFA & Open Market Sheep Judging followed by Sheep Showmanship Class

5:00 p.m. Entries close for Saturday Arena Events

7:30 p.m. Boots Country Karaoke

#### FRIDAY, SEPTEMBER 3 (Buildings Open 10:00 a.m. - 9:00 p.m.)

7:00 a.m. \*4-H Breeding Sheep, Breeding Beef, and Breeding Hog Interviews

\*Interview Judging of all 4-H Building Exhibits - Building closed during interview judging.

8:00 a.m. \*4-H, FFA & Open Swine Showmanship

8:00 a.m. Beaverhead County Fair Breakaway Team Roping, Harry Andrus Arena

9:00 a.m. \*Judging of 4-H & Open Poultry & 4-H Poultry Showmanship

9:30 a.m. \*4-H and Open Breeding Beef, Breeding Sheep, and Breeding Hog Judging

\*4-H and Open Dairy Judging

10:00 a.m. \*Judging of 4-H Rabbits & 4-H Rabbit Showmanship

11:00 a.m Beaverhead County Fair Team Branding, Harry Andrus Arena

11:00 a.m. Judging of Open Class Rabbits

1:00 - 5:00 p.m. Rangeland Plants Exhibit & Identification Contest, Sponsored by Beaverhead Conservation

District

2:00 p.m. \*4-H Round Robin Showmanship Contest, Lundberg Show Ring

4:00 - 6:00 p.m. Live Music on the Midway--Artist Cole Snider

4:00 p.m. \*Jaycee Livestock Judging Clinic

6:00 p.m. \*Silent Auction Bids start, 4-H Building (bidding continues to 6 p.m. Saturday)

6:30 p.m. Beaverhead County Fair Ranch Rodeo, Harry Andrus Arena

7:30 p.m. Boots Country Karaoke

#### SATURDAY, SEPTEMBER 4 (Buildings Open 10:00 a.m. - 7:00 p.m.)

8:00 a.m. Saturday Arena Events, Harry Andrus Arena (Entries close at 8 p.m. Thursday)

12:00 - 2:00 p.m. Live Music on the Midway--Artist Steve Rose

12:30 p.m. \*4-H & FFA Livestock Sale Buyer's Barbeque, Lundberg Show Ring

2:30 p.m. \*4-H & FFA Market Livestock Sale

5:00 - 7:00 p.m. Live Music on the Midway--Artist Katie Hall 6:00 p.m. \*Silent Auction Bids End, 4-H Building

6:00 p.m. - 7:00 p.m. \*4-H Silent Auction - pick up articles in 4-H Building

7:00 p.m. - 10:00 p.m. Rabbit Check Out

7:30 p.m. Dillon Jaycees PRCA Rodeo, Harry Andrus Arena

(Tickets available online at www.dillonjaycees.com)

8:00 p.m. \*Check-out of all Companion Animals

9:00 p.m. Boots Country Karaoke, Blacktail Station street front, 26 S. Montana Street

#### SUNDAY, SEPTEMBER 5 (Buildings Open 9:00 a.m. - Noon for check-out)

7:30 a.m. PRCA Slack

8:00 a.m. - 12:00 p.m. 4-H Building Check-out

9:00 a.m. - 12:00 p.m. Open Exhibits Check-out. PLEASE PICK UP YOUR EXHIBITS. ALL EXHIBITS MUST

BE PICKED UP. THANKS FOR YOUR COOPERATION.

9:00 a.m. \*All 4-H, FFA & Open Livestock pens (hogs, sheep, beef, goats, etc.) need to be cleaned by

9:00 a.m. No Exceptions.

1:00 p.m. Dillon Jaycees PRCA Rodeo, Harry Andrus Arena

(Tickets available online at www.dillonjaycees.com)

8:30 p.m. Dillon Jaycees Concert, Harry Andrus Arena

Eli Young Band with headliner Jesse Dayne and the Sagebrush Drifters

(Tickets available online at www.dillonjaycees.com)

#### MONDAY, SEPTEMBER 6

10:00 a.m. Dillon Jaycees Labor Day Parade (Entry forms available at <a href="www.dillonjaycees.com">www.dillonjaycees.com</a>)

#### IMPORTANT INFORMATION

ENTRY DATES: Entry for all non-animal Open Class Departments will be on Tuesday, August 31 from 10 a.m. to 8 p.m. Check Out for Open Class Exhibits will be on Sunday from 9-12. Please pick up your exhibits.

JUDGING: Judging for all non-animal Open Class Departments will take place on Wednesday, September 1.

OPEN DIVISION: Youth & Adult Exhibits from Beaverhead, Madison, Jefferson, and Silver Bow Counties.

4-H AND FFA: Only Beaverhead County and Melrose 4-H Clubs.

WEED SEED FREE FORAGE POLICY: NO HAY other than WEED SEED FREE FORAGE may be brought into the Fairgrounds.

AUGUST 9: Deadline for registration of all animals. All animals must be registered at the Beaverhead County Extension Office.

# Beaverhead Co. Fair & Montana's Biggest Weekend Highlights.....

#### **Arena Events**

Open 4D Barrel Race, Wednesday @ 6:30 p.m.
Stock Horse Show, Thursday @ 9:30 a.m.
Team Roping Classic, Thursday @ 2 p.m. - 9 p.m.
Breakaway Team Roping, Friday @ 8 a.m.
Team Branding, Friday @ 11 a.m.
Ranch Rodeo, Friday @ 6:30 p.m.

# **Open, 4-H & FFA Livestock Shows**

Market Hog, Thursday @ 8 a.m.
Market Beef, Thursday @ 1 p.m.
Market Lamb & Goat, Friday @ 4 p.m.
4-H & FFA Livestock Sale, Saturday @ 2:30 p.m.

# Midway West Carnival

Thursday through Sunday
Times & Tickets TBA

## Live Music on the Midway

Boots Country Karaoke, Wednesday through Friday @ 7:30 p.m.
Cole Snider, Friday @ 4-6 p.m.
Steve Rose, Saturday @ 12-2 p.m.
Katie Hall, Saturday @ 5-7 p.m.

# **Dillon Jaycees PRCA Rodeo**

Performance Times
Saturday, September 4<sup>th</sup> at 7:30 p.m.
Sunday, September 5<sup>th</sup> at 1:00 p.m.
Tickets: <a href="www.dillonjaycees.com">www.dillonjaycees.com</a>

## **Dillon Jaycees Concert**


Sunday, September 5<sup>th</sup> at 8:30 p.m.
Eli Young Band with headliner Jesse Dayne and the Sagebrush Drifters
Tickets: <a href="https://www.dillonjaycees.com">www.dillonjaycees.com</a>

# JOIN THE FUN AT THE FAIR....

MIDWAY WEST CARNIVAL OPEN THURSDAY - SUNDAY
4-H, FFA & OPEN LIVESTOCK SHOWS EVERY DAY
OPEN 4D BARREL RACING WEDNESDAY
STOCK HORSE SHOW & TEAM ROPING CLASSIC THURSDAY
BREAKAWAY TEAM ROPING, TEAM BRANDING & RANCH RODEO FRIDAY
BOOTS COUNTRY KARAOKE WEDNESDAY, THURSDAY & FRIDAY ON THE MIDWAY
EXCITING OPEN CLASS EXHIBITS ALL WEEK
LIVE MUSIC ON THE MIDWAY THURSDAY & FRIDAY FROM 4-6 AND SATURDAY FROM 5-7
TWO BIG DAYS OF DILLON JAYCEES PRCA RODEO ON SATURDAY & SUNDAY
FOOD VENDORS, BEER GARDENS, EXPOS
YOUTH RODEO, KIDS MUTTON BUSTIN' & STEER RIDING ON SATURDAY
DILLON JAYCEES OUTDOOR ELI YOUNG BAND CONCERT ON SUNDAY

# 2021 BEAVERHEAD COUNTY FAIR

# BEAVERHEAD COUNTY FRIENDS OF THE FAIR FOUNDATION



The Beaverhead County Friends of the Fair Foundation accepts gifts and donations that go directly to the improvement of the fairgrounds and facilities. Donations may be specifically earmarked.

**CONTACT 406-925-3645 FOR MORE INFORMATION** 

THE BEAVERHEAD COUNTY FRIENDS OF THE FAIR FOUNDATION IS A 501(c)(3) NON-PROFIT ORGANIZATION

# A SPECIAL THANKS TO OUR RIBBON & ROSETTE SPONSORS:

**Northwest Farm Credit Services Pioneer Federal Savings & Loan Rocky Mountain Supply, Inc.** The Bank of Commerce **Stockman Bank** Forrester Livestock, LLC **Dillon Livestock Auction** George & Fran Schisler Andrew & Myrna Johnson Jon & Cathy Konen Jerry & Tammy Meine **Steve & Cathy Cottom Greg & Keeley Fitzgerald** Glory Be Rabbitry – Jason & Jacqueline Sutton **Beaverhead 7-UP Ranch – Kim Laden** The Crossing Bar & Grill **Giem Angus Bev Rehm The Matador Cattle Company** 

Your continued support of the Beaverhead County Fair is appreciated!

## YOUTH EXHIBITOR AWARD

In Memory of Joe Womack \$25.00 - Sponsored by Brenda, Dillon, & Jennifer Womack

#### Previous Winners

2020 - Not awarded due to Covid-19

2019 - Emma Mitchell

2018 - Sinikka Andrus

2017 - Sinikka Andrus

2016 - Sinikka Andrus

2015 - Sinikka Andrus

2014 - Faye Holland

2013 - Augustina Wofford

2012 - Sarah Madany

2011 - Augustina Wofford

2010 - Augustina Wofford

2009 - Austin Cross

2008 - Austin Cross

2007 - Austin Cross

2006 - Austin Cross

2005 - Austin Cross

2004 - Hannah Nichols

2003 - Jadon Nichols

2002 - Hannah Nichols

2001 - Hannah Nichols

2000 - Matthew Raffety

1999 - Josh Hart

1998 - Heidi Strohmyer


1997 - Matthew Raffety

1996 - Michelle Kinzer

1995 - Heidi Kinzer

1994 - Heidi Kinzer

1993 - Heidi Kinzer





The Youth Exhibitor Award will be awarded to a youth who has entered three departments or more in the Open Division. A youth is defined as being 17 years of age or younger as of the first day of the Fair. The winner will be chosen on the following point system: Blue - 3 points; Red - 2 points; White - 1 point.

# MURLIN CONOVER MEMORIAL AWARD

#### Champion Adult Exhibitor ~ \$50

Murlin Conover was a very talented lady and proud of the Beaverhead County Fair where she was an exhibitor for many, many years. She was well known for her knitting, sewing, and other needlework and also for her Swedish Tea-rings and beautiful flowers. This award is given in memory of Murlin Conover (1912-2004) by loving members of her family.

The Adult Exhibitor Award will be awarded to someone over 18 years of age who has entered items in three or more departments in the Open Division. The winner will be chosen on the following point system: Blue - 3 points; Red - 2 points; White - 1 point.

#### **Previous Winners**

2020 - Not awarded due to Covid-19 2014 - Adele Hansen 2008 - Jeannette Redfield 2019 - Gail Hansen 2013 - Jeannette Redfield 2007- Jeannette Redfield 2018 - Adele Hansen 2012 - Jeannette Redfield 2006 - Jackie Cross 2017 - Kim Nve 2011 - Kim Nye 2005 - Jeannette Redfield 2016 - Adele Hansen 2010 - Kim Nye 2004 - Jeannette Redfield 2009 - Kim Nye 2015 - Jeannette Redfield

## **OPEN DIVISION RULES & REGULATIONS**

#### **ENTRY AND REMOVAL OF EXHIBITS**

- 1. Open Division competition is open to all residents of **Beaverhead**, **Madison**, **Jefferson**, **and Silver Bow Counties with the exception of arena events (see entry form for arena event rules)**. The Open Division Youth sections are open to youth 17 years of age and under. Those 18 as of first day of fair must compete in the adult division.
- 2. Exhibitors in Open Class may enter up to two exhibits under one lot number unless only one is specified in said Department. Exhibits can be entered in only one lot number.
- 3. All entries must be made on regular **non-animal** entry blanks, with the exception of all animals, which must be entered by contacting the Beaverhead County Extension Office in Dillon. **All tags used must be for Beaverhead County Fair, not used over from other fairs!**
- 4. No entry (except in animals and houseplants) is eligible to enter which has previously been exhibited at this Fair.
- 5. All **non-animal** entry blanks must be properly filled in and submitted to the superintendent when entering the exhibit. **All animal** entry blanks must be properly filled in and sent or brought to the Extension Office, 2 South Pacific, by August 15. Be sure to fill in correct **mailing address**, as checks will be **mailed by October 15**. **No entries will be allowed after the times stated in the schedule of events**.
- 6. Exhibits, except livestock, shall be the property of the exhibitors & shall be of his own production. The management reserves the right to require a sworn affidavit as to the ownership, producer, and place of any exhibit.
- 7. Exhibits can be picked up on Sunday after Rodeo and before 8:00 pm, but must be checked out with the Superintendent. Buildings locked at 8:00 pm. Exhibits not picked up will be brought to the Office by the Superintendent. PLEASE CHECK OUT YOUR EXHIBITS BY SUNDAY. Exhibits not picked up will be disposed of or donated to charity. The fair is not responsible for exhibits not picked up. Any removed without permission will not receive premium money. All entries in Dept. K (Needlework Sewing) and Dept. L (Drawing & Painting, Photography, Hobbies & Crafts) must be signed out. Vegetables and food exhibits not claimed will be disposed of to a local charity at the discretion of the management. Exhibits will be disqualified if tags and blanks are not completed.
- 8. Exhibits erroneously entered may be transferred at the discretion of the superintendent of the department in which they properly belong, if done prior to the start of judging in the class in which they are eligible. **Exhibits not classified in the Premium List may be given a Lot # by the Department Superintendent.**
- 9. If you cannot bring your exhibit in person, address all exhibits to the Beaverhead County Fair Office, 2 S. Pacific, #4, Dillon, MT 59725, or take to the Fair Office, (Make sure entry blanks are enclosed with exhibit entries). All exhibits must be well packed or crated and shipped with all charges prepaid. The Fair, or any of its agents or officers, will not be responsible for the loss, damage, or injury of any article, bird, or animal exhibited at the Fair, either during the Fair or while it is en route to or from the Fair, nor will the Fair be held responsible for the safe return of any exhibits to its owner, although due caution will be exercised to prevent loss or damage. All exhibitors will be held responsible for the return of exhibits. 10. Exhibits are open to Amateur Exhibits only.

#### JUDGING AND PREMIUMS

- 1. In all Open Division lots, ribbons may be awarded as follows: 1st place, Blue; 2nd place, Red; and 3rd place, White. Only one blue, one red and one white may be awarded in each lot. If no exhibit merits a blue, red or white ribbon, none has to be awarded. Absence of competition will not be accepted as justification for awarding a high class prize to an animal or article of medium or inferior quality. The judges in Department K reserve the right to disqualify any articles of clothing which are soiled or not washed before exhibiting.
- 2. **Purple Ribbons** will be awarded only in instances where the quality of the exhibit is so outstanding as to merit special consideration, and a blue ribbon has already been awarded. **Blue ribbons will not be removed and awarded to another exhibit.**
- 3. Rosettes are awarded only to blue &/or purple winners upon completion of that given category. (i.e., Man's shirt)
- 4. Any exhibit failing to meet the requirements of number will not be judged or allowed to compete for awards.
- 5. Judges are instructed to place market animals on the basis of realistic market conditions.
- 6. Exhibitors must be able to show livestock to qualify for ribbons and awards.
- 7. ALL JUDGES DECISIONS ARE FINAL. ALL EXHIBITS MUST BE JUDGED!
- 8. All premiums will be paid by mail by October 15. Premiums will be paid according to the official awards entered in the judge's book and not the premium tags or ribbons. Purple ribbons receive no money nor do yellow ribbons, which are special awards only for honorable mention.
- 9. NO CHECKS from a current Fair will be honored after February 1 of the next year.
- 10. Premiums are paid as follows: Blue Ribbons, \$3.00; Red Ribbons, \$2.00; White Ribbons, \$1.00. **Livestock** (sheep, swine, beef) premiums are paid as follows: Blue Ribbons, \$10.00; Red Ribbons, \$5.00; White Ribbons, \$3.00.

#### **GENERAL**

- 1. Management of the Beaverhead County Fair reserves the final and absolute right to interpret all rules & regulations, to arbitrarily settle and determine all matters, questions, and differences in regard thereto, connected or incidental to the Fair.
- 2. Rights are reserved by the Board to formulate and announce new rules to meet emergencies that may arise during the Fair and to adjudicate all matters arising from the Fair.
- 3. The Fair Management reserves the right to exclude from the fairgrounds any person or persons whom it may deem undesirable, or who shall violate any of the rules laid down by the management, or who shall otherwise become offensive.
- 4. Every animal and article upon the grounds shall be under the control of the Fair Board, but while every precaution will be taken for the safekeeping of the same, neither the Fair Board, nor any of its officers nor agents will be responsible in any case for any loss or accident which may occur.
- 5. The management reserves the right to prescribe dimensions and regulate the position of all signs, and suggest the arrangement of articles on exhibition so far as the same may be necessary to secure harmony and attractive appearances.
- 6. The management reserves the right to regulate the parking of automobiles or other vehicles or conveyances within the fairgrounds and to direct where they shall be driven therein.
- 7. The management reserves the right to amend or add to these rules, as they in their judgment may deem advisable. In the event of conflict between general and special rules, the latter shall govern.
- 8. All Fair rules and regulations are drawn up by the Beaverhead County Fair Board.
- 9. No advertising is allowed by stating a price, where product can be purchased, or by who made or sold on any exhibit. Exhibit will be disqualified if this rule is not followed. This rule applies also after judging is completed. Any exhibit/exhibits on display for selling or advertising can be exhibited under, Booths and Commercial Space.

#### **SUPERINTENDENTS**

1. Each superintendent shall have charge of the department assigned to him/her and be responsible for securing their own volunteer help. Each superintendent is charged with caring for and receiving the book of his department with the awards in each duly and properly entered therein, as it is upon this record only that premiums can be paid. Each page must be signed by the superintendent or judge immediately after completion of awards for the class. All superintendents shall furnish office with Special Awards sheet upon completion of judging. They shall file a report of their department, with recommendations, with the Fair Secretary at the close of the Fair.

#### **AGRICULTURAL EXHIBITS**

- 1. Ownership: All exhibits must be owned by and entered in the name of the exhibitor. No exhibitor may receive more than two awards in any one lot.
- 2. Each livestock, rabbit, or poultry exhibitor should bring enough feed for their animal for the duration of the fair. Bedding for the entire Fair will be furnished by the Fair Management. Exhibitors should also bring their own troughs, pails or any other necessary equipment.
- 3. Identification: Identification signs provided by the Fair and filled out by the exhibitor, must be easily seen and in place before judging.
- 4. Beef, sheep, and swine stalls will be reserved and assigned on a first come, first served basis at the time of preregistration. Please check with the superintendent for your assigned location before unloading your livestock.
- 5. WILD ANIMALS If an exhibitor is unable to handle his/her beef, that beef has to go home for reasons of safety.
- 6. NOTE: NO HAY other than WEED SEED FREE FORAGE may be brought into the Fairgrounds.

#### **BOOTHS & COMMERCIAL SPACE**

- 1. Indoor booths in the Commercial Buildings and assigned outdoor space are available on a first come, first pay basis for commercial use and display. Fees must be received by the Fair Secretary before a booth can be reserved.
- 2. Limited outdoor food concession spaces are available. A rental fee is required and must be received by the Fair Management before it can be reserved. A reference from another Fair must be received along with the fee.
- 3. All booths must be in place anytime on Wednesday of Fair week and ready to open on Thursday morning. Your area must be cleaned up before leaving.
- 4. All booths must be kept clean, sanitary, and orderly.
- 5. NO TRUCKS, ETC. (for restocking, etc. purposes) will be allowed on grounds after 9:00 a.m. on Thursday, Friday, Saturday, and Sunday.



# OPEN DIVISION DEPARTMENT A - BEEF

#### **SPECIAL AWARDS AND SPONSORS:**

Grand Champion Female of Show - \$50.00 - Dillon Livestock Auction

Grand Champion Male of Show - \$50.00 - Max A. Hansen & Assoc. P.C.

Reserve Champion Female of Show - \$35.00 - Split Diamond Ranch, Steve & Hans Buckner

Reserve Champion Male of Show - \$35.00 - John Warren, Attorney at Law

Champion Female Hereford - \$25.00 - Jack Hirschy Livestock, Inc.

Champion Male Hereford - \$25.00 - Don Peterson

Champion Female Black Angus - \$25.00 - Forrester Livestock Ranch

Champion Male Angus - \$25.00 - Giem Angus, Twin Bridges

Champion Female Crossbreed - \$25.00 - Hagenbarth Livestock

Champion Female Exotic - \$25.00 - Beaverhead County Cattlewomen

Champion Male Exotic - \$25.00 - Turner Ranch Properties

#### **BEEF BREEDING STOCK**

Superintendents: Cheyenne Garrison (406) 835-2402 & Ryan Hughes (406) 683-4111

#### **BEEF BREEDING STOCK**

Females:	Hereford	Angus	Shorthorn	Crossbreed	Exotic
Spring Heifer (calved after March 4, 2021)	1	21	41	61	81
Jr. Heifer (calved January 1 - February 28, 2021)	2	22	42	62	82
Winter Heifer (calved November 1 - December 31, 202	0) 3	23	43	63	83
Sr. Heifer (calved September 1 - October 31, 2020)	4	24	44	64	84
Summer Yearling (calved July 1 - August 31, 2020)	5	25	45	65	85
Late Spring Yearling (calved May 1 - June 30, 2020)	6	26	46	66	86
Early Spring Yearling (calved March 1 - April 30, 2020)	7	27	47	67	87
Jr. Yearling (calved January 1 - February 28, 2020)	8	28	48	68	88
Sr. Yearling (calved September 1 - December 31, 2019	9) 9	29	49	69	89
Two Year Old (calved January 1 - June 30, 2019)	10	30	50	70	90
Mature Cow	11	31	51	71	91
			O		

Bulls:	Hereford	Angus	Shorthorn	Crossbreed	Exotic
Spring Bull (calved after March 1, 2021)	101	121	141	161	181
Jr. Bull (calved January 1 - February 28, 2021)	102	122	142	162	182
Winter Bull (calved November 1 - December 31, 2020	0) 103	123	143	163	183
Sr. Bull (calved September 1 - October 31, 2020)	104	124	144	164	184
Summer Yearling (calved July 1 - August 31, 2020)	105	125	145	165	185
Late Spring Yearling (calved May 1 - June 30, 2020)	106	126	146	166	186
Early Spring Yearling (calved March 1 - April 30, 202)	0) 107	127	147	167	187
Jr. Yearling (calved January 1 - February 28, 2020)	108	128	148	168	188
Sr. Yearling (calved July 1 - December 31, 2019)	109	129	149	169	189
Two Year Old (calved January 1 - June 30, 2019)	110	130	150	170	190
Mature Bull	111	131	151	171	191

#### OTHER BREEDING CLASSES

200	Group of two bulls - bred and owned by breeder	206	Pair of Calves - either sex or mixed sex
201	Super Cow Class - two offspring of either or same sex	207	Two Year Old Cow & Calf
202	Get-of-Sire - 4 animals, by one sire, any age, either or both sex	208	Mature Cow & Calf
203	Best Six Head - owned or co-owned by exhibitor	209	Feeder Calf (200-400 pounds)
204	Pair of Yearling - either sex or mixed sex	210	Feeder Calf (401-675 pounds)
205	Baby Calves		

#### **MARKET BEEF**

Superintendent: Jacob Smith (406) 835-3451

#### SPECIAL AWARDS AND SPONSORS:

1st Place - \$200.00 - Schuett Farms 2nd Place - \$100.00 - Schuett Farms **3rd Place** - \$50.00 - Schuett Farms **4th Place** - \$25.00 - Schuett Farms

20 Market Beef - any breed or combination

#### **DEPARTMENT B - DAIRY CATTLE & DAIRY GOATS**

Superintendents: Cheyenne Garrison (406) 835-2402 & Ryan Hughes (406) 683-4111

#### SPECIAL AWARDS AND SPONSORS:

Champion Dairy Exhibit - \$10.00 - Beaverhead County Fair

All rules the same as Department A - Beef. Animals will be judged on size for age, dairy type, vigor and condition, and milk-producing characteristics.

#### **Dairy Cattle:**

- 1 Heifer, under 2 years
- 2 Heifer, over 2 years (in calf or milking)
- 3 Cow, milking, 3 years or older
- 4 Cow, dry (showing signs of freshening, 3 years or older)
- 5 Bull, under 1 year
- 6 Bull, over 2 years
- 7 Mother & 2 offspring, any breed or cross

#### **Dairy Goat:**

- 20 Doeling, under 1 year
- 21 Doe, milking, 1-2 years
- 22 Doe, dry, 1-2 years
- 23 Doe, over 2 years

- 24 Mother & offspring, any breed or cross
- 25 Get of Sire (three animals same breed, sire must be named)
- 26 Other Dairy Goat



#### **DEPARTMENT C - SHEEP & GOATS**

Superintendent: Liz Jones (406) 832-3219

#### **SPECIAL AWARDS & SPONSORS:**

**Champion Ram** - \$10.00 – Pioneer Federal Savings & Loan **Champion Ewe** - \$10.00 – Pioneer Federal Savings & Loan

#### **BREEDING SHEEP**

All lambs must be born on or after the first of this year to be eligible.

	Hampshire <u>Lot</u>	Columbia <b>Lot</b>	Rambouillet <u>Lot</u>	Targhee <u>Lot</u>	Suffolk <u>Lot</u>	Texel <u>Lot</u>	Other <u>Lot</u>
Ewe Lamb	1	7	13	19	25	31	37
Ram Lamb	2	8	14	20	26	32	38
Yearling Ewe Class	3	9	15	21	27	33	39
Mature Ewe Class, 2 &	4	10	16	22	20	24	40
over	4	10	16	22	28	34	40
Ram 1 year, under 2 years	5	11	17	23	29	35	41
Ram, 2 years or over	6	12	18	24	30	36	42

50 Ewes with Lambs

51 Pen of 3

52 Get-of-Sire, Pen of 3

 $53 \;\; Get\text{-}of\text{-}Sire \; \text{(includes Ram \& two of his lambs)}$ 

54 Family Class (includes Ram, Ewe & their lamb(s))

#### **MARKET SHEEP**

60 Open Market Class 70 Locally Grown

#### **MEAT GOATS**

Meat goats may be shown with or without horns. Meat goats are usually shown with horns, but goats without will not be discriminated against. Meat goats may be does or wethers, but no bucks will be shown in the meat goat class.

90 Female, under 1 year

91 Female, over 1 year

92 Male, under 1 year

93 Any other goat

#### **DEPARTMENT D - SWINE**

Superintendents: Yvonne Jones (406) 832-3219 & Koy Holland (406) 683-2499

#### **SPECIAL AWARDS & SPONSORS:**

Champion Boar or Sow - \$10.00 - Randy & Helen Tommerup

#### **BREEDING SWINE**

50 Sow under 1 year

51 Boar, under 1 year


52 Sow over 1 year

53 Boar, over 1 year

54 Litter, 4 or more

#### MARKET SWINE

30 Open Market Class



#### **DEPARTMENT E - WOOL SHOW**

Superintendent: Lois Volkening (406) 925-3774

#### **SPECIAL AWARDS & SPONSORS:**

Champion Ram Fleece - \$10.00, Adult - Beaverhead County Fair

Champion Ewe Fleece - \$10.00, Adult - Beaverhead County Fair

Champion Ram Fleece - \$10.00, Youth - Beaverhead County Fair

Champion Ewe Fleece - \$10.00, Youth - Beaverhead County Fair

Champion Specialty Fleece - \$10.00, Adult - Beaverhead County Fair

Champion Specialty Fleece - \$10.00, Youth - Beaverhead County Fair

The purpose of this show is to educate wool growers toward producing higher value fleece and to encourage proper preparation for market. In order to compete for prizes, each fleece must (A) have been shorn in the current year; (B) represent not more than 12 months' growth, except in the case of yearling fleeces.

#### **NATURAL COLORED FLEECES:**

- 1 Fine: Spinning Count 64s to 80s (17-22 microns) (e.g. Cormo, Merino, Rambouillet)
- 2 Medium: Spinning Count 50s to 62s (22-31 microns) (e.g. Cheviot, Columbia, Corriedale, Montadale, Tunis)
- 3 Long: Spinning Count 36s to 48s (31-40 microns) (e.g. Border Leicester, Coopworth, Cotswold, Lincoln, Romney, Wensleydale)
- 4 Double-Coated: (e.g. Icelandic, Karakul, Navajo-Churro, Scottish Blackface, Shetland)

#### WHITE FLEECES

- 5 Fine: Spinning Count 64s to 80s (17-22 microns) (e.g. Cormo, Merino, Rambouillet)
- 6 Medium: Spinning Count 50s to 62s (22-31 microns) (e.g. Cheviot, Columbia, Corriedale, Montadale, Tunis)
- 7 Long: Spinning Count 36s to 48s (31-40 microns) (e.g. Border Leicester, Coopworth, Cotswold, Lincoln, Romney, Wensleydale)
- 8 Double-Coated: (e.g. Icelandic, Karakul, Navajo-Churro, Scottish Blackface, Shetland)

#### **ALPACA/SPECIALTY FLEECES:**

- 9 Alpaca
- 10 Other



## FUN FACTS ABOUT WOOL

- ✓ Each wool fiber is a molecular coilspring making the fiber remarkably elastic. Nature has folded the chemical polypeptide chains back upon themselves in such a way that they act like a coiled spring which elongates when it is extended and retracts when it is released. This molecular crimp, along with the 3-dimensional fiber, allows wool fibers to be stretched up to 50% when wet and 30% when dry, and still bounce back to their original shape when stress is released.
- ✓ A wool fiber can be bent back on itself more than 20,000 times without breaking, compared to about 3,000 times for cotton and 2,000 times for silk. Wool is a natural, renewable fiber that offers a 'green' fabric choice. Wool is also biodegradable making it an eco-friendly product.
- ✓ Wool is the only fiber that naturally resists flaming. Unlike most artificial fibers, which often melt and stick to the skin when on fire, wool usually only smolders or chars. Although it will burn under intense fire, it normally self-extinguishes when the flame source is removed.
- ✓ In 2010, the United States produced 30.6 million pounds of greasy wool.
- ✓ Montana produces more than 4 million pounds of wool a year.
- ✓ The average weight of a fleece in the United States is 7.3 pounds.
- ✓ American wool has many uses and is known for its 'loftiness.' In addition to its well-known uses in woven apparel, sweaters, hosiery and upholstery, American wool is also used to make insulation, hand-made rugs, tennis balls, bedding products and clean-up pads for oil and chemical spills.
- ✓ Since wool fibers resist pilling, snagging and breaking, wool garments typically outlast synthetic sweaters. Wool is color fast resulting in garments that retain their deep, rich color without fading.

#### **DEPARTMENT G - POULTRY AND RABBITS**

#### **GENERAL RULES**

NOTE: If an animal has been entered in 4-H, the same animal cannot be entered in Open.

- 1. Each exhibit must be the property of the person showing it.
- 2. Please specify breed on the entry form.
- 3. Chicken Exhibitors are allowed (2) Purebred entries per variety. Any number of varieties can be entered.
- 4. Eggs Must be sorted as to size & marked accordingly. Only one size in each carton & only one size (your choice) will be accepted in each lot.
- 5. The Judge or Superintendent may change exhibit to a different class according to age or development.
- 6. Pregnant does or does with bunnies under six weeks of age will not be shown or displayed. No bunnies under six weeks
- 7. It is suggested that your rabbit be tattooed in the left ear to discourage theft and help the judge identify animals.
- 8. Exhibitors should have pens, cages, etc., clean and animals presentable for public display by 9 A.M. each morning.
- 9. All poultry must be clean and free from parasites.
- 10. If animal/animals are found to be contaminated or diseased or in poor condition when checked in or at time of judging, they will be disqualified and owner must remove animal(s) from premises.
- 11. No Entry may be removed from cage or handled by an unauthorized person, except by Special Permission.
- 12. Exhibitors must secure cage doors with wire, snaps, or locks. If using locks, one key must be left with Superintendent.
- 13. Posters and Educational material and for sale signs will be allowed as judge doesn't see the cages. Also, tags can be left open for the enjoyment of viewers.
- 14. Each exhibitor must bring enough feed to last the duration of the Fair. Exhibitors should also bring their own troughs, pails and other necessary equipment, properly identified.
- 15. It is recommended that each exhibitor freeze 3 jugs of water for each cage of rabbit(s) he/she exhibits. If it is hot, place a jug of ice in with the animal(s). Change daily and refreeze. It takes over 24 hours to re-freeze jug that is why 3 are needed. The Fair will not have facilities for either re-freezing the jugs or keeping them frozen. This is the responsibility of the exhibitor only.
- 16. Young and mature birds, pairs and trios will be judged separately.
- 17. Any individual bird may not be entered in more than one lot.
- 18. All birds entered in any lot will be considered for awards.
- 19. More classes will be added if necessary to cover entries.
- 20. All Cross-Bred Birds can enter any number of entries, but are limited to red and white ribbons. One red ribbon bird will be awarded Top Barney.
- 21. Only Blue Ribbon birds are eligible for Champion or Special Awards except (1) Barney Crossbred will be awarded. Barney is chosen on condition, coloring, size, or any characteristic, which makes it unique.

22. Any purebred is a bird recognized by the American Poultry Association.

#### **POULTRY**

Superintendent: TBA

#### **SPECIAL AWARDS & SPONSORS:**

Champion Pullet - \$10.00 - Helen Brown, in memory of Buster Brown

Champion Cockerel - \$10.00 - Gracie's New & Used Champion Hen - \$10.00 - Beaverhead County Fair

Champion Rooster - \$10.00 - Vigilante Electric

Champion Pair of Chickens - \$10.00 - Beaverhead County Fair

Champion Trio - \$10.00 - Gracie's New & Used

Champion Mother & Baby/Babies - \$10.00 - Beaverhead County Fair

Top Barney - \$10.00 - Beaverhead County Fair Champion Bantam - \$10.00 - Gracie's New & Used Champion Eggs - \$10.00 - Beaverhead County Fair Champion Turkey - \$10.00 - Beaverhead County Fair Champion Waterfowl - \$10.00 - Beaverhead County Fair Champion Guineafowl - \$10.00 - Beaverhead County Fair Champion Peafowl - \$10.00 - Beaverhead County Fair Champion Peafowl - \$10.00 - Beaverhead County Fair

Champion Gamefowl - \$10.00 - Beaverhead County Fair



**Pullet:** Female fowl less than One-year-old **Cockerel:** Male fowl less than One-year-old **Rooster:** Male fowl more than one year old.

TURKEYS (meat) 1 Hen 2 Tom 3 Pair	TURKEYS (breeding) 5 Hen 6 Tom 7 Pair	DUCKS 9 Hen 10 Drake 11 Pair	<b>GEESE</b> 13 Goose 14 Gander 15 Pair	<b>PEA FOWL</b> 16 Hen 17 Cock 18 Pair
4 Trio GUINEAS 19 Hen 20 Cock 21 Pair 22 Trio	8 Trio PIGEONS 23 Single 24 Pair 25 Trio	12 Trio PARAKEETS 26 Single 27 Pair	ANY OTHER VAR 28 Male 29 Female 30 Pair 31 Trio	RIETY

#### **CHICKENS**

	ROOSTER	COCKEREL	<u>HEN</u>	<u>PULLET</u>
American Standard Breed	40	48	56	64
Asiatic Standard Breeds	41	49	57	65
English Standard Breeds	42	50	58	66
Continental Standard Breeds	43	51	59	67
All Other Standard Breeds	44	52	60	68
Any Hybrid Meat Type Breed	45	53	61	69
Barney Class	46	54	62	70
Other (please label breed on entry)	47	55	63	71

#### **BANTY**

75 Game Bantam

76 Feather Legged Bantam

77 Clean Legged Single Comb Bantam

78 Clean Legged Rose Comb Bantam 79 Clean Legged Other Comb Bantam

80 Other Bantam (please label breed on entry)

#### PAIRS AND TRIOS

81 Pair Chickens (over 1 year of age) (i.e., Rooster & Hen)

84 Trio (under 1 year of age)

82 Pair Chickens (under 1 year of age) (i.e., Cockerel & Pullet)

85 Breeding Trio's (i.e., 2 Hens & Rooster)

83 Trio (over 1 year of age)

#### **EGGS**

86 ½ dozen white Chicken Eggs 87 ½ dozen colored Chicken Eggs

88 ½ dozen brown Chicken Eggs

89 ½ dozen Bantam Eggs 90 ½ dozen white Duck Eggs

91 ½ dozen colored

#### RABBITS

Superintendent: Heidi Schwandt (406) 683-2035

#### **SPECIAL AWARDS & SPONSORS:**

Champion Purebred - \$15.00 - Kristen Walters Swenson, Silver Star Reserve Champion Purebred - \$10.00 - Gracie's New & Used Champion Crossbred - \$10.00 - Vigilante Electric Co-op, Inc. Reserve Champion Crossbred - \$10.00 - Gracie's New & Used Best of Show - \$15.00 - Vigilante Electric Co-op, Inc.

Breed Names	Jr.	Int.	Sr.	Jr.	Int.	Sr.
	Buck	Buck	Buck	Doe	Doe	Doe
Californian	10	11	12	13	14	15
Cinnamon	20	21	22	23	24	25
New Zealand	30	31	32	33	34	35
Satins	40	41	42	43	44	45
Standard Rex	50	51	52	53	54	55
Other Breeds (over 9 lbs)	60	61	62	63	64	65
Mini Lop	70		72	73		75
Mini Rex	80		82	83		85
Holland Lop	90		92	93		95
Dutch	100		102	103		105
Other Breeds (4-7 lbs)	110		112	113		115
Netherlands Dwarfs	120		122	123		125
Other Breeds (under 4 lbs)	130		132	133		135
Crossbred Rabbits (over 7 lbs)	140		142	143		145
Crossbred Rabbits (under 7 lbs)	150		152	153		155

Doe & Litter	156	Babies must be 5 to 8 weeks of age.
Meat Pen (3)	157	5# maximum and not over 10 weeks of age. Must be same
		breed and variety, but need not be of the same litter.

FUR	Lot #	These classes only look at the wool or fur on the rabbit.
Normal	158	
Rex	159	The rabbit is judged in one of the above classes for
Satin	160	body type, etc.
Wool	161	

Rabbits are broken into four class or six class breeds. As a general rule animals with a mature weight over 9 pounds are shown as a six class animal while animals with a mature weight under 9 pounds are shown as a four class animal. In the six class animal designation juniors are up to 6 months of age; intermediates are 6 to 9 months of age; seniors are over 9 months of age. In a four class rabbit any rabbit up to 6 months is considered a junior, while any animal over 6 months is a senior.

#### **DEPARTMENT I AGRONOMY - GRAINS & HAY**

Superintendent: Lois Volkening (406) 925-3774

Entry: Tuesday, August 31 from 10 a.m. to 8 p.m.

Judging: Wednesday, September 1

#### SPECIAL AWARDS & SPONSORS:

Champion Grain and/or Hay Exhibit - \$10.00 - Intermountain Irrigation, Inc.

All entries must be current year's crops unless otherwise designated. Exhibits will not be eligible for competition unless amount specified is exhibited. All products in this class must be field grown and none can be hothouse grown.

#### **SHEAF GRAIN**

Sheaves must be at least 3 inches and not more than 5 inches in diameter just below the head, tied in 3 places. Previous year's crops may be shown if not shown before.

- 1 Spring Wheat, hard variety
- 2 Spring Wheat, soft variety
- 3 Oats, any variety
- 4 Winter Wheat, any variety
- 5 Barley, 2-4 row variety
- 6 Barley, 4-6 row variety

#### **THRESHED GRAIN**

One gallon must be shown. Previous year's crops may be shown if not shown before.

- 10 Spring Wheat, hard variety
- 11 Spring Wheat, soft variety
- 12 Oats, any variety
- 13 Winter Wheat, any variety
- 14 Barley, 2-4 row variety
- 15 Barley, 4-6 row variety

#### **HAY**

Exhibits must be sheaves of cured hay, 3 to 5 inches in diameter and tied in 3 places. Any entry of baled hay must consist of 2 flakes displayed in a plastic bag.

- 20 Sheaf of Hay
- 21 Flakes of baled alfalfa
- 22 Flakes of baled mixed hay, grasses and legumes
- 23 Flakes of baled hay native grasses
- 24 Flakes of baled hay varieties

As of 2012 Beaverhead County had an inventory of 153,655 cattle and calves, the highest among Montana counties. That's an average **cattle population** density of 27.6 per square mile!



#### **DEPARTMENT J - HORTICULTURE - FRUITS & VEGETABLES**

Superintendent: Lois Volkening (406) 925-3774

Entry: Tuesday, August 31 from 10 a.m. to 8 p.m.

Judging: Wednesday, September 1

#### **SPECIAL AWARDS & SPONSORS:**

#### **ADULT**

Grand Champion Vegetable - \$10.00 - Beaverhead Co. Fair
Reserve Champion Vegetable - \$5.00 - Turner Ranch Properties
Grand Champion Fruit - \$10.00 - Vigilante Electric Co-op Inc.
Reserve Champion Fruit - \$5.00 - Turner Ranch Properties
Grand Champion Vegetable Display - \$10.00 - Rocky Mountain Supply, Inc.
Grand Champion Decorated Display - \$10.00 - Dennis & Jerry Jo Rehse
Grand Champion Zucchini Display - \$10.00 - Vigilante Electric Co-op Inc.
Superintendent's Award - \$10.00 - Lois Volkening

#### YOUTH

Grand Champion Vegetable - \$10.00 - Beaverhead Co. Fair Reserve Champion Vegetable - \$5.00 - Richard & Dorothy Wheeler Grand Champion Fruit - \$10.00 - State Farm Insurance Reserve Champion Fruit - \$5.00 - Richard & Dorothy Wheeler Grand Champion Decorated Display - \$10.00 - Richard & Dorothy Wheeler Reserve Champion Decorated Display - \$5.00 - Richard & Dorothy Wheeler Grand Champion Vegetable Display - \$10.00 - Beaverhead Co. Fair Reserve Champion Vegetable Display - \$5.00 - Beaverhead Co. Fair Superintendent's Award - \$10.00 - Lois Volkening

#### NOTE: ONLY 1 ENTRY PER PERSON PER LOT NUMBER!

**AGE GROUPINGS** (use given lot number for both adult & youth on entry form)

Adult, 18 & over - use white entry form Youth, 17 & under - use pink entry form

Ages 5-8- Add YA to Lot number Ages 9-11 - Add YB to Lot number Ages 12-17 - Add YC to Lot number

#### PLEASE PUT AGE IN UPPER RIGHT CORNER OF EXHIBIT CARD

#### **GARDEN VEGETABLES**

\*All exhibits MUST be grown by exhibitor and MUST not have been a purchased product. Also, the product MUST be entered for the 1<sup>ST</sup> time in Beaverhead County Fair. EXAMPLE - Cannot have been entered in the Madison County Fair.

\*ALL EXHIBITS must be shown on a <u>white</u> paper plate, without any decorations, in a Ziploc or plastic bag fastened with a wire tie, except for garlic, **onions**, zucchini, and any exhibit **TOO** large for a plastic bag. The exhibitor must provide his own paper plates and plastic bags. **ALL TAGS USED MUST BE FOR BEAVERHEAD COUNTY FAIR.** Vegetables too large for a plastic bag should have the tag fastened with string, scotch tape, etc. Exhibits not claimed Sunday night will be disposed of at the discretion of the Fair management.

\*PLACE TAG ON OUTSIDE OF BAG. PLEASE ATTACH TO THE END OPPOSITE OF TIE. All entries must conform to number requirements. READ ALL DIRECTIONS FOR YOUR ENTRY.

**CONDITION:** Maturity of vegetables should be neither over-mature (vegetables tend to get tough) or undermature (vegetables should be **ADEQUATELY** developed).

**SIZE:** Vegetables should be neither the largest nor the smallest, but should be the best marketable or usable size.

**CLEANLINESS:** Clean vegetables in exhibit is a must! Do not scrub vegetables with a brush. Vegetables must be free of damage, injury or disease. Any root vegetable must have dirt removed.

UNIFORMITY: Exhibit should be uniform in size.



#### **VEGETABLE PREPARATION**

**BEETS.** Color and tenderness are desirable qualities in beets. Oversize should be avoided. As a rule, beets from 2 to 2 ½I inches in diameter are best. Beets showing white streaks should be avoided. They should be smooth, without side roots or cracks. Leave 1 ½" of the leaf stalk on.

**BEANS.** Green-Snap beans should be under, rather than over mature. Long straight specimens the same length and color should be selected. Avoid stringiness. The pods should be free from rust spots, dirt, and insect blemishes. The end of the bean should not be broken off when picking it. The seeds in the pod should appear to be ½ to ½ grown. Leave ½"stem.

**BROCCOLI.** Cut stem before the first whorl of leaves. The lengths of the stem should not be over 5 inches. Heads should be compact, dark green, (avoid yellowing), and free from decay, worms, or damage caused by wilting or injury.

**CABBAGE.** Type is very important. Leaves should not be peeled too closely. The heads should be firm, heavy in proportion to size, not withered or soft, free from damage, freezing, disease or injury, and the midribs should not be large, as that would indicate coarseness. Stems should be cut off. **Do not** peel to shiny skin. If cabbage splits before judging, it will be disqualified.

**CARROTS.** Avoid oversize. Type is important. Quality is best in medium-sized specimens. Color is very important. A deep orange carrot as nearly coreless as possible show to good advantage. Greenish or pale yellow, irregular, and coarse specimens should be avoided. Carrots should appear fresh, crisp, firm, smooth, clean, and free from sunburn, side roots, cracks, or other damage. Leave 1" top.

**CAULIFLOWER.** The heads should be pure white, solid, uniform, smooth, and close flowered. The heads should not show leaves appearing through the head. There should be no over-mature or ricy specimens. The side leaves should be trimmed about 2 inches above the center of the head. Cut stems allowing 4 to 6 leaves to remain. Leaves should be free from damage and discoloration. Avoid exposing head to strong light.

CORN PREPARATION. Leave husks on.

**CUCUMBERS FOR PICKLES.** Avoid oversize and extremes of immaturity and over-ripeness, immature specimens are too spiny. Over-ripe ones may turn white or yellow. Cucumbers should run from 2 to 4 inches in size and should not be washed. Type and color are very important. Do not mix types.

**CUCUMBERS FOR SLICING.** Straight, firm, crisp and fresh. Colors should be green and white, not yellow, Avoid mature seed. A small seed cavity is desirable. Cucumbers may be washed.

GARLIC. Do not remove the outer dried coverings, do not grow in clumps. Leave a 2" stem. DO NOT BAG!

**HERBS.** Do not trim. If annual, 1 bunch without roots. If perennial, cut and use 1 bunch. Herbs may be placed in a container of water.

**KOHLRABI.** Remove roots just below ball. Leave 4 to 6 upper leaves trimmed. Kohlrabi should not be hard, woody, or pithy; it should be from 3 to 4 inches in diameter. The skin should be easily penetrated by thumbnail. Clean but do not wash.

**ONIONS, Yellow & White.** Must be thoroughly ripened with necks dry. Uniformity and maturity are of particular importance. Type is important. Avoid large sizes. Should be clean, smooth, & not peeled so as to be slick. The loose wrapper skins should not be removed. Onion must be solid and there must be no splits or doubles. Neck should be small. Onions should be free from damage caused by dirt, moisture, sunburn, disease, insects, or other injury. Twist tops instead of cutting, and leave ½ " root.

**ONIONS, Green.** Are not mature onions. Should be clean, but do not wash or peel skin away. The dry tissue paper skin is to be left on. Onion must be solid and there must be no splits or doubles, Neck should be small. Onions should be free from damage caused by dirt, moisture, sunburn, disease, insects, or other injury. Green top should be trimmed 6" with ½" root left on. **DO NOT BAG!** 

**PARSLEY.** Trim stems, leave crown attached. Pull up by root then trim their crown. Bunch together for best display using a 4" to 6" stem.

**PARSNIPS.** Should be small in diameter and of great length. Free from rust & side roots. Parsnips should be light creamy in color, not corky, top one inch above crown.

**PEPPERS.** True to variety, deep in color, fresh, firm, and symmetrical. Sweet peppers should show no red color. Pimentos should be red. All peppers should be free from sunscald or injury caused by insects and diseases.

**PUMPKIN.** Uniformity with variety type, size, and color (check with seed catalog for description of your variety). Free from insect and mechanical injury. Mature as shown by hardness of shell. Stems should be attached. Do not wash.

POTATOES. Shape and size should be typical of variety. Market demands in moderately oval, flat, or round shape, of medium size 8 to 12 oz

RADISHES. Remove tops 1" above crown. Leave root. Clean but do not wash.

**RHUBARB.** Stalks should be uniform in size and color. Should be fresh and brittle, not pithy. Stalks should be solid. Leave 1" leaf top and tire root.

**RUTABAGAS.** Medium to large, uniform throughout, color bright and clean, fresh fine grained. Free from damage caused by freezing, pithiness, growth cracks, insects, disease, or mechanical injury. Leave a 1" top.

**SQUASH** (SUMMER). Sterns must be left on. Pick when small, before maturity when the shell is extremely soft. Uniform in size, shape, and color. Be sure samples are free from any damage or blemishes. May be washed.

**SQUASH (WINTER).** Select mature specimens with shells hardened. Do not wash. Leave stem attached. Uniform in size, shape, and color, free from damage. Extreme size is no advantage.

**TOMATOES.** Use only perfect shaped specimens true to type, smooth, free from cracks, sunscald, or any blemishes. Should be well colored (no green streaks) ripe, but not too ripe. Must be solid. Remove stem, display with blossom end up. Display green tomatoes with the stem on.

**TURNIPS.** Medium size is generally desired as having higher quality. Larger sizes may be bitter, corky, or pithy. All samples should look alike, should be clean and bright in color, but not washed. Remove tops 1 inch above crown. Should be free from damage caused by freezing, pithiness, and secondary rootlets.

#### **VEGETABLES**

- 1 Beans, dwarf horticulture, ½ " stem, (6) Lettuce, (1 head) Beans, green snap, ½ " stem, (6) 2 29 3 Beans, yellow wax, ½ " stem, (6) Onions, red (3) Beans, yellow 1/2" stem, (6) 3A 31 Onions, yellow (3) Beans, pole, ½ " stem, (6) 4 32 Onions, white (3) Beans, Broad Roma, ½ " stem, (6) 32A Onion, largest by weight Beans, purple, 1/2 " stem, (6) 33 Parsley Beans, scarlet runner, 1/2" stem, (6) 5A 33A Parsley, flat leaf, Italian Beans, heirloom, ½" stem, (6) 34 Parsnips (3) 1" top Edamame bean, ½" stem, (6) 5C 35 Peas (6 pods) Beets, 1 1/2 " stem, (6) 6 35A Peas, snap (6) Beets, Chioggia, 11/2" stem, (6) 35B Peas, progress (6) Beets, golden, 1 1/2" stem, (6) Peas, edible pod (6) 36 7 Broccoli (1 head) 38 Peppers, Green Bell (3) 39 Peppers, Red Bell (3) 8 Cabbage, pointed (1 head) 8A Cabbage, flat (1 head) 40 Peppers, Yellow Bell (3) Cabbage, red (1 head) 40A Peppers, yellow banana (3) 10 Cabbage, round (1 head) 40B Peppers, Anaheim (3) 10A Cabbage, savoy (1 head) Cabbage, largest by weight 12 Carrots, long (more than 4" long), (5) 1" top 41B Pepper, Jalapeno (3) 12A Carrots, purple (4" long or longer), (5) 1" top Carrots, short (4" or shorter), (5) 1" top 14 Cauliflower (1 head) 43 15 Celery, (1 bunch with crown) Corn, 3 ears (husks on) 44A Potato, blue (3) 16 16A Corn, white, 3 ears (husks on) 45 Potato, Yukon Gold (3) 16B Mandan Flour Corn, 3 ears (husks on) 16C Corn, white miniature, 3 ears (husks on)
- Cucumbers, pickling, under 4" (2) 18 Cucumbers, pickling, 4" to 6" (2) 19 Cucumbers, slicing, stems on, (2) 19A Cucumber, large (3 ½ # or more by weight) (1) 19B Cucumber, other (yellow) (1) 20 Dill plant, with roots 21 Eggplant (1)
- 22 Garlic, 2" stem, (2) DO NOT BAG! Gourd (1)
- 24 Gourd Mixture (3)
- 25A Spearmint 25B Basil
- 25C Lemon Basil
- 25D Sage
- 25E Golden Sage
- 25F Tarragon 25G Chives
- 25H Thyme
- 25I Lavender
- 25J Oregano
- 25K Herb, other not listed
- 26 Leeks (3)
- Lettuce, leaf (1 bunch w/ crown), no roots
- 27A Lettuce, red leaf (1 bunch w/ crown), no roots

- Onions, green, 6" stem (3) DO NOT BAG

- Peppers, hot (3) Does not include jalapeno
- 41A New Mexico Chili Peppers (3)
- Potato, Russet type, Centennial Butte, Kennebec, Snow Flake, Katahdin, etc. (3)
- Potato, red, Norlands, Pontiacs, etc. (3)
- 44 Potato, Early Ohio, flesh colored skin (3)
- 45A Potato, French fingerlings (3)
- 45B Potato, any other not listed (3)
- 45C Potato, largest by weight
- 46 Pumpkin (1)
- 46A Pumpkin, baby boo (white miniature) (1)
- 46B Pumpkin, baby boo (yellow miniature) (1)
- 47 Pumpkin, largest by weight
- 48 Radishes (3)
- 48A Pad Radishes (3)
- 49 Rutabagas (2)
- 50 Shallots (3)
- 51 Spinach, 1 bunch with crown
- 52 Squash, Acorn (1)
- 53 Squash, Banana (1)
- 54 Squash, Buttercup (1)
- Squash, Hubbard (1)
- Squash, Summer Yellow (1) Does not include zucchini
- 56A Squash, Crookneck (1)
- Squash, Spaghetti (1)
- 57A Squash, Zucchini, longest (1)
- Squash, Zucchini (under 10") (1)
- 58A Squash, French Zucchini (1)
- 58B Squash, Round Zucchini (1)
- 58C Squash, Yellow Zucchini (1)
- 58D Squash, Zephyr (1)

59	Squash, other, not listed (1)	66C	Tomatoes, grape, ripe (3 or more w/stem on)
59A	Squash, oddity (1)	66D	Tomatoes, grape, green (3 or more w/stem on)
59B	Squash, White Bush (1)	67	Turnips (3)
59C	Squash, Yellow Bush (1)	68	Other leaf crops, not listed (include name of item,
60	Squash, largest by weight, (1) Does not include		1)
	Zucchini	68A	Sweet Grass
61	Swiss Chard, 1 bunch with crown, trim root	68B	Artichoke (1)
62	Tomatoes, green, with stem (3)	70	Vegetable Display, 2 or more vegetables
62A	Tomatoes, orange (3)	70A	Unique Vegetable Shape
62B	Tomatoes, Russian (3)	71	Decorated Zucchini
63	Tomatoes, ripe, no stem, (3)	72	Decorated Vegetables, 2 or more vegetables
64	Tomatillos (3)	74A	Kohlrabies (3)
65A	Tomatoes, cherry, ripe with stem, (3)	75	Alfalfa Sprouts
65B	Tomatoes, cherry, yellow or gold with stem (3)	75A	Bean Sprouts
66	Tomatoes, pear (3), either with or without stem	76	Brussel Sprouts (6)
66A	Tomatoes, Roma, ripe, no stem (3)	77	Sunflower for seed (1)
66B	Tomatoes, Roma, green (3 or more w/stem on)	78	Hops (10)

# \*\*\*Please note that the number in parentheses at the end of each lot refers to the number of pieces that must be entered.

#### **FRUITS**

Stems should be on all fruits, except sour cherries, raspberries, & plums. Display small fruits in a white or clear open container on a paper plate.

100	Plate of transparent apples (3)	105	Plate of Whitney crabapples (6
101	Plate of Duchess apples (3)	106	Sour cherries (6)
101A	Red Baron apples (3)	107	Red or black currants (12)
101B	Other apples (3)	108	Strawberries (6)
101C	Haralson apples (3)	109	Raspberries (12)
101D	Sweet Sixteen apples (3)	109A	Raspberries, Yellow (12)
101E	Haralred apples (3)	109B	Black Raspberries (12)
101F	Northern Red Delicious apples (3)	110	Gooseberries (12)
101G	State Fair apples (3)	111	Apricots (3)
101H	Northern Yellow Delicious apples (3)	112	Rhubarb, 3 full stems
101I	Wealthy apples (3)	112A	Fruit Basket
102	Plate of plums (6)	113	Other fruit, not listed (3)
102A	Plate of plums, yellow (6)	114	Decorated Fruit
103	Plate of yellow crabapples (6)	115	Grape, cluster on a vine
104	Plate of red crabapples (6)	116	Cantaloupe (1)

\*\*\*Please note that the number in parentheses at the end of each lot refers to the number of pieces that must be entered.







#### **DEPARTMENT K - NEEDLEWORK - SEWING**

Superintendent: Anna Rhodes (406) 925-1772

Entry: Tuesday, August 31 from 10 a.m. to 8 p.m.

Judging: Wednesday, September 1

#### SPECIAL AWARDS & SPONSORS:

#### **Adult Division**:

**Champion Sewn Garment** - \$10.00 - McIsaac Appraisals

Judge's Choice Sewn Exhibit - \$10.00 - Richard & Dorothy Wheeler

Champion Refurbished Item - \$10.00 - Beaverhead County Fair

Champion Knitted Garment - \$10.00 - Drs. Hunt & Wilson

Champion Knitted Exhibit, other - \$10.00 - High Peaks Federal Credit Union

Champion Crocheted Afghan - \$10.00 -in memory of Myrtle Pewe, Mary Ann Nicholas

Champion Crocheted Item, other - \$10.00 - Dennis and Jerry Jo Rehse

Champion Quilted Garment or Accessory - \$ 10.00 - Dillon Quilters Guild

Champion Machine Quilted Quilt - \$10.00 - Dillon Quilters Guild

Champion Entirely Handmade Quilt - \$10.00 gift certificate - The #1 Ladies Quilt Store

Champion Hand Quilted Quilt - \$10.00 gift certificate - The #1 Ladies Quilt Store

Champion Applique Quilt - \$10.00 - McIsaac Appraisals

Champion Over-All Quilt - \$20.00 - Dillon Quilters Guild

Champion Quilted Wall Hanging - \$10.00 - Richard & Dorothy Wheeler

Champion Framed Needlework - \$10.00 gift certificate - The Gallery

Champion Afghan - \$10.00 - HUB International, Dillon & Ennis

Champion Table Topper - \$10.00 - Sponsor Needed

Champion Framed Counted Cross Stitch - \$ 10.00 gift certificate - The Gallery

Champion Counted Cross Stitch Item, other - \$10.00 gift certificate - The Gallery

Champion Embroidery - \$10.00 - Farmers Union Insurance, Judy Siring Agency

Champion Rug - \$10.00 - McIsaac Appraisals

Judge's Choice Needlework - \$10.00 gift certificate - The Gallery

Judge's Choice Fabric Art - \$10.00 - Richard & Dorothy Wheeler

Judge's Choice Quilt- \$10.00 - Drs. Hunt & Wilson

Superintendent's Choice- \$10.00 - LS Ready Mix

#### Youth Division:

Champion Sewn Exhibit - \$10.00 - Mrs. Buster (Helen) Brown

Reserve Champion Sewn Exhibit - \$5.00 - Mrs. Buster (Helen) Brown

Champion Embroidery or Cross Stitch - \$10.00 gift certificate - The Gallery

Champion Garment - \$10.00 - McIsaac Appraisals

Champion Quilted Exhibit - \$10.00 - Drs. Hunt & Wilson

Champion Crocheted or Knitted Exhibit - \$10.00 - Dillon Dental Clinic

Champion Other Needlework - \$10.00 - Forrester Livestock

Champion Youth under 11 - \$10.00 - Richard & Dorothy Wheeler

Superintendent's Choice- \$10.00 – Richard & Dorothy Wheeler

\*Youth, 11 and under, use Lot # plus Y, and youth, 12-17, use Lot # plus YY; Example 102Y or 102YY.

\*The Superintendents and Judges in Needlework-Sewing (Dept. K), with the permission of the Fair Board, reserve the right to disqualify any entry which is soiled. Two (2) items per lot # acceptable if the items are different (for example: Lot #298 – men's shirt - one shirt has long sleeves and the second shirt has short sleeves).

#### **JUDGING GUIDELINES**

Appropriate use of Materials & Decorations (30 points), Workmanship (30 points), Design and Color (20 points), General Appearance (20 points).



ODOGUET	457	Olavia
CROCHET	157	Gloves
100 Baby afghan or carriage robe	157A	Mittens
101 Afghan, granny squares	157B	Fingerless
102 Afghan, ripple	158	Hat or cap
103 Afghan, shell stitch	159	Hat and/or mitten and/or scarf set
104 Afghan, afghan stitch	160	Pillow
105 Afghan, mile a minute	161	Purse
106 Afghan, other, not listed	162	Tote Bag
107 Bedspread	163	Slippers
108 Buffet or dresser set or scarf	164	Stockings
109 Buffet or dresser set or scarf, crocheted trim	165	Scarf, novelty yarn, worsted
110 Centerpiece, under 15"	165A	Scarf, lace weight yarn
111 Centerpiece, 15" or over	166	Stole or Shawl, novelty yarn
112 Collars	166A	Stole or Shawl, lace weight yarn
	167	
	168	Poncho, cape or capelet
		Cowl or Neck warmer
115 Pillowcases, crocheted trim	169	Sweater, child's cardigan, 2-6 years
115A Blanket, crocheted trim	170	Sweater, child's slipover, 2-6 years
116 Placemats, set of 2	171	Sweater, child's cardigan, 7-12 years
117 Potholders, yarn, set of 2	172	Sweater, child's slipover, 7-12 years
117A Potholders, thread, set of 2	173	Sweater, man's cardigan
118 Purse or Tote	174	Sweater, man's slipover
119 Sweater, child's 2-6 years	175	Sweater, woman's cardigan
120 Sweater, child's 7-12 years	176	Sweater, woman's slipover
121 Sweater, youth over 12 years	177	Sweater, youth's cardigan, over 12 years
122 Sweater, man's	178	Sweater, youth's slipover, over 12 years
123 Sweater, woman's	179	Pet Sweater
124 Tablecloth	180	Suit, woman's two piece
125 Vest	181	Tablecloth
126 Hat or Cap	182	Vest
127 Hat and scarf set	183	Machine knitted item, not infant wear
128 Scarf, Stole or Shawl	184	Dishcloths, matching set of 2
129 Poncho, Cape or Capelet	185	Display of 3 or more knitted items
130 Pillows	186	Other knitted item, not listed
		Other knitted item, not listed
		d Infant Woar 1 year or under
131 Slippers	Knitte	d Infant Wear, 1 year or under
<ul><li>131 Slippers</li><li>132 Novelties</li></ul>	<b>Knitte</b> 190	Booties
<ul><li>131 Slippers</li><li>132 Novelties</li><li>133 Garment Hangers</li></ul>	<b>Knitte</b> 190 191	Booties Cap
<ul><li>131 Slippers</li><li>132 Novelties</li><li>133 Garment Hangers</li><li>134 Dress, other than infant</li></ul>	<b>Knitte</b> d 190 191 192	Booties Cap Dress
<ul> <li>131 Slippers</li> <li>132 Novelties</li> <li>133 Garment Hangers</li> <li>134 Dress, other than infant</li> <li>135 Dishcloths, matching set of 2</li> </ul>	Knitted 190 191 192 193	Booties Cap Dress Machine knit item
<ul> <li>131 Slippers</li> <li>132 Novelties</li> <li>133 Garment Hangers</li> <li>134 Dress, other than infant</li> <li>135 Dishcloths, matching set of 2</li> <li>136 Display of 3 or more knitted items</li> </ul>	Knitted 190 191 192 193 194	Booties Cap Dress Machine knit item Sweater
<ul> <li>131 Slippers</li> <li>132 Novelties</li> <li>133 Garment Hangers</li> <li>134 Dress, other than infant</li> <li>135 Dishcloths, matching set of 2</li> <li>136 Display of 3 or more knitted items</li> <li>137 Other crocheted item, not listed</li> </ul>	Knitted 190 191 192 193 194 195	Booties Cap Dress Machine knit item Sweater Sweater, cap, and booties set
<ul> <li>131 Slippers</li> <li>132 Novelties</li> <li>133 Garment Hangers</li> <li>134 Dress, other than infant</li> <li>135 Dishcloths, matching set of 2</li> <li>136 Display of 3 or more knitted items</li> <li>137 Other crocheted item, not listed</li> <li>Crocheted Infant Wear, 1 year or under</li> </ul>	Knitted 190 191 192 193 194 195	Booties Cap Dress Machine knit item Sweater Sweater, cap, and booties set Mittens
<ul> <li>131 Slippers</li> <li>132 Novelties</li> <li>133 Garment Hangers</li> <li>134 Dress, other than infant</li> <li>135 Dishcloths, matching set of 2</li> <li>136 Display of 3 or more knitted items</li> <li>137 Other crocheted item, not listed</li> <li>Crocheted Infant Wear, 1 year or under</li> <li>140 Booties</li> </ul>	Knitted 190 191 192 193 194 195 196 197	Booties Cap Dress Machine knit item Sweater Sweater, cap, and booties set Mittens Hat and mitten set
<ul> <li>131 Slippers</li> <li>132 Novelties</li> <li>133 Garment Hangers</li> <li>134 Dress, other than infant</li> <li>135 Dishcloths, matching set of 2</li> <li>136 Display of 3 or more knitted items</li> <li>137 Other crocheted item, not listed</li> <li>Crocheted Infant Wear, 1 year or under</li> <li>140 Booties</li> <li>141 Cap</li> </ul>	Knitted 190 191 192 193 194 195	Booties Cap Dress Machine knit item Sweater Sweater, cap, and booties set Mittens
131 Slippers 132 Novelties 133 Garment Hangers 134 Dress, other than infant 135 Dishcloths, matching set of 2 136 Display of 3 or more knitted items 137 Other crocheted item, not listed Crocheted Infant Wear, 1 year or under 140 Booties 141 Cap 142 Dress	Knitted 190 191 192 193 194 195 196 197	Booties Cap Dress Machine knit item Sweater Sweater, cap, and booties set Mittens Hat and mitten set
<ul> <li>131 Slippers</li> <li>132 Novelties</li> <li>133 Garment Hangers</li> <li>134 Dress, other than infant</li> <li>135 Dishcloths, matching set of 2</li> <li>136 Display of 3 or more knitted items</li> <li>137 Other crocheted item, not listed</li> <li>Crocheted Infant Wear, 1 year or under</li> <li>140 Booties</li> <li>141 Cap</li> </ul>	Knitted 190 191 192 193 194 195 196 197 198	Booties Cap Dress Machine knit item Sweater Sweater, cap, and booties set Mittens Hat and mitten set
131 Slippers 132 Novelties 133 Garment Hangers 134 Dress, other than infant 135 Dishcloths, matching set of 2 136 Display of 3 or more knitted items 137 Other crocheted item, not listed Crocheted Infant Wear, 1 year or under 140 Booties 141 Cap 142 Dress	Knitted 190 191 192 193 194 195 196 197 198	Booties Cap Dress Machine knit item Sweater Sweater, cap, and booties set Mittens Hat and mitten set Other knitted infant item, not listed
131 Slippers 132 Novelties 133 Garment Hangers 134 Dress, other than infant 135 Dishcloths, matching set of 2 136 Display of 3 or more knitted items 137 Other crocheted item, not listed Crocheted Infant Wear, 1 year or under 140 Booties 141 Cap 142 Dress 143 Hat and Mitten set	Knitted 190 191 192 193 194 195 196 197 198	Booties Cap Dress Machine knit item Sweater Sweater, cap, and booties set Mittens Hat and mitten set Other knitted infant item, not listed
131 Slippers 132 Novelties 133 Garment Hangers 134 Dress, other than infant 135 Dishcloths, matching set of 2 136 Display of 3 or more knitted items 137 Other crocheted item, not listed Crocheted Infant Wear, 1 year or under 140 Booties 141 Cap 142 Dress 143 Hat and Mitten set 144 Sweater 145 Sweater, cap and booties set	Knitted 190 191 192 193 194 195 196 197 198 QUILT 200	Booties Cap Dress Machine knit item Sweater Sweater, cap, and booties set Mittens Hat and mitten set Other knitted infant item, not listed  SAND QUILTING Crib quilt, appliqued, hand quilted Crib quilt, appliqued, machine quilted
131 Slippers 132 Novelties 133 Garment Hangers 134 Dress, other than infant 135 Dishcloths, matching set of 2 136 Display of 3 or more knitted items 137 Other crocheted item, not listed  Crocheted Infant Wear, 1 year or under 140 Booties 141 Cap 142 Dress 143 Hat and Mitten set 144 Sweater 145 Sweater, cap and booties set 146 Mittens	Knitted 190 191 192 193 194 195 196 197 198 QUILT 200 200A	Booties Cap Dress Machine knit item Sweater Sweater, cap, and booties set Mittens Hat and mitten set Other knitted infant item, not listed  SAND QUILTING Crib quilt, appliqued, hand quilted Crib quilt, appliqued, machine quilted Crib quilt, appliqued, commercially quilted
131 Slippers 132 Novelties 133 Garment Hangers 134 Dress, other than infant 135 Dishcloths, matching set of 2 136 Display of 3 or more knitted items 137 Other crocheted item, not listed Crocheted Infant Wear, 1 year or under 140 Booties 141 Cap 142 Dress 143 Hat and Mitten set 144 Sweater 145 Sweater, cap and booties set	Knitted 190 191 192 193 194 195 196 197 198  QUILT 200 200A 200B 200C	Booties Cap Dress Machine knit item Sweater Sweater, cap, and booties set Mittens Hat and mitten set Other knitted infant item, not listed  SAND QUILTING Crib quilt, appliqued, hand quilted Crib quilt, appliqued, machine quilted Crib quilt, appliqued, commercially quilted Crib quilt, appliqued, tied
131 Slippers 132 Novelties 133 Garment Hangers 134 Dress, other than infant 135 Dishcloths, matching set of 2 136 Display of 3 or more knitted items 137 Other crocheted item, not listed Crocheted Infant Wear, 1 year or under 140 Booties 141 Cap 142 Dress 143 Hat and Mitten set 144 Sweater 145 Sweater, cap and booties set 146 Mittens 147 Other crochet infant wear, not listed	Knitted 190 191 192 193 194 195 196 197 198  QUILT 200 200A 200B 200C 201	Booties Cap Dress Machine knit item Sweater Sweater, cap, and booties set Mittens Hat and mitten set Other knitted infant item, not listed  SAND QUILTING Crib quilt, appliqued, hand quilted Crib quilt, appliqued, machine quilted Crib quilt, appliqued, commercially quilted Crib quilt, appliqued, tied Crib quilt, appliqued, tied Crib quilt, embroidered, hand quilted
131 Slippers 132 Novelties 133 Garment Hangers 134 Dress, other than infant 135 Dishcloths, matching set of 2 136 Display of 3 or more knitted items 137 Other crocheted item, not listed Crocheted Infant Wear, 1 year or under 140 Booties 141 Cap 142 Dress 143 Hat and Mitten set 144 Sweater 145 Sweater, cap and booties set 146 Mittens 147 Other crochet infant wear, not listed  KNITTING	Here (190 191 192 193 194 195 196 197 198 190 200A 200B 200C 201 201A	Booties Cap Dress Machine knit item Sweater Sweater, cap, and booties set Mittens Hat and mitten set Other knitted infant item, not listed  S AND QUILTING Crib quilt, appliqued, hand quilted Crib quilt, appliqued, machine quilted Crib quilt, appliqued, commercially quilted Crib quilt, appliqued, tied Crib quilt, embroidered, hand quilted Crib quilt, embroidered, machine quilted Crib quilt, embroidered, machine quilted
131 Slippers 132 Novelties 133 Garment Hangers 134 Dress, other than infant 135 Dishcloths, matching set of 2 136 Display of 3 or more knitted items 137 Other crocheted item, not listed Crocheted Infant Wear, 1 year or under 140 Booties 141 Cap 142 Dress 143 Hat and Mitten set 144 Sweater 145 Sweater, cap and booties set 146 Mittens 147 Other crochet infant wear, not listed  KNITTING 150 Baby afghan or carriage robe	Knitted 190 191 192 193 194 195 196 197 198 <b>QUILT</b> 200 200A 200B 200C 201 201A 201B	Booties Cap Dress Machine knit item Sweater Sweater, cap, and booties set Mittens Hat and mitten set Other knitted infant item, not listed  SAND QUILTING Crib quilt, appliqued, hand quilted Crib quilt, appliqued, machine quilted Crib quilt, appliqued, commercially quilted Crib quilt, appliqued, tied Crib quilt, embroidered, hand quilted Crib quilt, embroidered, machine quilted Crib quilt, embroidered, commercially quilted
131 Slippers 132 Novelties 133 Garment Hangers 134 Dress, other than infant 135 Dishcloths, matching set of 2 136 Display of 3 or more knitted items 137 Other crocheted item, not listed Crocheted Infant Wear, 1 year or under 140 Booties 141 Cap 142 Dress 143 Hat and Mitten set 144 Sweater 145 Sweater, cap and booties set 146 Mittens 147 Other crochet infant wear, not listed  KNITTING 150 Baby afghan or carriage robe 151 Afghan	Knitted 190 191 192 193 194 195 196 197 198  QUILT 200 200A 200B 200C 201 201A 201B 201C	Booties Cap Dress Machine knit item Sweater Sweater, cap, and booties set Mittens Hat and mitten set Other knitted infant item, not listed  SAND QUILTING Crib quilt, appliqued, hand quilted Crib quilt, appliqued, machine quilted Crib quilt, appliqued, tied Crib quilt, appliqued, tied Crib quilt, embroidered, hand quilted Crib quilt, embroidered, machine quilted Crib quilt, embroidered, commercially quilted Crib quilt, embroidered, commercially quilted Crib quilt, embroidered, tied
131 Slippers 132 Novelties 133 Garment Hangers 134 Dress, other than infant 135 Dishcloths, matching set of 2 136 Display of 3 or more knitted items 137 Other crocheted item, not listed Crocheted Infant Wear, 1 year or under 140 Booties 141 Cap 142 Dress 143 Hat and Mitten set 144 Sweater 145 Sweater, cap and booties set 146 Mittens 147 Other crochet infant wear, not listed  KNITTING 150 Baby afghan or carriage robe 151 Afghan 152 Bedspread	Knitted 190 191 192 193 194 195 196 197 198  QUILT 200 200A 200B 200C 201 201A 201B 201C 202	Booties Cap Dress Machine knit item Sweater Sweater, cap, and booties set Mittens Hat and mitten set Other knitted infant item, not listed  SAND QUILTING Crib quilt, appliqued, hand quilted Crib quilt, appliqued, machine quilted Crib quilt, appliqued, commercially quilted Crib quilt, appliqued, tied Crib quilt, embroidered, hand quilted Crib quilt, embroidered, machine quilted Crib quilt, embroidered, commercially quilted Crib quilt, embroidered, tied Crib quilt, embroidered, tied Crib quilt, hand pieced, hand quilted
131 Slippers 132 Novelties 133 Garment Hangers 134 Dress, other than infant 135 Dishcloths, matching set of 2 136 Display of 3 or more knitted items 137 Other crocheted item, not listed Crocheted Infant Wear, 1 year or under 140 Booties 141 Cap 142 Dress 143 Hat and Mitten set 144 Sweater 145 Sweater, cap and booties set 146 Mittens 147 Other crochet infant wear, not listed  KNITTING 150 Baby afghan or carriage robe 151 Afghan 152 Bedspread 153 Centerpiece or Doily, under 15"	Knitted 190 191 192 193 194 195 196 197 198  QUILT 200 200A 200B 200C 201 201A 201B 201C 202 202A	Booties Cap Dress Machine knit item Sweater Sweater, cap, and booties set Mittens Hat and mitten set Other knitted infant item, not listed  SAND QUILTING Crib quilt, appliqued, hand quilted Crib quilt, appliqued, machine quilted Crib quilt, appliqued, commercially quilted Crib quilt, appliqued, tied Crib quilt, embroidered, hand quilted Crib quilt, embroidered, machine quilted Crib quilt, embroidered, commercially quilted Crib quilt, embroidered, tied Crib quilt, hand pieced, hand quilted Crib quilt, hand pieced, machine quilted Crib quilt, hand pieced, machine quilted
131 Slippers 132 Novelties 133 Garment Hangers 134 Dress, other than infant 135 Dishcloths, matching set of 2 136 Display of 3 or more knitted items 137 Other crocheted item, not listed Crocheted Infant Wear, 1 year or under 140 Booties 141 Cap 142 Dress 143 Hat and Mitten set 144 Sweater 145 Sweater, cap and booties set 146 Mittens 147 Other crochet infant wear, not listed  KNITTING 150 Baby afghan or carriage robe 151 Afghan 152 Bedspread 153 Centerpiece or Doily, under 15" 154 Centerpiece or Doily, over 15"	Knitted 190 191 192 193 194 195 196 197 198  QUILT 200 200A 200B 200C 201 201A 201B 201C 202 202A 202B	Booties Cap Dress Machine knit item Sweater Sweater, cap, and booties set Mittens Hat and mitten set Other knitted infant item, not listed  SAND QUILTING Crib quilt, appliqued, hand quilted Crib quilt, appliqued, machine quilted Crib quilt, appliqued, commercially quilted Crib quilt, appliqued, tied Crib quilt, embroidered, hand quilted Crib quilt, embroidered, machine quilted Crib quilt, embroidered, tied Crib quilt, embroidered, tied Crib quilt, hand pieced, hand quilted Crib quilt, hand pieced, machine quilted Crib quilt, hand pieced, machine quilted Crib quilt, hand pieced, commercially quilted Crib quilt, hand pieced, commercially quilted
131 Slippers 132 Novelties 133 Garment Hangers 134 Dress, other than infant 135 Dishcloths, matching set of 2 136 Display of 3 or more knitted items 137 Other crocheted item, not listed Crocheted Infant Wear, 1 year or under 140 Booties 141 Cap 142 Dress 143 Hat and Mitten set 144 Sweater 145 Sweater, cap and booties set 146 Mittens 147 Other crochet infant wear, not listed  KNITTING 150 Baby afghan or carriage robe 151 Afghan 152 Bedspread 153 Centerpiece or Doily, under 15"	Knitted 190 191 192 193 194 195 196 197 198  QUILT 200 200A 200B 200C 201 201A 201B 201C 202 202A	Booties Cap Dress Machine knit item Sweater Sweater, cap, and booties set Mittens Hat and mitten set Other knitted infant item, not listed  SAND QUILTING Crib quilt, appliqued, hand quilted Crib quilt, appliqued, machine quilted Crib quilt, appliqued, commercially quilted Crib quilt, appliqued, tied Crib quilt, embroidered, hand quilted Crib quilt, embroidered, machine quilted Crib quilt, embroidered, commercially quilted Crib quilt, embroidered, tied Crib quilt, hand pieced, hand quilted Crib quilt, hand pieced, machine quilted Crib quilt, hand pieced, machine quilted

	Crib quilt, machine pieced, machine quilted	225	Pillow, other not listed
203B	Crib quilt, machine pieced, commercially quilted	226	Clothing, quilted
203C	Crib quilt, machine pieced, tied	227	Purse or tote bag, quilted
204	Crib quilt, combination of techniques, hand	228	Wall Hanging, appliqued, hand quilted
	quilted	228A	Wall Hanging, appliqued machine quilted
204A	Crib quilt, combination of techniques, machine	228B	Wall Hanging, appliqued, commercially quilted
	quilted	228C	Wall Hanging, appliqued, tied
204B	Crib quilt, combination of techniques,	229	Wall Hanging, embroidered, hand quilted
2070	commercially quilted	229A	Wall Hanging, embroidered, machine quilted
2040			
	Crib quilt, combination of techniques, tied	229B	Wall Hanging, embroidered, commercially
205	Crib quilt, whole fabric, hand quilted		quilted
206	Crib quilt, other not listed	229C	Wall Hanging, embroidered, tied
207	Quilt, appliqued, hand quilted	230	Wall Hanging, hand pieced, hand quilted
	Quilt, appliqued machine quilted	230A	Wall Hanging, hand pieced, machine quilted
207B	Quilt, appliqued, commercially quilted	230B	Wall Hanging, hand pieced, commercially
207C	Quilt, appliqued, tied		quilted
208	Quilt, embroidered, hand quilted	230C	Wall Hanging, hand pieced, tied
208A	Quilt, embroidered, machine quilted	231	Wall Hanging, machine pieced, hand quilted
	Quilt, embroidered, commercially quilted	231A	Wall Hanging, machine pieced, machine
	Quilt, embroidered, tied		quilted
	Quilt, hand pieced, hand quilted	231B	Wall Hanging, machine pieced, commercially
	Quilt, hand pieced, machine quilted	2010	quilted
	Quilt, hand pieced, machine quited  Quilt, hand pieced, commercially quilted	231C	Wall Hanging, machine pieced, tied
		232	Wall Hanging, combination of techniques,
	Quilt, hand pieced, tied	232	
210	Quilt, machine pieced, hand quilted	0004	hand quilted
	Quilt, machine pieced, machine quilted	232A	Wall Hanging, combination of techniques,
	Quilt, machine pieced, commercially quilted		machine quilted
	Quilt, machine pieced, tied	232B	Wall Hanging, combination of techniques,
211	Quilt, combination of techniques, hand quilted		commercially quilted
211A	Quilt, combination of techniques, machine	232C	Wall Hanging, combination of techniques, tied
	quilted	233	Wall Hanging, seasonal, hand quilted
211B	Quilt, combination of techniques, commercially	233A	Wall Hanging, seasonal, machine quilted
	quilted	233B	Wall Hanging, seasonal, commercially quilted
211C	Quilt, combination of techniques, tied	233C	Wall Hanging, seasonal, tied
212	Quilt, sampler, hand quilted	234	Table runner, hand quilted
	Quilt, sampler, machine quilted	234A	Table runner, machine quilted
	Quilt, sampler, commercially quilted	234B	Table runner, commercially quilted
	Quilt, sampler, tied	235	Table topper, hand quilted
	Quilt, seasonal, hand quilted	235A	
213	Quilt, seasonal, machine quilted		Table topper, machine quilted
	Quilt, seasonal, machine quilted	235B	Table topper, commercially quilted
	Quilt, seasonal, commercially quilted	236	Placemats, hand quilted
	Quilt, seasonal, tied	236A	Placemats, machine quilted
214	Quilt, whole fabric, hand quilted	237	Lap quilt, pieced, hand quilted
	Quilt, whole fabric, machine quilted	237A	Lap quilt, pieced, machine quilted
	Quilt, whole fabric, commercially quilted	237B	Lap quilt, pieced, commercially quilted
214C	Quilt, whole fabric, tied	237C	Lap quilt, pieced, tied
215	Quilt, crazy quilt	238	Lap quilt, other technique, hand quilted
216	Quilt, wool applique	238A	Lap quilt, other technique, machine quilted
217	Quilt, judged on quilting only	238B	Lap quilt, other technique, commercially quilted
218	Quilt, paper pieced	238C	Lap quilt, other technique, tied
219	Quilt, made by a group (for example: raffle quilt	239	Lap quilt, flannel, hand quilted
•	or charity fundraiser)	239A	Lap quilt, flannel, machine quilted
2194	Quilt made by a group (for example: block	239B	Lap quilt, flannel, commercially quilted
210/1	exchange, round robin or draw block)	239C	Lap quilt, flannel, tied
220	Quilt, other not listed	240	Quilt with a Tale to Tell (Historical significance;
		Z <del>+</del> U	
221	Pillow, hand pieced		for example: started by your Great
222	Pillow, machine pieced	044	Grandmother & completed by you)
223	Pillow, stamped design or panel	241	Rag Quilt
224	Pillow, applique	242	Chenille Blanket or Throw

243 Miniature quilt (under 12" by 12")	321 Sweatshirt		
Other quilted item, not listed	322 Suit, lined		
Other crazy quilted item, not listed	323 Suit, unlined		
	324 T-Shirt		
SEWING	325 Underwear		
Infant 2 years and under	326 Costumes		
250 Coat	327 Dusters		
251 Dress	328 Vest		
252 Ensemble (3 pieces)	329 Other item, not listed		
253 Nightwear	WOMEN		
254 Outfit (2 pieces)	340 Dressy blouse		
255 Pants or bib overalls	341 Casual blouse		
256 Shirt and blouse	342 Blouse, western		
257 Sweatshirt	343 Coat		
258 T-Shirt	344 Dress, formal		
259 Jumper or Jumpsuit	345 Dress, casual or work		
260 Other garment, not listed Child's 2-6 years	346 Dress, bridal		
270 Coat	347 Ensemble (3 pieces) 348 Jacket, lined		
271 Dress	349 Jacket, unlined		
271 Bless 272 Ensemble (3 pieces)	350 Jumper or jumpsuit		
273 Nightwear	351 Lingerie, slips		
274 Outfit (2 pieces)	352 Lingerie, other item not listed		
275 Pants or bib overalls	353 Nightwear		
276 Shirt and blouse	354 Outfit (2 pieces)		
277 Sweatshirt	355 Pants		
278 T-Shirt	356 Robe		
279 Jumper or jumpsuit	357 Skirt		
280 Undergarment	358 Suit, lined		
281 Costume	359 Suit, unlined		
282 Other garment, not listed	360 Swimwear		
Youth 7-15 years	361 Sweatshirt		
290 Coat	362 T-Shirt		
291 Dress	363 Vest		
292 Ensemble (3 pieces)	364 Wool Blend Entry		
293 Nightwear	365 100% Wool Entry		
294 Outfit (2 pieces)	366 Costumes		
295 Pants or bib overalls	367 Garment sewn from pre-printed panel		
296 Shirt and blouse	368 Other garment, not listed		
297 Sweatshirt			
298 T Shirt	REFURBISHED ARTICLE		
299 Jumper or jumpsuit	(include picture of item before refurbishing if possible)		
300 Undergarment	370 Scarf		
301 Costume	371 Child clothing		
302 Vest	372 Adult clothing		
303 Skirt	373 Apron		
304 Other garment, not listed	374 Blanket		
MEN	375 Pillow		
310 Coat	376 Bag or Tote		
311 Down filled garment	376A Purse or Clutch		
312 Ensemble (3 pieces)	377 Holiday		
313 Jacket	378 Table topper		
314 Nightwear	379 Other item not listed		

#### **MISCELLANEOUS SEWING**

379 Other item, not listed

380 Aprons

316 Pants

317 Robe

318 Shirt

315 Outfit (2 Pieces)

319 Shirt, stretch terry or velour 320 Shirt, western

- 381 Buffet or dresser set or scarf
- 382 Display, done by group (minimum of 3 items)

383 Display, done by individual (minimum of 3 items) 384 Hat or cap 385 Lunch cloth and napkins 386 Lunch cloth only 387 Smocking, garment	447D Picture, under 8"x10", Verse 447E Picture, under 8"x10", People 447F Picture, under 8"x10", Other 448 Picture, 8"x 10" to 11" x 14", Sampler
388 Smocking, pillow	448A Picture, 8"x 10" to 11" x 14", Animal Life
389 Smocking, other item	448B Picture, 8"x 10" to 11" x 14", Still Life
390 Placemats, set of 2	448C Picture, 8"x 10" to 11" x 14", Flowers
391 Potholders or mitts, set of 2	448D Picture, 8"x 10" to 11" x 14", Verse
392 Purse	448E Picture, 8"x 10" to 11" x 14", People
393A Tote Bag 394 Quiet Book	448F Picture, 8"x 10" to 11" x 14", Other 449 Picture, 11"x I4" to 16" x 20", Sampler
395 Slippers	449A Picture, 11"x I4" to 16" x 20", Animal Life
396 Tablecloth	449B Picture, 11"x I4" to 16" x 20", Still Life
396A Table topper	449C Picture, 11"x I4" to 16" x 20", Flowers
397 Pillow	449D Picture, 11"x I4" to 16" x 20", Verse
398 Pillow case	449E Picture, 11"x I4" to 16" x 20", People
399 Doll clothes	449F Picture, 11"x I4" to 16" x 20", Other
400 Holiday	450 Picture, over 16"x20", Sampler
400A Holiday stocking	450A Picture, over 16"x20", Animal Life
401 Other item, not listed	450B Picture, over 16"x20", Still Life
DOLLS TOVE & STUEEED ANIMALS	450C Picture, over 16"x20", Flowers
DOLLS, TOYS & STUFFED ANIMALS DOLLS	450D Picture, over 16"x20", Verse 450E Picture, over 16"x20", People
410 Crocheted toy dolls	450F Picture, over 16"x20", Other
411 Crocheted decorative dolls, fine thread	451 Item worked on 22 Hardanger or smaller
412 Crocheted decorative dolls, yarn	452 Item worked on 18 count Aida
413 Sewn dolls, fancy dressed	453 Item worked on linen
414 Sewn dolls, soft sculpture	454 Cross stitch set (2 or more pictures)
415 Sewn dolls, stuffed	454A Cross stitch set (2 or more items)
415A Sewn dolls, character dolls	455 Cross stitch table linen
416 Sewn dolls, pillowcase	456 Other Cross stitch item, not listed
417 Knitted dolls	ODEWE
418 Doll wardrobe, sewn	CREWEL
<ul><li>419 Doll wardrobe, knitted or crocheted</li><li>420 Doll wardrobe, combination of techniques</li></ul>	460 Picture under 11"x 14" 461 Picture over 11"x 14"
TOYS (Not animals or dolls)	462 Pillow
425 Crocheted stuffed toy	463 Other crewel item, not listed
426 Knitted stuffed toy	The state of the s
427 Sewn stuffed toy	HARDANGER EMBROIDERY
ANIMALS	465 Hardanger Picture
430 Crocheted stuffed animal	466 Hardanger Centerpiece
431 Knitted stuffed animal	467 Hardanger, other not listed
432 Sewn stuffed animal	EMBROIDERY
433 Sewn stuffed animal, decorative 434 Sewn Teddy Bear	EMBROIDERY  475 Puffet or dropper not or coorf
434 Sewn Teddy Bear 435 Sewn Teddy Bear with movable joints	475 Buffet or dresser set or scarf 476 Picture, cross stitch (stamped)
433 Sewii reddy bear with movable joints	477 Picture, other embroidery
COUNTED CROSS STITCH	478 Pillow, cross stitch (stamped)
440 Bell pull	479 Pillow, other embroidery
441 Bookmark	480 Pillowcases, stamped cross stitch, set of 2
442 Afghan	481 Pillowcases, color embroidery, set of 2
443 Garment	482 Pillowcases, cutwork, set of 2
444 Bibs, towels or potholders	483 Pillowcases, white embroidery, set of 2
445 Holiday object or design	484 Tablecloth, stamped cross stitch
446 Pillow	485 Tablecloth, cutwork
447 Picture, under 8"x 10", Sampler 447A Picture, under 8"x 10", Animal Life	486 Tablecloth, other embroidery 487 Tea or dish towels, set of 2 or more
447A Picture, under 8 x 10 , Arithai Life 447B Picture, under 8 x 10", Still Life	488 Chicken Scratched item
TTID I IOLUIC, UIIUOI O X IO, OLIII LIIC	TOO OTHERED CONTROLLED INC.

- 489 Guest towels
- 490 Candlewicked item
- 491 Punch needle embroidered item
- 492 Silk ribbon embroidery, picture
- 493 Silk ribbon embroidery, other
- 494 Brazilian Embroidery
- 495 Other embroidered item, not listed

#### **LATCH HOOK**

- 500 Pillow
- 501 Wall Hanging or Rug
- 502 Other latch hook items, not listed

#### **TATTING**

- 505 Centerpiece
- 506 Doilies, set of three
- 507 Dresser or buffet set or scarf (tatted lace trim)
- 508 Pillowcase, set of 2 (tatted lace trim)
- 509 Other tatting, not listed

#### **NEEDLEPOINT & PLASTIC CANVAS**

- 510 Pillow
- 511 Picture
- 512 Needlepoint, long stitch
- 513 Plastic canvas item, small mesh
- 514 Plastic canvas item, large mesh
- 515 Plastic canvas set (2 or more items)
- 516 Other needlepoint or plastic canvas item, not listed

#### **MISCELLANEOUS NEEDLEWORK**

- 520 Belts
- 521 Dresser or buffet set or scarf, appliqued
- 522 Exhibit of needlework, entrant 65-70 years old
- 523 Exhibit of needlework, entrant 71-75 years old
- 524 Exhibit of needlework, entrant 76-80 years old
- 525 Exhibit of needlework, entrant over 80 years old
- 526 Folded Star item
- 527 Handkerchiefs, set of 2
- 528 Holiday wall hanging
- 529 Holiday tree skirt
- 530 Other holiday item, not listed
- 531 Lace Net Darning item

- 532 Picture, other needlework, not listed
- 533 Pillow, other needlework, not listed
- 534 Pillowcases, applique, set of 2
- 535 Pillowcases, textile or tube painted, set of 2
- 536 Pillowcases, other needlework, not listed, set of 2
- 537 Potholders, other needlework, not listed, set of 2
- 538 Swedish darning and weaving
- 539 Tablecloth, tube or textile painted
- 540 Tablecloth, other needlework, not listed
- 541 Tea or dish towels, applique
- 542 Tea or dish towels, textile or tube painted
- 543 Tea or dish towels, other needlework, not listed
- 544 Towel set: bath, hand, and wash cloth
- 545 Towels, crocheted or knitted tops
- 546 Fabric stiffened item
- 547 Pin Cushion, any type sewn, crocheted, embroidered, etc.
- 548 Wool Applique
- 549 Other needlework item, not listed

#### **RUGS**

- 560 Braided rug, wool
- 560A Braided rug, cotton
- 561 Crocheted rug
- 562 Loomwoven rug
- 563 Hooked rug
- 564 Wool Penny rug (table ring)
- 565 Other rug, not listed

#### **SPINNING & WEAVING**

- 570 Yarn 100% wool
- 571 Yarn Blended fiber
- 572 Woven Placemats (set of 2) or table runner
- 573 Woven Potholders, set of
- 574 Woven garment
- 575 Woven, Other item

#### **MOUNTAINEERING WEAR**

- 580 Coat, leather or animal skin
- 581 Hat, coonskin type
- 582 Gloves or moccasins, leather
- 583 Other garment, leather or animal skin
- 584 Other item, leather or animal skin



#### **DEPARTMENT L**

#### DRAWING & PAINTING, PHOTOGRAPHY, HOBBIES & CRAFTS

Superintendent: Sinikka Andrus (406) 835-3881

Entry: Tuesday, August 31 from 10 a.m. to 8 p.m.

Judging: Wednesday, September 1

#### **SPECIAL AWARDS:**

Best of Show, Adult - Arts & Hobbies Building - Judges Choice - \$20.00 - Turner Ranch Properties

Best of Show, Youth - Arts & Hobbies Building - Judges Choice - \$10.00 - LS Ready Mix

Superintendent Award, Adult - \$10.00 - Sponsor Needed

Superintendent Award, Youth - \$10.00 - Dillon Dental Clinic

Most Creative Adult - \$10.00 - Sponsor Needed

Most Creative Youth - \$10.00 - Dillon Dental Clinic

Most Unique Exhibit - \$10.00 - The Bookstore

**Champion Youth Exhibitor -** \$20.00 - Cathy Weber, Art maker (Awarded to a youth who shows enthusiasm for the arts through multiple entries in Drawing, Painting, Photography, Hobbies & Crafts)

#### **Drawing & Painting**

Best of Show, Thru Age 8 - 2 awards @ \$10.00 - Windmill Livestock, Tom & Sharon Rice; Dennis & Jerry Jo Rehse

Best of Show, Ages 9-11 - 2 awards @ \$10.00 - Forrester Livestock and McIsaac Appraisals

Best of Show, Ages 12-14 - 2 awards @ \$10.00 - High Peaks Federal Credit Union; Dennis & Jerry Jo Rehse

Best of Show, Ages 15-17 - \$10.00 - Cathy Weber, Art maker

Best of Show, Adult - \$10.00 - Dillon Soroptimist Club

Champion Drawing, Youth - \$10.00 - Cathy Weber, Art maker

Champion Drawing, Adult - \$10.00 - Cathy Weber, Art maker

Champion Pencil Drawing, Youth - \$10.00 - Turner Ranch Properties

Champion Pencil Drawing, Adult - \$10.00 - Jeannette Redfield & Donna Sprinkle - In memory of Patricia Redfield

Champion Painting, Youth - \$ 10.00 - Russ & Anna Jeanne Stewart Memorial Award by their family

Champion Painting, Adult - \$ 10.00 - Stockman Bank

Champion Oil Painting, Youth - \$10.00 - The Crossing Bar & Grill

Champion Oil Painting, Adult - \$10.00 - Kiwanis Club of Dillon

Champion Watercolor, Youth - \$10.00 - Turner Ranch Properties

Champion Watercolor, Adult - \$10.00 - Turner Ranch Properties

#### **Photography**

Most Outstanding Photograph - \$25.00 - Bill Howard Sampson

Champion Photograph, Youth - \$10.00 - Dillon Tribune

Champion Photograph, Adult - \$10.00 - Dillon Tribune

Best Farm Photo - \$15.00 - Bill Howard Sampson

Best Humorous Photograph - \$10.00 - Dillon Tribune

Best Photograph of "A County Fair" (any Fair), Color/BW - \$15.00 - Madison Co. Fair & Rodeo

#### **Hobbies and Crafts**

Most Outstanding Exhibit, Thru Age 8 - 2 awards \$10.00 each - Vigilante Electric Co-op

Most Outstanding Exhibit, Ages 9-11 - 2 awards @ \$10.00 - Terry Johnson & Elaine Husted

Most Outstanding Exhibit, Ages 12-14 -2 awards @ \$10.00 - The Crossing Bar & Grill

Most Outstanding Exhibit, Ages 15-17 - \$10.00 - Vigilante Electric Co-op, Inc.

Most Outstanding Exhibit, Adult - \$10.00 - Dr. Ron Loge

Champion Leatherwork, Youth - \$10.00 - Frecker's Saddlery

Champion Leatherwork, Adult - \$10.00 - Frecker's Saddlery

Champion Woodwork, Youth - \$10.00 - KDBM/KBEV

Champion Woodwork, Adult - \$10.00 - McIsaac Appraisals

Champion Framed Exhibit - \$10.00 gift certificate - The Gallery

#### **General Rules:**

- 1. Amateur exhibits only (provides no more than 50% of income).
- 2. All hanging exhibits must have a safe, secure hanging device. (see below)\*
- 3. Exhibits must have all entry forms and tags filled out. No late entries will be accepted.
- 4. Cover any signatures so that the artist's identity is not readily apparent to the judge.
- 5. Entries which demonstrate sewing as the primary focus should be taken to the Needlework Department.

Note: A 3x5 card with explanatory notes, secured to a unique entry, is acceptable and useful for the judge.

Youth: Add 'Y' to lot number (e.g. 101Y), and designate age on both the entry form & tag.

Entries will be judged in the following age groups:

Thru age 8

Ages 9-11

Ages 12-14

Ages 15-17

Adult: Ages 18 & over.

Senior: Ages 65 & over. Add 'S' to the lot number (e.g. 101S). If you are 65 or older, you are not required to (but you may) enter under the Senior age group.

Handicapped: Ages 18 & over. Add 'H' to the lot number (e.g. 101H).

\*Acceptable Hanging Fixtures: To protect your work from damage, and to maintain uniformity in displays, all drawing, painting, and photography exhibits must have an adequate hanger. These may include: Youth under 12 years old may use construction paper. Ages 12 through adult must use: card stock, poster or foam board, shrink wrap, or traditional framing.

#### **Drawing, Painting, & Photography - Definitions:**

Abstract—represents recognizable reality, but with non-traditional methods; using shapes, forms, colors and textures.

Computer Art—any piece of art created using computer software. May include virtual painting & sketching, 3D art, etc.

Enhanced photos—digitally manipulated to <u>dramatically</u> enhance or modify color, motion, shape, design, etc. Monochrome—varying tones of a single color; such as black & white (grey-scale), sepia, etc.

Portrait—human form from the shoulders up.

Still Life—depiction of inanimate objects (traditionally bowls of fruit & flowers, etc.).

#### **Hobbies & Crafts - Definitions:**

Batik—dyeing fabric, having first applied wax to the parts to be left undyed.

Intaglio—engraved design into a material.

Lapidary—cutting, polishing, or engraving stones & gems.

Mobile—a decorative structure, suspended from the ceiling to turn freely in the air.

Quilling—an ornamental style of shaping paper or fabric in delicate pleats and cylindrical folds, etc.

#### **Division I – Drawing & Painting**

- 1. Each exhibitor may enter 2 items per lot number.
- 2. **Filling out tags:** First, identify the <u>medium</u> of your piece of art, and write down the number (including the dash!) under "Lot #" of the tag. Then select the <u>subject</u> of your art, and add the appropriate number (e.g. 05-304). Lastly, indicate age group, if applicable.

#### **Standards for Judging Drawing & Painting**


Skillfulness of medium, uniqueness & creativity, visual appeal, appropriate theme, apparent statement.

#### Medium

- 01- Acrylic
- 02- Chalk
- 03- Charcoal
- 04- Colored Pencil
- 05- Computer Art
- 06- Crayon
- 07- Felt-tip Marker
- 08- Mixed Media
- 09- Oil
- 10- Pastel (oil or chalk)
- 11- Pen & Ink
- 12- Pencil
- 13- Tempera
- 14- Watercolor

#### Subject

- 301 abstract
- 302 animal
- 303 cartooning
- 304 fantasy
- 305 human form
- 306 portrait
- 307 still life
- 308 floral
- 309 landscape
- 310 waterscape
- 311 architecture
- 312 machinery
- 313 vehicle
- 314 patriotic
- 315 calligraphy
- 316 lettering
- 317 other



#### **Division II – Photography**

- 1. Only 1 entry per lot number.
- 2. Minimum size 3x5". No maximum size.
- 3. Entries in the Photomontage and Photo Series categories must be presented in a single unit.
- 4. **Filling out tags:** First, identify the <u>type</u> of your photograph, and write down the letter (including the dash!) under Lot #" of the tag. Then select the <u>subject</u> of your photo, and add the appropriate number (e.g. C-23). Lastly, indicate age group, if applicable.

#### **Standards for Judging Photographs**

Appropriate framing, cropping, focus, lighting, overall appeal, uniqueness & creativity.

#### Type

C- Color M- Monochrome E- Enhanced

#### Subject

#### Animals

21 birds
22 domestic single
23 domestic groups
24 domestic w/ people
25 insects

26 wildlife single 27 wildlife groups

28 wildlife w/ people

People

31 babies 32 children 33 family life

34 human form 35 portrait

36 people in groups **Events & Activities** 

41 celebrations, any event

42 past fair, rodeo, or parade

43 seasonal

44 hunting & fishing 45 farm & ranch life

**Nature** 

51 sunrise or sunset

52 floral 53 landscape 54 waterscape 55 skyline

56 plant 57 rock

#### **Theme**

61 emotions 62 humorous

63 fantasy

64 patriotic

65 reflections 66 shadows

67 story

68 western

69 abstract

70 still life

71 action

72 vintage, antique, nostalgia

#### **Machines & Things**

81 architecture

82 playground

83 pedal vehicle

84 wagons & carriages

85 horse-drawn farm machines

86 power farm machines

87 automobiles (incl. trucks & buses)

88 trains & railways

89 airplanes, helicopters, kites, balloons, etc.

90 ships & boats

91 other machine

#### Miscellany

95 photomontage96 photo series

97 other



#### **Division III – Hobbies & Crafts**

- 1. Only 1 entry per lot number.
- 2. Lego Entries: To prevent loss of parts, all entries must be either glued together as a single unit, or contained and secured in a cellophane wrapped box, sturdy base, or diorama.
- 3. Refurbished Item: Include a before photo, and/or explanatory note of the process involved.

#### **Standards for Judging Hobbies & Crafts**

Skillfulness of medium, uniqueness & creativity, visual appeal.

Books	Leatherwork	Traditional Arts
101 bookbinding	161 kit	231 baskets & weaving
102 decorative/themed journal	162 tooling	232 candles
103 scrapbook	163 weaving & sewing	233 dried flowers in a frame
104 themed sketchbook	Lego Creations	234 tole-painting
Clay	171 kit	235 quilling
111 ceramic, chalked	172 original	Woodwork
112 ceramic, glazed	173 combo (kit & original)	241 kit
113 ceramic, stained	Mosaic	242 birdhouse
114 polymer clay creation	181 stepping stones	243 furniture
115 pottery, hand	182 wall-hanging	244 hand carved
116 pottery, wheel	183 other	245 machine & hand
Fabric Craft (not sewn)	Paper Craft	246 pieced
121 batik	191 coloring book page	247 wood-burning
122 felt creation	192 construction paper object	Any Media
123 macramé	193 paper bag craft	251 coaster
124 painted	194 papier mâché	252 collage
125 tie dye	195 cards	253 collections
126 woven	196 cards, set	254 diorama
127 fabric craft, other	Sculpture	255 dolls
Glass	201 clay	256 educational project
131 stained glass, kit	202 metal	257 hats
132 stained glass, original	203 wood	258 mask
133 glass blowing	204 other	259 mobiles
134 other	Soap	260 wall-hanging
Jewelry	211 bar soap, kit	261 refurbished item (see
141 kit	212 bar soap, original	above)
142 set	213 liquid soap, kit	Miscellany
143 beads, pony	214 liquid soap, original	271 bead craft, not jewelry
144 beads, seed	215 soap carving	272 Perler bead craft
145 beads, other	216 gift arrangement	273 duct tape craft
146 enamel	Themed Craft	274 epoxy resin craft
147 intaglio or cameo	221 Christmas, kit	275 metalwork
148 lapidary	222 Christmas, original	276 model kits
149 metalwork	223 other holiday, kit	277 paint-by-number
150 shellwork	224 other holiday, original	278 pet rock
151 other	225 ethnic theme, any media	279 sand creation
	226 hunting & fishing craft	280 scratch art
	227 wreaths, any media	281 string art
		282 mixed media

#### **DEPARTMENT M - FLORICULTURE**

Cut Flowers, Container Plants, Planters, Yards and Designs Superintendent: Mary Kemph (406) 925-2903 and Cathy Speich-Ferguson (406) 925-1994

Entry: Tuesday, August 31 from 10 a.m. to 8 p.m.

Judging: Wednesday, September 1

(THE PUBLIC IS ENCOURAGED TO ATTEND OPEN JUDGING; JUDGING STARTS AT NOON)

#### SPECIAL AWARDS & SPONSORS:

#### **Adult Division Awards:**

#### **Division I ~ Cut Flowers**

Best Achillea - in memory of Relland England - \$10.00 - Dillon Garden Club

Best Aster - in honor of Eileen Stephens - \$10.00 - Rocky Mountain ATM

Best Bachelor Button - in memory of Lyda Nelson - \$10.00 - Dillon Garden Club

Best Begonia - in memory of Gloria Broksle - \$10.00 - Dillon Garden Club

Best Bells of Ireland - in memory of Rollie Atkinson - \$10.00 - Dillon Garden Club

Best Calendula - in honor of Jackie Howery - \$10.00 - Dillon Garden Club

Best Cosmos - \$10.00 - Jeannette Redfield & Donna Sprinkle

Best Dahlia - in memory of Bob Mobley - \$10.00 - Dillon Garden Club Best Daisy - in memory of Bob Hamel - \$10.00 - Dillon Garden Club

Best Gladiola - in memory of Evelyn Robertson - \$10.00 - Beaverhead Co. Fair

Best Lily - in memory of Carl Hollensteiner - \$10.00 - Dr. Ron Loge

Best Marigold - in memory of Sen. Everett Dirksen - \$10.00 - Dillon Garden Club

Best Pansy - in memory of Rev. HN Tragitt - \$10.00 - Buds 'n' Blooms Garden Club, Sheridan

Best Petunia - in honor of Bob & Jean Thomas - \$10.00 - Dillon Garden Club

Best Poppy - in honor of Harriet Watkins - \$10.00 - Womack's Printing Place

Flanders Field Red Single Poppy Award - \$10.00 - American Legion Auxiliary

Best Phlox - in memory of Rose Swetish - \$10.00 - Womack's Printing Place

Best Rose - \$10.00 - City of Dillon

Best Snapdragon - in memory of Katherine Chaffin - \$10.00 - McIsaac Appraisals

Best Sunflower - in honor of Dean Barnes - \$10.00 - Dillon Garden Club

Best Sweetpea - in honor of Esther Hamel - \$10.00 - Dillon Garden Club

Best Collection-Fresh Flowers - in memory of Leola Sanders - \$10.00 - David Shapnick

Best of Show, Cut Flowers - \$10.00 - Tropical Sno

Best Creative Design - in memory of Cathy Atkinsen - \$25.00 - Dillon Garden Club

#### Division II ~ Container Plants, Special Culture, Planters & Yard

Best African Violet - in memory of Evelyn Robertson - \$10.00 - Beaverhead Co. Democrats Best Flowering Container - in memory of GeorgeAnne Harwood - \$10.00 - Dillon Garden Club

Best Foliage Plant - \$10.00 - Roxi's Greenhouse

Best Cactus - in memory of Jim Day - \$10.00 - Dillon Garden Club

Best Miniature Cactus – in memory of Joe Deleon - \$10.00 - Dillon Garden Club Best Succulent - \$10.00 - KDBM/KBEV

Best Outdoor Planter - \$25.00 - Danish Brotherhood

Best in Show Container / Plant (Division II) - \$10.00 - Turner Ranch Properties

Best Yard - in memory of Paul Boetticher - \$15.00 - Dillon Garden Club

#### Division III ~ Artistic Designs

Best Corsage / Boutonniere - in memory of Esther Speich - \$10.00 - Dillon Garden Club

Best Dried Arrangement - in memory of Louise Riley - \$10.00 - Dillon Garden Club

Best in Show, Arrangements, Novice - \$10.00 - Turner Ranch Properties

Best in Show, Arrangements, Intermediate - \$10.00 - Dillon Garden Club

Best in Show, Arrangements, Exp. - \$10.00 - Beaverhead County Fair

Best in Show, Small/Miniature Arrangement - \$10.00 - Dillon Garden Club

#### **Department Awards**

SUPERINTENDENTS AWARD - \$25.00 - SPONSOR NEEDED

THE ROSE SWETISH MASTER GARDENER TRAVELING TROPHY - Dillon Garden Club

(To be eligible exhibitor must have entered all three categories with added points given for each colored ribbon awarded.)

#### Youth Division Awards:

Best in Show, Cut Flowers - \$10.00 - Beaverhead County Fair

Best Youth Rose - in memory of Louise Riley - \$10.00 - Michael Riley Memorial

Best Youth Pansy - in memory of Barbara Riley - \$10.00 - Michael Riley Memorial

Best Youth Petunia - in memory of Fay Riley - \$10.00 - Michael Riley Memorial

Best Youth Sunflower - \$10.00 - Gerta Mular

Best Youth Succulent/Cactus - \$10.00 - Michael Riley Memorial

Best Youth Foliage Plant - \$10.00 - Dillon Garden Club

Best Youth Flowering Plant - \$10.00 - Roxi's Greenhouse, McIsaac Appraisals

Best Youth Fresh Arrangement - \$10.00 - Candy Hoerning, Justice of the Peace

Best Youth Dried Arrangement - in memory of Louise Riley - \$10.00 - Michael Riley Memorial

Best Youth Small/Miniature Arrangement - in honor of Cathy Speich-Ferguson - \$10.00 - Michael Riley Memorial



#### FLORICULTURE GENERAL INFORMATION

The Floriculture Department is divided into three Divisions, Cut Flowers (Division I); Container Plants, Special Culture, Planters and Yards (Division II); and Artistic Designs (Division III). Division II is further divided into four parts, Part 1: Flowering Containers; Part 2, Foliage Containers; Part 3 Cacti and Succulents and Part 4, Special Culture, Outdoor Planters and Yards. The Superintendent and staff will gladly assist an exhibitor who has questions in entering the correct Lot Number.

ALL LOTS ALLOW TWO ENTRIES PER PERSON PER LOT UNLESS MARKED WITH AN ASTERISK.

YOUTH means any person 17 years of age and under. Youth classes are <u>available in all Lots</u>; youth entries should be designated by a "Y" and an "A" "B" or "C" designating grade level, following the Lot #, for example, 101-A(Y)(C), means a youth entry for grades 7-9 for golden achillea. Special Youth classes are available in the Design Division. <u>PLEASE SHOW AGE AND GRADE LEVEL ON ENTRY BLANK AND TAG. YOUTH SHOULD ENTER ON YOUTH (COLORED) ENTRY BLANKS.</u>

Please state the grade level on the application. Youth is divided as follows:

Grades K – 3: Add "A" to the Lot Number Grades 4 – 6: Add "B" to the Lot Number Grades 7 – 12: Add "C" to the Lot Number

#### **DIVISION I - FRESH FLOWERS**

<u>Conditioning Fresh Flowers</u>: Always cut fresh flowers in the early morning when they have had the benefit of the night's cooling temperatures. Stems are tight with water, leaves are covered with dew and most blossoms have recovered from the excesses of the prior day's heat. While it is possible to cut flowers in the evening, morning-cut flowers will have greater vigor. If cutting in the evening let flowers recover from any wilt due to heat and/or drought. Whenever possible chose flowers just at maturity and not showing pollen rather than older blossoms.

Take a bucket of TEPID, **NOT COLD** WATER into the garden and plunge the cut stems directly in to it. Cold water is not recommended as it shocks a flower, blocks pores and interferes with absorption of water thereby decreasing longevity. Stems may be cut either slantwise or horizontally. Buckets and cutters should be surgically clean; conditioners or foods may be added to the water and are required for some plants. Commercial conditioners are available at all local flower shops; a home-made solution using 1 tablespoon of corn syrup and 10 drops of liquid bleach to a gallon of warm water works well. Similarly, a mixture of lemon/lime soft drink and warm water in the ratio of 1 part soda to 2 parts water is effective.

Keep the buckets in a cool, shady place while cutting. When finished take the flowers indoors and check each to see that each is (Leave the thorns on roses as removing them may damage the stem and then the flower). Let the flowers condition in a cool, shady place for 6 - 8 hours. Foliage used for arrangements should have similar treatment.

Some flowers exude a milky, rubbery substance when cut. Poppies are the most common example. These flowers must be burned or steamed at each place there is a cut or removed leaf in order to be preserved.

Hollyhocks, delphiniums, dahlias and other hollow stemmed species need special treatment. Hollyhocks should be placed in water to which a handful of rock salt per quart has been added; stems should be slit about 4 inches and seared. Delphiniums should have hot, but not boiling water poured in the stem, the stem covered, lowered into tepid water and then left to cool. Dahlias should be conditioned in hot but not boiling water. Some exhibitors burn the end of dahlia stems as for poppies.

#### **Definitions and General Notes:**

When annual, biennial and perennial forms are allowed in one lot, the exhibitor must use either annual, biennial or perennial; do not mix annuals, perennials or biennials in the lot.

<u>Unless otherwise specified</u>, all specimens in an exhibit must be the same color or color pattern.

The following definitions must be followed for proper exhibition:

BLOOM: means one (1) flower; foliage required.

**HEAD:** for flowering cabbage and kale, the apical bud.

STALK: shall mean a stem bearing a terminal cluster of many flowers with foliage required unless otherwise indicated.

STEM: shall mean a single flower on one (1) stem with foliage required, unless otherwise indicated.

SPIKE: shall mean a single stem possessing many individual florets; foliage a required.

**SPRAY:** shall mean 3 or more flowers per stem with foliage.

**SPECIMEN:** shall mean a typical representative of the genus, species, type or cultivar. Called for when there is a possibility of more than one bloom form in a lot as indianthus, or for a foliage plant.

THE FOLLOWING LOT #'s WILL BE LIMITED TO ONE (1) ENTRY LOT PER PERSON. BACHELOR BUTTONS 108 A-B; CALENDULA 113 A&B; MARIGOLDS 165 A-1; PANSIES 167 A&B (Unless they are a different color).

#### FRESH FLOWERS

#### Achillea: Lots 100 A - F are eligible for the Relland England Achillea Award.

Achillea, gold (Gold Plate types), 3 stems

Achillea, pink or red, 3 stems 100B

100C Achillea, white, 3 stems

Achillea collection: 5 different colors in one container; eligible for Leola 100G

Sanders Collection Award.

101 Ageratum, any color, 3 stems

African Daisies: Please contact Superintendent for special exhibition care.

Arctotis, Osteospermum or Venidiuim, daisy shaped, one (1) color, 3 stems

African Daisy Collection: five (5) different colors or types displayed in one

container; eligible Leola Sanders Collection Award.

102E Agasache

#### Alyssum:

103A Alyssum, white, 3 spikes

Alyssum, colored, 3 spikes 103B

#### Amaranthus:

Caudatus, Rope forms (Love Lies Bleeding), large, any color, 1 stem

Caudatus, Rope forms (Love Lies Bleeding), small-medium, one (1) color, 3 stems

Amaranthus Collection: five (5) different types displayed in one container; 104G

eligible for the Leola Sanders Collection Award 104H Anenome

#### Asters: Lots 105A – 105Q and 105S-T are eligible for the Eileen Stephens Aster Award. Standard Annual Varieties:

105A Asters, crested (Pincushion, Princess, Quill, Tiger Paws, etc.) one (1) color,

3 stems

105B Asters, crested (Pincushion, Princess, Quill. Tiger Paws, etc.), mixed colors, 3 stems

105C Asters, double (Ball, Duchess, Peony, Ribbon, etc.), one (1) color, 3 stems

Asters, double (Ball, Duchess, Peony, Ribbon, etc.), mixed colors, 3 stems 105D

Asters, pompon (Powderpuff, Bouquet, etc.), one (1) color, 3 sprays

Asters, pompon (Powderpuff, Bouquet, etc.), mixed colors, 3 sprays

Asters, semi-double (Serenade, Matsumoto, etc.), one (1) color, 3 stems

Asters, semi-double, (Serenade, Matsumoto, etc.), mixed colors, 3 stems Asters, shaggy (Comet, Crego, Ostrich Plume, etc.), one (1) color, 3 stems

Asters, shaggy (Comet, Crego, Ostrich Plume, etc.), mixed colors, 3 stems

105K Asters, single (Madelaine, etc.), one (1) color, 3 stems

Asters, single (Madelaine, etc.), mixed colors, 3 stems

105M Asters, spider (Cactus, Unicum, etc.), one (1) color, 3 stems

105N Asters, spider (Cactus, Unicum, etc.), mixed colors, 3 stems

105O Asters, other flowered (The Hulk etc.), 3 stems

#### Dwarf and Miniature Annual Varieties

Dwarf and miniature asters may be of any type or variety; however a poorly grown standard aster may be displayed as blooms, sprays or stems. Be sure to check Lot numbers for is not a dwarf or miniature. Please name type or variety.

105P Asters, dwarf and miniature, any form, one (1) color, 3 stems

1050 Asters, dwarf and miniature, any form, mixed colors, 3 stems

105R Annual Aster Collection: five (5) asters in different colors or flower forms displayed in one container; eligible for the Leola Sanders Collection Award.

#### Perennial Varieties:

Asters, perennial, standard, one (1) color, 3 sprays

Asters, perennial, dwarf, one (1) color, 3 sprays

Perennial Aster Collection: five (5) perennial asters in different colors or sizes displayed in one container; eligible for the Leola Sanders Collection Award.

#### Bachelor Buttons (Centaurea): Includes annual and perennial forms. Do not mix annual and perennial forms. Lots 106A - D are eligible for the Lyda Nelson Bachelor Button Award.

Centaurea, single, one (1) color, 3 stems

106B Centaurea, single, mixed colors, 3 stems

106C Centaurea, double, one (1) color, 3 stems

106D Centaurea, double, mixed colors, 3 stems

Centaurea Collection: 5 different colors in one container; eligible for the Leola 106E Sanders Collection Award.

108 Basil, ornamental: any color or form, 3 stems

Begonias: Lots 109 A - C are eligible for the Gloria Broksle Begonia Award. All lots may be divided by color if there are sufficient entries. Please display in a covered dish as for Pansies. No leaf required for tuberous forms.

109A Begonia, tuberous, double, any form, 1 bloom

Begonia, tuberous, single, any form, 1 bloom

Begonia, fibrous (wax), one (1) color, 3 stems with foliage

#### Bells of Ireland: eligible for the Rollie Atkinson Bells of Ireland Award.

Bells of Ireland, 3 stems, groomed

#### Calendulas: Lots 111 A - H are eligible for the Jackie Howery Calendula Award

111A Calendula, single, one (1) color, 3 stems

Calendula, single, mixed colors, 3 stems 111B

Calendula, double, one (1) color, 3 stems 111C

Calendula, double, mixed colors, 3 stems 111D 111F

Calendula, crested, one (1) color, 3 stems Calendula, crested, mixed colors, 3 stems 111F

111G Calendula, guilled, one (1) color, 3 stems

111H Calendula, quilled, mixed colors, 3 stems

1111 Calendula Collection: five different types or colors displayed in one container; eligible for the Leola Sanders Collection Award

#### Calliopsis/Coreopsis:

Calliopsis or Coreopsis, annual, daisy flowered, one (1) color, 3 sprays

Calliopsis or Coreopsis, annual, daisy flowered, mixed colors, 3 sprays

112C Coreopsis, perennial, single, one (1) color, 3 sprays

Coreopsis, perennial, semi-double, one (1) color, 3 stems 112D

#### Candytuft:

113A Candytuft, hyacinth flowered, white, 3 spikes

Candytuft, hyacinth flowered, colored, 3 spikes

Candytuft, verbena flowered, one (1) color, 3 sprays

Please see Lot# 123, Dianthus, for Carnations.

#### Celosia:

114A Celosia, cristata (cockscomb), large, any color, 1 stem

Celosia, cristata (cockscomb), small to medium, one (1) color, 3 stems 114R

114C Celosia, plumose (plumed), one (1) color, 3 stems

Celosia, plumose (plumed), mixed colors, 3 stems 114D

114E Celosia, spicata (wheat flowered), 3 stems

#### Chrysanthemums:

115A Chrysanthemums, annual, one (1) color, 3 stems

#### Clarkia and Godetia:

116A Clarkia, one (1) color, 3 spikes

116B Godetia, one (1) color, 3 sprays

#### Clematis: display in a covered dish as for pansies; no foliage required

117A Clematis, single, named, 1 bloom

117B Clematis, double, named, 1 bloom

#### Columbine:

119A Columbine, single, one (1) color, 3 stems

119B Columbine, double, one (1) color, 3 sprays

119C Columbine, other flowered, one (1) color, 3 stems or sprays

Cosmos: Lots 120 A – J are eligible for the Redfield/Sprinkle Cosmos Award. Cosmos requirements. Cosmos are divided into two types: bi-pannutus types which are pastel colored, daisy flowered and sulphureus types which are generally double and red, orange and yellow in color. Cosmos may be displayed as stems or sprays where indicated.

#### Cosmos bi-pinnatus varieties:

Cosmos, single, large flwd (Versailles, Sensation, etc.), over 3", one (1)

color, 3 stems

120B Cosmos, single, large flwd (Versailles, Sensation, etc., etc.), over 3", mixed colors, 3 stems

120C Cosmos, single, small flwd (Versailles, Sensation, etc.), up to 3", one (1) color, 3 sprays

120D Cosmos, single, small flwd (Versailles, Sensation, etc.), up to 3", mixed colors, 3 sprays

120E Cosmos, double, one (1) color, 3 stems

Cosmos, double, mixed colors, 3 stems

120G Cosmos, quilled, crested, etc., one (1) color, 3 stems

120H Cosmos, quilled, crested, etc., mixed colors, 3 stems

#### Cosmos sulphureus varieties:

Cosmos, small flowered, one (1) color, 3 stems

Cosmos, small flowered, mixed colors, 3 stems

Dahlias: All Dahlia lots, except Collections, are eligible for the Bob Mobley Dahlia Award. Please note special conditioning requirements. One set of leaves should be retained. Please name. All Dahlia lots will be based on 121; the exhibitor should enter based on size alone; for instance, 121A or 121MS. Lot numbers will be assigned by the Superintendent, or at her direction; for instance 121A-C-1 might be a large, yellow formal decorative.

As there are currently 795 classes of Dahlias based on color, form and size by the American Dahlia Society, it is not possible to list all the possible Lots. Any Dahlia brought for exhibition will be classified according to the American Dahlia Society classification system. If there are sufficient entries, color classes will be created.

Collections of five or more dahlias exhibited in one container are be eligible for the Leola Sanders Collection Award.

The exhibitor should note the following SIZE requirements for the number of specimens per lot:

AA Giant over 10"1 bloom

A Large over 8"to 10"1 bloom

B Medium over 6" to 8"1 bloom

BB Small over 4" to 6"3 blooms BA Ball over 3.5"3 blooms

MB Miniature Ball over 2" to 3.5"3 blooms

P Pompon up to 2"3 blooms

MS Mignon Single up to 2"3 blooms

Daisies: Lots 122 A - E will be eligible for the Bob Hamel Daisy Award.

#### For Gloriosa Daisies, please see Lot 161, Rudbeckia.

- 122A Daisies, Shasta, single, 3 stems
- 122B Daisies, Shasta, single, quilled, spooned or contorted petals (Crazy Daisy.

etc.), 3 stems

- Daisies, Shasta, semi-double, 3 stems
- Daisies, Shasta, double, 3 stems
- 122E Daisies, other, 3 stems

Please see Lot #138, Hemerocallis for daylilies.

#### Dianthus, Carnations, Pinks and Sweet Williams:

- Carnations, double (florist type), one (1) color, 3 stems
- Pinks, single, one (1) color, 3 stems or sprays
- Pinks, double, one (1) color, 3 stems or sprays Sweet William, one (1) color, 3 stalks 123C

#### Delphiniums and Larkspur:

- Delphinium, standard (Pacific Giants, New Zeeland Hybrids, etc.), 1 spike 124A with foliage
- Delphinium, intermediate (Yankee, Summer, etc.), 1 spike with foliage
- 124C Delphinium, dwarf, one (1) color, 3 spikes with foliage
- 124D Larkspur, one (1) color, 3 spikes with foliage

#### Echinacea (Cone Flowers):

- 125A Echinacea, single, one (1) color, 3 stems
- Echinacea, double, one (1) color, 3 stems
- Echinacea, dwarf, one (1) color, 3 stems
- 125D Echinacea Collection, five different colors or forms displayed in one container; eligible for the Leola Sanders Collection Award
- Echinops, 3 blooms
- Erigeron, 3 stems

#### Eryngium:

- 128A Eryngium, small, 3 sprays
- 128B Eryngium, large (Miss Willmott's Ghost, etc.), 1 spray

#### Feverfew (Matricaria):

- 129A Feverfew, single, 3 sprays
- 129B Feverfew, double, 3 sprays

#### Flowering Cabbage and Kale:

- 130A Flowering Cabbage, large, 1 head 130B Flowering Cabbage, small, 3 heads
- 130C Flowering Kale, large, 1 head
- 130D Flowering Kale, small, 3 heads

#### Gaillardia: includes annual and perennial forms

#### Perennials:

- 131A Gaillardia, single, daisy flowered, solid color, 3 stems
- 131B Gaillardia, single, daisy flowered, bi-color, 3 stems
- Gaillardia, single, other flower forms (quill, etc.), 3 stems
- 131D Gaillardia, double, 3 stems

- Annuals:
  131E Gaillardia, annual, one (1) color, 3 stems
- 131F Gaillardia, annual, mixed colors, 3 stems

Please see Lot # 161, Rudbeckia for Golden Glow.

Please see Lot #166, Solidago for Golden Rod

#### Geraniums and Pelargoniums:

#### Geraniums:

- 133A Geranium, single, 3 sprays
- 133B Geranium, double, 3 sprays

#### Pelargoniums:

- 133C Pelargonium ,zonal, one (1) bloom, no foliage
- 133D Pelargonium, regal (Martha Washington), 1 bloom, no foliage
- 133E Pelargonium, ivy, 3 blooms, no foliage
- Pelargonium, other flower form, 1 bloom, no foliage

#### Gladiolus: Lots 134A – Q are eligible for the Evelyn Robertson Gladiola Award.

Gladiolas are exhibited without foliage. A perfect spike will have all florets present, but careful removal of one spent floret is permissible. The North American Gladiolus Council classifies

gladiolus by color and size of florets. Please enter by color; division by size will occur to make judging fair when there are sufficient entries. Size divisions are as follows:

Size 100 Miniature florets under 2 1/2"

Size 200 Small/Miniature florets over 2 1/2" to 3 1/2"

Size 300 Decorative florets over 3 ½" to 4 ½

- Size 400 Large florets over 4 ½ " to 5 ½"
  Size 500 Giant florets over 5 ½"
  4A Gladiola, white, or white with marks, 1 spike 134A
- 134B Gladiola, green, or green with marks, 1 spike
- 134C Gladiola, yellow, or yellow with marks, 1 spike
- 134D Gladiola, cream, or cream with marks, 1 spike
- 134F Gladiola, orange, or orange with marks, 1 spike
- 134F Gladiola, salmon, or salmon with marks, 1 spike
- 134G Gladiola, pink, or pink with marks, 1 spike
- 134H Gladiola, red, or red with marks, 1 spike
- 1341 Gladiola, black red or black red with marks, 1 spike
- 134J Gladiola, rose, or rose with marks, 1 spike
- 134K Gladiola, black rose, or black rose with marks, 1 spike 134L Gladiola, lavender, or lavender with marks, 1 spike
- 134M Gladiola, purple, or purple with marks, 1 spike
- Gladiola, violet, or violet with marks, 1 spike 134N
- 1340 Gladiola, smoke, or smoke with marks, 1 spike
- 134P Gladiola, tan, or tan with marks, 1 spike
- Gladiola, brown, or brown with marks, 1 spike 134Q
- 134R Gladiolus Collection: 5 or more spikes of the same size/color displayed in one container; eligible for the Leola Sanders Collection Award.
- Gladiolus Collection: 5 or more spikes of the same size; different colors displayed in one container; eligible for the Leola Sanders Collection Award.

#### Grasses, Ferns, Ornamental Foliage Plants, Evergreen and

Deciduous Branches and Water Plants: Please name all exhibits

in these lots.

#### Ornamental Grasses: no bloom required.

- 135A Ornamental Grass, large, 3 stems
- 135B Ornamental Grass, small to medium, 5 stems

#### Ferns:

- 135C Ferns, large, 1 frond
- 135D Ferns, small, 3 fronds

#### Ornamental Foliage Plants:

- Hosta, large leaf, 1 leaf
- 135F Hosta, medium leaf, 1 leaf
- Hosta, small, 1 leaf Ornamental Leaf, green, 3 stems or leaves 135H
- Ornamental Leaf, variegated, 3 stems or leaves
- Ornamental Leaf, colored, other than silver, 3 stems or leaves
- Ornamental Leaf, silver, 3 stems or leaves

- Evergreen and Deciduous Branches:
  135L Evergreen, standard, named, limited to 24", one (1) branch
- Evergreen, small or miniature, named, limited to 6", one (1) branch 135M
- Deciduous, named, limited to 12", one (1) branch 135N
- Deciduous, fruiting, named, limited to 12", one (1) branch 1350

#### Water Plants:

- Waterlily or Lotus, 1 bloom
- Floating water plants, 1 bunch, named, displayed in an open container 135Q
- 135R Submerged water plants, 1 bunch, named, displayed in an open container

#### Gypsophila: DO NOT TRANSPORT DRIED PERENNIAL BABY'S BREATH WITH SEED; IT IS A NOXIOUS WEED.

- Gypsophila, annual, one (1) color, 3 sprays
- Gypsophila, perennial, single or double, FRESH ONLY, 5 sprays

Helianthus and Heliopsis: Perennial Sunflowers; for annual Sunflowers see Lot169.

- Helianthus or Heliopsis, daisy flowered, single, 3 stems
- Helianthus or Heliopsis, double, 3 stems

Hemerocallis: No foliage required; please contact Superintendent for special exhibition care.

- 138A Daylily, single, (1) scape or one (1) bloom
- 138B Daylily, double, 1 scape or one (1) bloom

#### Heuchera, Heucherella and Tiarella: Coral Bells may be exhibited by

bloom or foliage

139A Coral Bells, any color, 3 bloom spikes

#### Hollyhocks, Hibiscus, Mallows and Malvas: Hollyhocks need special

conditioning; please refer to the Introduction for specifics.

140A Hollyhock, single, 1 spike, with foliage

140B Hollyhock, double, 1 spike, with foliage

140C Hibiscus, perennial, 1 bloom

- 140D Mallow, 1 spike with foliage
- 140E Malva, 3 spikes with foliage 141 Lavatera, one (1) color, 3 sprays

- Liatris: 142A Liatris, purple, 1 spike
- 142B Liatris, white, 1 spike

#### Lilies: Lots 143A-D are eligible for the Carl Hollensteiner Lily Award.

Lilv. bowl. 1 stem 143R Lily, reflex, 1 stem Lily, trumpet, 1 stem 143C 143D Lilv. upright, 1 stem

Marigolds: Lots 144A - are eligible for the Everett Dirksen Marigold Award. One set of leaves must be retained

There are three common flower types of marigolds (Tagetes species), so-called African (T. erecta) called American in these lots; French (T. patula), and Signet (T.tenuifolia). All Tagetes species are from Mexico in spite of their common names. Giant and large flowered American types are large, over 2½", and have double carnation style blooms. There are rare large flowered 151D singles. French flower types are smaller, usually from 1-2 1/2"; flower types are varied, but have the following basic forms: double; semi-double; and single. Semi-doubles are further divided into Pinks: please see Lot #123 Dianthus. two forms: crested, and anenome. Double flowers have fully double, rounded centers; semidouble crested have mounded, full

centers which are distinctly crested; semidouble anenome types have flat, recessed centers. Singles have one row of petals. Signets are very small flowered singles.

- Marigold, giant, over  $3\frac{1}{2}$  ", one (1) color, 3 blooms Marigold, giant, over  $3\frac{1}{2}$ ", mixed colors, 3 blooms
- Marigold, large, 2½ -3½ ", one (1) color, other than white, 3 144C blooms
- 144D Marigold, large, 21/2 - 31/2 ", mixed colors, 3 blooms
- 144E Marigold, large, over 21/2", white, 3 blooms
- 144F Marigold, small, double, one (1) color, 3 blooms
- Marigold, small, double, mixed colors, 3 blooms 144G
- Marigold, small, semi-double, crested, one (1) color, 3 blooms 144H
- 1441 Marigold, small, semi-double, crested, mixed colors, 3 blooms
- 144J Marigold, small, semi-double, anenome-flowered, one (1) color, 3 blooms
- Marigold, small, semi-double, anenome-flowered, mixed colors, 3 144K blooms
- 144 L Marigold, small, single, one (1) color, 3 blooms
- 144M Marigold, small, single, mixed colors, 3 blooms
- 144N Marigold, Signet, one (1) color, 3 sprays
- 1440 Marigold, Signet, mixed colors, 3 sprays
- 144P Marigold, largest specimen, one (1) bloom

#### Nasturtiums:

- 145A Nasturtiums, single, one (1) color, 3 blooms Nasturtiums, single, mixed colors, 3 blooms 145B Nasturtiums, double, one (1) color, 3 blooms
- Nasturtiums, double, mixed colors, 3 blooms

#### Nicotiana (Flowering Tobacco):

146A Nicotiana, one (1) color, 3 sprays Nicotiana, mixed colors, 3 sprays

Pansies, and Violas: Lots 148A - I are eligible for the Rev. H.N. Tragitt Pansy Award. Pansies and Violas have special exhibition requirements. Use the following directions: Display blooms in a shallow, covered dish. Fill the dish with water. Use plastic wrap or the new selfsticking wrap secured to the outside and bottom of the bowl to cover the top of the bowl (the English use velvet to cover the exhibition bowls). Cut small slits in the cover and insert the stems of the blooms into the water in the bowl so that the flowers will lay flat on top of the cover. Be very 156E careful to make sure the stems stay in the water, as they have a tendency to float to the surface

#### The difference between pansies and violas is the shape of the flower. Exhibition pansies should be round; violas are more butterfly shaped.

\*148A Pansy, giant, single, over 3", one (1) color, 3 blooms

\*148B Pansy, giant, single, over 3", mixed colors 3 blooms

Pansy or viola, single under 3", one (1) color, 3 blooms

\*148D Pansy or viola, single, under 3", mixed colors, 3 blooms

Pansy, ruffled or double, over 2", one (1) color, 3 blooms

Pansy, ruffled or double, over 2", mixed colors, 3 blooms Violas or miniature pansies, one (1) color, 5 blooms

Violas or miniature pansies, mixed colors, 5 blooms

Pansy or Viola, largest specimen, 1 bloom

Perovskia (Russian Sage), 1 spray

pansies

Petunias and Calibrochoas: Lots 150A - J are eligible for the Best Petunia Award. Calbrochoa is the genus name for the Million Bells "mini petunias"; while closely related to petunias they are a separate genus. Their similarity in flower form to petunias allows for display with them in these lots. There is a rarer double flowered form which is not readily available Grandiflora petunias should be displayed as for pansies; please see that Lot for the directions.

- Calibrochoa (mini-petunias), (Million Bells, etc.), single, 1 –1 1/4", one (1) color, 3 150A
- Petunia, multiflora, single, 2 –3  $\frac{1}{2}$ ", one (1) color, 3 sprays Petunia, multiflora, single, 2-3  $\frac{1}{2}$ ", mixed colors, 3 sprays 150B
- 150C
- 150D Petunia, multiflora, double, 2-3  $\frac{1}{2}$ ", one (1) color, 3 sprays 150E Petunia, multiflora, double, 2-3 1/2", mixed colors, 3 sprays
- Petunia, grandiflora, single, over 3 1/2", one (1) color, 3 blooms, displayed as for

- 150G Petunia, grandiflora, single, over 3 1/2", mixed colors, 3 blooms, displayed as for
- 150H Petunia, grandiflora, double, over 3 1/2" one (1) color, 3 blooms, displayed as for pansies
- 1501 Petunia grandiflora double over 3 1/2" mixed colors 3 blooms displayed as for pansies
- Petunias, Giants of California, includes hybrids, 3 blooms, displayed as for pansies 150J

Phlox: Lots 151A - D are eligible for the Rose Swetish Phlox Award.

- Phlox, perennial, globe flowered, 1 head
- 151B Phlox, perennial, other flowered, 1 head
- 151C Phlox, annual, globe flowered, one (1) color, 3 sprays Phlox, annual, star-flowered, one (1) color, 3 sprays

Poppies: Lots 152A is eligible for the Flanders Field Poppy Award. Lots B – D are eligible for the Harriet Watkins Poppy Award. Poppies need special conditioning. Please see the Introduction for methods. California poppies have special exhibition requirements.

- Poppies, single, red, 5 stems
- 152B Poppies, single, 5 stems
- Poppies, California (Eschscholzia), single or semi-double, 5 stems.
- 152D Poppies, double, 5 stems

#### Portulaca:

153A Portulaca, one (1) color, 3 stems

Portulaça, mixed colors, 3 stems

Roses: Lots 154A - H; 155A - H; 156A - H; 157A - H & 158 & 159 ~ eligible for the Best Rose Award. Foliage must be retained, except for rose bowls. Unless the specimen is named it will not be eligible for the Best Rose Award.

#### Floribunda Roses:

154A White or ivory, 1 spray

154B Yellow, light to dark, 1 spray

154C Orange, light to dark, 1 spray 154D Pink, light to dark, 1 spray

154F Red, light to dark, 1 spray

154F Bi-colors, 1 spray

154G Blends, 1 spray

154H Blue, lavender or mauve, 1 spray

#### Grandiflora Roses:

- White or ivory, naturally grown or disbudded, 1 stem or 1 spray
- Yellow, light to dark, naturally grown or disbudded, 1 stem or 1 spray
- Orange, light to dark, naturally grown or disbudded, 1 stem or 1 spray 155C
- Pink, light to dark, naturally grown or disbudded, 1 stem or 1 spray 155D
- 155E Red, light to dark, naturally grown or disbudded, 1 stem or 1 spray
- 155F Bi-colors, 1 spray, naturally grown or disbudded, 1 stem or 1 spray 155G
- Blends, 1 spray, naturally grown or disbudded, 1 stem or 1 spray Blue, lavender or mauve, naturally grown or disbudded, 1 stem or 1 spray 155H

#### Hybrid Tea Roses:

- White or ivory, 1 stem
- 156R Yellow, light to dark, 1 stem
- 156C Orange, light to dark, 1 stem
- Pink, light to dark, 1 stem
- Red, light to dark, 1 stem
- Bi-colors, 1 stem 156G Blends, 1 stem
- 156H Blue, lavender or mauve, 1 stem

#### David Austin English Roses:

- White or ivory, naturally grown or disbudded, 1 stem or 1 spray 157A 157B
- Yellow, light to dark, naturally grown or disbudded, 1 stem or 1 spray Orange, light to dark, naturally grown or disbudded, 1 stem or 1 spray 157C
- Pink, light to dark, naturally grown or disbudded, 1 stem or 1 spray 157D
- Red, light to dark, naturally grown or disbudded, 1 stem or 1 spray 157E
- 157F Bi-colors, 1 spray, naturally grown or disbudded, 1 stem or 1 spray
- 157G Blends, 1 spray, naturally grown or disbudded, 1 stem or 1 spray

#### Miniature Roses:

- White or ivory, naturally grown or disbudded, 1 stem or 1 spray 158A Yellow, light to dark, naturally grown or disbudded, 1 stem or 1 spray 158B
- Orange, light to dark, naturally grown or disbudded, 1 stem or 1 spray 158C
- 158D Pink, light to dark, naturally grown or disbudded, 1 stem or 1 spray
- Red, light to dark, naturally grown or disbudded, 1 stem or 1 spray 158E
- 158F Bi-colors, 1 spray, naturally grown or disbudded, 1 stem or 1 spray
- 158G Blends, 1 spray, naturally grown or disbudded, 1 stem or 1 spray

#### Other Roses:

Any other Rose (climbers, hedge, shrub, old garden rose, etc.), 1 stem or 1 spray Roses Specially Displayed:

160A Rose Bowl: must be displayed so that the roses do not float. A set of leaves from them must be displayed, but do not add any other plant material. This is not an arrangement. Not eligible for the Best Rose Award.

160B Rose Collection: five different kinds, colors, etc., displayed in one container; eligible for the Leola Sanders Collection Award. Not eligible for the Best Rose Award.

#### Sunflower, large, single, 6-8", green or white, 3 blooms Sunflower, large, single, 6-8", red, bronze or purple, 3 blooms Sunflower, large, single, 6-8", bi- or tri-color, 3 blooms 169D Rudbeckias: 161A single, gold and/or yellow, 3 stems 169E 161B single, other colors, 3 stems 169F 161C double, gold and/or yellow, 3 stems 169G Sunflower, large, double, any color, 3 blooms Sunflower, medium, single, 4-6", yellow or gold, 3 blooms Sunflower, medium, single, 4-6", green or white, 3 blooms Sunflower, medium, single, 4-6", red, bronze or purple, 3 blooms 161D double, other colors, 3 stems 169H Golden Glow (Rudbeckia laciniata), 3 sprays 1691 161E Rudbeckia, 'Green Wizard', 3 stems 161F Salpiglossis, any color, 1 spray 169K Sunflower, medium, single, 4-6", bi- or tri-color, 3 blooms 162 Sunflower, medium, double, any color, 3 blooms Sunflower, small, single, under 4", yellow or gold, 5 blooms Salvias: 169M 163A Salvias, perennial, 3 spikes Sunflower, small, single, under 4", green or white, 5 blooms 163B Salvias, annual, 3 spikes Sunflower, small, single, under 4", red, bronze or purple, 5 blooms Sunflower, small, single, 6-8", bi- or tri-color, 5 blooms Sweet Peas: Lots 170A - D are eligible for the Esther Hamel Sweet Pea Award. Color classes Scabiosa: 164A will be created for 170A if there are sufficient entries. No foliage required Scabiosa (Sweet Sultan), annual, except stellata, 5 stems 164B Scabiosa, stellata, 3 stems Sweet Peas, annual, one (1) color, 3 sprays 164C Scabiosa perennial, any color, 3 stems Sweet Peas, annual, mixed colors, 3 sprays Sweet Peas, perennial, one (1) color, 3 sprays 170C Snapdragons: Lots 165A- E are eligible for the Catherine Chaffin Snapdragon Award. Sweet Peas, perennial, mixed colors, 3 sprays 170D 170F Sweet Pea Collection: at least five colors displayed in one container; eligible for the Snapdragons, single flowered, 1 spike Snapdragons, double flowered, 1 spike Leola Sanders Collection Award. 165B Snapdragons, novelty flowered, 1 spike 165C Snapdragons, dwarf and/or mini) one (1) color, 3 spikes 165D Verbena: 165F Snapdragons, dwarf and/or mini), mixed colors, 3 spikes 171A Verbena, one (1) color, 3 specimens 165F Snapdragon Collection: five or more colors or types displayed in one container; 171B Verbena, mixed colors, 3 specimens eligible for the Leola Sanders Collection Award. Veronica, 3 stems 166 Solidago (Golden Rod), 3 sprays Strawflowers and Other Everlastings: Please enter this growing season's Zinnia: any flower form may be entered in Lots 172A - C; ball only in 172D and E. specimens. May be displayed as fresh or dry. Zinnia, over 4", one stem 167A Acrolinum (Paper Daisies), 3 stems Zinnia, 2-4", one (1) color, 3 stems Ammobium (Winged Everlasting), 3 stems Zinnia, 2-4", mixed colors, 3 stems 167B 172C 167C Chinese Lanterns, 3 sprays Zinnia, ball flowered, under 2", one (1) color, 3 stems Gomphrena, 3 stems 172E Zinnia, ball flowered, under 2", mixed colors, 3 stems Gourds, 1 large or 3 small (need not be fully dried) Zinnia, single, one (1) color, 3 stems 172F 167F Money Plant (Lunaria), 3 sprays 172G Zinnia, single, mixed colors, 3 stems Ornamental Corn, large, small or mini, 3 dried cobs Zinnia Collection, at least 5 colors and/or types displayed in one container; eligible 167G Statice, annual, one (1) color, 3 sprays Statice, annual, mixed colors, 3 sprays 167H for the Leola Sanders Collection Award 1671 Statice, perennial, 3 sprays 167J Other Flowers: Strawflowers, one (1) color, 3 stems 173A Any Other Annual not listed, 3 stems, sprays, blooms or 1 spike 167K Strawflowers, mixed colors, 3 stems 173B Any Other Perennial not listed, 3 stems, sprays, blooms or 1 spike 167L Xeranthemum, any color, 5 stems 173C Any Other Biennial, not listed, 3 stems, sprays, blooms or 1 spike 167M Other everlastings, 3 specimens 167N Collection of Everlastings: at least 5 different everlastings displayed with or in one Collections: All Collections in Lot # 174, below, as well as the collections listed in lots above, are eligible for the Leola Sanders Collection Award. ALL SPECIMENS MUST BE NAMED TO BE 1670 container; eligible for the Leola Sanders Collection Award. ELIGIBLE FOR THE COLLECTION AWARD. See Lots 100G, Achilleas; 102D, African Daisies; Lot 104G, Amaranthus; 105 R, Annual Asters; 105U, Perennial Asters; 111I, Calendulas; 125D, Stocks: 168A Stocks, double, one (1) color, 3 spikes Echinaceas; 135R and S, Gladiolus; 160B, Roses; 165F, Snapdragons; 167O, Everlastings; 168B Stocks, double, mixed colors, 3 spikes 170E, Sweet Peas and 172H, Zinnias for other eligible collections.

Sunflowers: Lots 1769A - P are eligible for the Dean Barnes Sunflower Award. These lots are for Decorative sunflowers; those grown primarily for seed should be entered in Horticulture, Department J. No foliage required.

169A Sunflower, giant, single, over 8", 1 bloom Sunflower, giant, double, over 8", 1 bloom

Stocks, single, one (1) color, 3 spikes

Sunflower, large, single, 6-8", yellow or gold, 3 blooms

one container

in one container.

sprays or spikes in one container.

#### **DIVISION II - CONTAINER GARDENING**

174B

174C

Plants entered in this Division are judged on their overall condition as well as the condition and cleanliness of the container and water or drip-pan. All containers must have a water-pan supplied. Plants should be groomed, cleaned of spent blossoms or foliage, pot rims scrubbed and clean, and salt buildup removed. Double crowns in specimen plant such as African Violets are a serious exhibition fault. Plant exhibitions are like beauty contests: each contestant should be shown off to its very best advantage. Grooming is the chief exhibition technique and requires basically only time to accomplish. No Leaf Polish should be used.

Regular care: proper light, fertilizer and water are essential to make a plant come to its full potential. Questions about culture should be referred to the Superintendents.

This Division is limited to one plant per container, unless excepted. It is limited to plants grown for their flowers, fruit and/or foliage. Vegetable food plants are excluded. Container size limit is 24" diameter, unless excepted. Hanging plants are allowed in the appropriate lot. Heights listed mean tallness at maturity.

### Part 1: Flowering/Fruiting Plants

200 Abutilon (Flowering Maple)

201 Acalypha (Chenile Plant)

#### African Violets:

Please see Lot 211

202 Anthurium, multiples allowed, esp. for miniatures

203 Aphelandra (Zebra Plant)

#### Begonias:

Blooming fibrous-rooted types.

204A Rieger hybrids

204B Wax leafed (semperflorens and hybrids)

204C Other fibrous-rooted flowering begonia

#### Bromeliads:

Should be in flower to show maturity; succulent types should be entered in Part 3 of Division II.

Best Collection of Named Annuals, 5 different stems, sprays or spikes exhibited in

Best Collection of Named Perennials, 5 different stems, sprays or spikes exhibited

Best Collection of Named Biennials, 5 different stems, sprays, or spikes exhibited in

Best Collection of Named Annuals, Perennials and/or Biennials, 5 different stems,

205A Bromeliads, terrestial

205B Bromeliads, epiphytic

205C Bromeliad Collection: at least 5 different kinds of either type displayed in or on one

205D Bromeliad, not in bloom	211L Red, double
206 Bougainvillea	211M White, single
Bulbs, Corns and Tubers:	211N White, double
Multiple specimens allowed unless restricted.	2110 Trailing, standard, any color
207A Begonia, tuberous, large flowered, any form, one plant	211P Trailing, miniature
207B Begonia, tuberous, multiflora, any form	211Q Variegated leaf, any flower color
207C Begonia, tuberous, hanging, any form	211R Any African violet not listed
	ZTITC Ally Allican violet not listed
207D Cyclamen, one plant	Other Ceanariada
207E Freesias	Other Gesneriads
207F Oxalis, all colors	212A Achimenes (nut orchids), double or single
207G Shamrocks	212B Aeschynanthus (lipstick plants)
207H Any other flowering bulb not listed, must be named	212C Alsobia (lace-flower vine)
2071 Any other flowering corm not listed, must be named	212D Columnea
207J Any other flowering tuber not listed, must be named	212E Episcas (Flame Violets)
208 Cuphea (cigar plant)	212F Florist gloxinia (Sinningia)
200 Supriou (signi piarit)	212G Nematanthus (Goldfish plant)
Dwarf Fruit Trees:	212H Smithiana (Temple bells)
Need not be in flower or fruit.	
209A Avocado	212I Streptocarpus (Cape Primroses)
209B Citrus	212J Any other gesneriad except African violets
209C Coffee	213 Hoya, any form
209D Pomegranate	Impatiens:
210 Fuschia	214A Impatiens, plain leaf, single
Gesneriads:	214B Impatiens, plain leaf, double
African Violets	214C Impatiens, New Guinea hybrids
The best entry in Lot 211A-R is eligible for the Robertson Memorial African Violet Award. Only one	215 Justicia (shrimp plant)
plant per container except for trailing types. Add an "M" to the lot number to enter an exhibit as a	
miniature. 211A-M would be an entry for a miniature single bi-color. Please name.	216 Orchids, any
211A Bi-color, single	D
211B Bi-color, double	Pelargoniums (Geraniums):
211C Blue, single	See Part 2: Foliage Plants for those grown for their leaves
211D Blue, double	217A Zonal (common geranium)
211E Orchid, single	217B Regal (Martha Washington)
211F Orchid, double	217C Ivy geraniums
211G Pink, single	217D Miniature and dwarf forms
211H Pink, double	218 Spathiphyllum (Peace lily)
211 Purple, single	219 Any other Flowering Plant not listed
211.1 Plimie dolinie	
211J Purple, double 211K Red, single	<ul> <li>Best Collection of Flowering Plants, at least 5 in separate containers</li> <li>Best Planter of Flowering Plants, at least 3 species or varieties in one container.</li> </ul>
211K Red, single  Part 2: Folia	220B Best Planter of Flowering Plants, at least 3 species or varieties in one container.  age Plants
211K Red, single	220B Best Planter of Flowering Plants, at least 3 species or varieties in one container.  age Plants
211K Red, single  Part 2: Folia  This part is for plants which are grown primarily for their foliage; it does not include plants grown	220B Best Planter of Flowering Plants, at least 3 species or varieties in one container.  age Plants
211K Red, single  Part 2: Folia  This part is for plants which are grown primarily for their foliage; it does not include plants grown unless excepted.	220B Best Planter of Flowering Plants, at least 3 species or varieties in one container.  age Plants  for their flowers or fruit which are not in bloom. More than one plant per container allowed  244 Cycas
Part 2: Folia  This part is for plants which are grown primarily for their foliage; it does not include plants grown unless excepted.  230 Aglaonema (Chinese Evergreen)  231 Alocasias	220B Best Planter of Flowering Plants, at least 3 species or varieties in one container.  age Plants  for their flowers or fruit which are not in bloom. More than one plant per container allowed  244 Cycas  Dieffenbachia (Dumb-cane):
Part 2: Folia  This part is for plants which are grown primarily for their foliage; it does not include plants grown unless excepted.  230 Aglaonema (Chinese Evergreen)  231 Alocasias  232 Anthuriums (foliage types only)	220B Best Planter of Flowering Plants, at least 3 species or varieties in one container.  age Plants  for their flowers or fruit which are not in bloom. More than one plant per container allowed  244 Cycas
Part 2: Folia  This part is for plants which are grown primarily for their foliage; it does not include plants grown unless excepted.  230 Aglaonema (Chinese Evergreen)  231 Alocasias  232 Anthuriums (foliage types only)  233 Araucaria (Norfolk Island Pine), one plant only.	220B Best Planter of Flowering Plants, at least 3 species or varieties in one container.  age Plants  for their flowers or fruit which are not in bloom. More than one plant per container allowed  244 Cycas  Dieffenbachia (Dumb-cane):
Part 2: Folia This part is for plants which are grown primarily for their foliage; it does not include plants grown unless excepted. 230 Aglaonema (Chinese Evergreen) 231 Alocasias 232 Anthuriums (foliage types only) 233 Araucaria (Norfolk Island Pine), one plant only. 234 Asparagus Ferns	220B Best Planter of Flowering Plants, at least 3 species or varieties in one container.  23 Plants  24 Cycas  Dieffenbachia (Dumb-cane): 245A Dieffenbachia, standard (limit of 24" container) 245B Dieffenbachia, dwarf
Part 2: Folia This part is for plants which are grown primarily for their foliage; it does not include plants grown unless excepted. 230 Aglaonema (Chinese Evergreen) 231 Alocasias 232 Anthuriums (foliage types only) 233 Araucaria (Norfolk Island Pine), one plant only. 234 Asparagus Ferns 235 Aspidistra (Cast Iron Plant)	220B Best Planter of Flowering Plants, at least 3 species or varieties in one container.  age Plants  for their flowers or fruit which are not in bloom. More than one plant per container allowed  244 Cycas  Dieffenbachia (Dumb-cane):  245A Dieffenbachia, standard (limit of 24" container)  245B Dieffenbachia, dwarf  246 Dizygotheca (False Aralia)
Part 2: Folia This part is for plants which are grown primarily for their foliage; it does not include plants grown unless excepted. 230 Aglaonema (Chinese Evergreen) 231 Alocasias 232 Anthuriums (foliage types only) 233 Araucaria (Norfolk Island Pine), one plant only. 234 Asparagus Ferns	220B Best Planter of Flowering Plants, at least 3 species or varieties in one container.  age Plants  for their flowers or fruit which are not in bloom. More than one plant per container allowed  244 Cycas  Dieffenbachia (Dumb-cane):  245A Dieffenbachia, standard (limit of 24" container)  245B Dieffenbachia, dwarf  246 Dizygotheca (False Aralia)  Dracaenas:
Part 2: Folia  This part is for plants which are grown primarily for their foliage; it does not include plants grown unless excepted.  230 Aglaonema (Chinese Evergreen)  231 Alocasias  232 Anthuriums (foliage types only)  233 Araucaria (Norfolk Island Pine), one plant only.  234 Asparagus Ferns  235 Aspidistra (Cast Iron Plant)  236 Aucuba (Japanese Gold Dust Plant)	220B Best Planter of Flowering Plants, at least 3 species or varieties in one container.  age Plants  for their flowers or fruit which are not in bloom. More than one plant per container allowed  244 Cycas  Dieffenbachia (Dumb-cane):  245A Dieffenbachia, standard (limit of 24" container)  245B Dieffenbachia, dwarf  246 Dizygotheca (False Aralia)
Part 2: Folia  This part is for plants which are grown primarily for their foliage; it does not include plants grown unless excepted.  230 Aglaonema (Chinese Evergreen)  231 Alocasias  232 Anthuriums (foliage types only)  233 Araucaria (Norfolk Island Pine), one plant only.  234 Asparagus Ferns  235 Aspidistra (Cast Iron Plant)  236 Aucuba (Japanese Gold Dust Plant)  Begonias:	220B Best Planter of Flowering Plants, at least 3 species or varieties in one container.  age Plants  for their flowers or fruit which are not in bloom. More than one plant per container allowed  244 Cycas  Dieffenbachia (Dumb-cane):  245A Dieffenbachia, standard (limit of 24" container)  245B Dieffenbachia, dwarf  246 Dizygotheca (False Aralia)  Dracaenas:
Part 2: Folia  This part is for plants which are grown primarily for their foliage; it does not include plants grown unless excepted.  230 Aglaonema (Chinese Evergreen)  231 Alocasias  232 Anthuriums (foliage types only)  233 Araucaria (Norfolk Island Pine), one plant only.  234 Asparagus Ferns  235 Aspidistra (Cast Iron Plant)  236 Aucuba (Japanese Gold Dust Plant)  Begonias:  Foliage types (flowers incidental)	220B Best Planter of Flowering Plants, at least 3 species or varieties in one container.  242
Part 2: Folia This part is for plants which are grown primarily for their foliage; it does not include plants grown unless excepted. 230 Aglaonema (Chinese Evergreen) 231 Alocasias 232 Anthuriums (foliage types only) 233 Araucaria (Norfolk Island Pine), one plant only. 234 Asparagus Ferns 235 Aspidistra (Cast Iron Plant) 236 Aucuba (Japanese Gold Dust Plant)  Begonias: Foliage types (flowers incidental) 237A Cane types (angel wings, etc.)	220B Best Planter of Flowering Plants, at least 3 species or varieties in one container.  242 Plants  6 their flowers or fruit which are not in bloom. More than one plant per container allowed  244 Cycas  Dieffenbachia (Dumb-cane):  245A Dieffenbachia, standard (limit of 24" container)  245B Dieffenbachia, dwarf  246 Dizygotheca (False Aralia)  Dracaenas:  247A Dracena, green narrow leaved forms  247B Dracena, variegated narrow leaved forms
Part 2: Folia This part is for plants which are grown primarily for their foliage; it does not include plants grown unless excepted. 230 Aglaonema (Chinese Evergreen) 231 Alocasias 232 Anthuriums (foliage types only) 233 Araucaria (Norfolk Island Pine), one plant only. 234 Asparagus Ferns 235 Aspidistra (Cast Iron Plant) 236 Aucuba (Japanese Gold Dust Plant)  Begonias: Foliage types (flowers incidental) 237A Cane types (angel wings, etc.) 237B Rhizomatous (Iron Cross, Eyelash, beefsteak, lettuce	220B Best Planter of Flowering Plants, at least 3 species or varieties in one container.  239 Plants  To their flowers or fruit which are not in bloom. More than one plant per container allowed  244 Cycas  Dieffenbachia (Dumb-cane):  245A Dieffenbachia, standard (limit of 24" container)  245B Dieffenbachia, dwarf  246 Dizygotheca (False Aralia)  Dracaenas:  247A Dracena, green narrow leaved forms  247B Dracena, variegated narrow leaved forms  247C Dracena, green wide leaved forms
Part 2: Folia This part is for plants which are grown primarily for their foliage; it does not include plants grown unless excepted.  230 Aglaonema (Chinese Evergreen) 231 Alocasias 232 Anthuriums (foliage types only) 233 Araucaria (Norfolk Island Pine), one plant only. 234 Asparagus Ferns 235 Aspidistra (Cast Iron Plant) 236 Aucuba (Japanese Gold Dust Plant)  Begonias: Foliage types (flowers incidental) 237A Cane types (angel wings, etc.) 237B Rhizomatous (Iron Cross, Eyelash, beefsteak, lettuce leaf, etc.)	220B Best Planter of Flowering Plants, at least 3 species or varieties in one container.  239 Plants  Tor their flowers or fruit which are not in bloom. More than one plant per container allowed  244 Cycas  Dieffenbachia (Dumb-cane):  245A Dieffenbachia, standard (limit of 24" container)  245B Dieffenbachia, dwarf  246 Dizygotheca (False Aralia)  Dracaenas:  247A Dracena, green narrow leaved forms  247B Dracena, variegated narrow leaved forms  247C Dracena, green wide leaved forms  247D Dracena, variegated wide leaved forms  247D Dracena, variegated wide leaved forms
Part 2: Folia This part is for plants which are grown primarily for their foliage; it does not include plants grown unless excepted.  230 Aglaonema (Chinese Evergreen) 231 Alocasias 232 Anthuriums (foliage types only) 233 Araucaria (Norfolk Island Pine), one plant only. 234 Asparagus Ferns 235 Aspidistra (Cast Iron Plant) 236 Aucuba (Japanese Gold Dust Plant)  Begonias: Foliage types (flowers incidental) 237A Cane types (angel wings, etc.) 237B Rhizomatous (Iron Cross, Eyelash, beefsteak, lettuce leaf, etc.) 237C Rex begonia	220B Best Planter of Flowering Plants, at least 3 species or varieties in one container.  239 Plants  Tor their flowers or fruit which are not in bloom. More than one plant per container allowed  244 Cycas  Dieffenbachia (Dumb-cane):  245A Dieffenbachia, standard (limit of 24" container)  245B Dieffenbachia, dwarf  246 Dizygotheca (False Aralia)  Dracaenas:  247A Dracena, green narrow leaved forms  247B Dracena, variegated narrow leaved forms  247C Dracena, green wide leaved forms  247D Dracena, variegated wide leaved forms  247D Dracena, variegated wide leaved forms  Pothos or Devil's lvy:
Part 2: Folia This part is for plants which are grown primarily for their foliage; it does not include plants grown unless excepted.  230 Aglaonema (Chinese Evergreen) 231 Alocasias 232 Anthuriums (foliage types only) 233 Araucaria (Norfolk Island Pine), one plant only. 234 Asparagus Ferns 235 Aspidistra (Cast Iron Plant) 236 Aucuba (Japanese Gold Dust Plant)  Begonias: Foliage types (flowers incidental) 237A Cane types (angel wings, etc.) 237B Rhizomatous (Iron Cross, Eyelash, beefsteak, lettuce leaf, etc.)	220B Best Planter of Flowering Plants, at least 3 species or varieties in one container.  239 Plants  The provided representation of their flowers or fruit which are not in bloom. More than one plant per container allowed  244 Cycas  Dieffenbachia (Dumb-cane):  245A Dieffenbachia, standard (limit of 24" container)  245B Dieffenbachia, dwarf  246 Dizygotheca (False Aralia)  Dracaenas:  247A Dracena, green narrow leaved forms  247B Dracena, variegated narrow leaved forms  247C Dracena, green wide leaved forms  247D Dracena, variegated wide leaved forms  Pothos or Devil's lvy:  248 Epipremnum
Part 2: Folia This part is for plants which are grown primarily for their foliage; it does not include plants grown unless excepted.  230 Aglaonema (Chinese Evergreen) 231 Alocasias 232 Anthuriums (foliage types only) 233 Araucaria (Norfolk Island Pine), one plant only. 234 Asparagus Ferns 235 Aspidistra (Cast Iron Plant) 236 Aucuba (Japanese Gold Dust Plant)  Begonias: Foliage types (flowers incidental) 237A Cane types (angel wings, etc.) 237B Rhizomatous (Iron Cross, Eyelash, beefsteak, lettuce leaf, etc.) 237C Rex begonia 237D Other leaf begonia	220B Best Planter of Flowering Plants, at least 3 species or varieties in one container.  239 Plants  Tor their flowers or fruit which are not in bloom. More than one plant per container allowed  244 Cycas  Dieffenbachia (Dumb-cane):  245A Dieffenbachia, standard (limit of 24" container)  245B Dieffenbachia, dwarf  246 Dizygotheca (False Aralia)  Dracaenas:  247A Dracena, green narrow leaved forms  247B Dracena, variegated narrow leaved forms  247C Dracena, green wide leaved forms  247D Dracena, variegated wide leaved forms  247D Dracena, variegated wide leaved forms  Pothos or Devil's lvy:
Part 2: Folia This part is for plants which are grown primarily for their foliage; it does not include plants grown unless excepted. 230 Aglaonema (Chinese Evergreen) 231 Alocasias 232 Anthuriums (foliage types only) 233 Araucaria (Norfolk Island Pine), one plant only. 234 Asparagus Ferns 235 Aspidistra (Cast Iron Plant) 236 Aucuba (Japanese Gold Dust Plant)  Begonias: Foliage types (flowers incidental) 237A Cane types (angel wings, etc.) 237B Rhizomatous (Iron Cross, Eyelash, beefsteak, lettuce leaf, etc.) 237C Rex begonia 237D Other leaf begonia  Bulbs, corms or tubers:	220B Best Planter of Flowering Plants, at least 3 species or varieties in one container.  242
Part 2: Folia This part is for plants which are grown primarily for their foliage; it does not include plants grown unless excepted.  230 Aglaonema (Chinese Evergreen) 231 Alocasias 232 Anthuriums (foliage types only) 233 Araucaria (Norfolk Island Pine), one plant only. 234 Asparagus Ferns 235 Aspidistra (Cast Iron Plant) 236 Aucuba (Japanese Gold Dust Plant)  Begonias: Foliage types (flowers incidental) 237A Cane types (angel wings, etc.) 237B Rhizomatous (Iron Cross, Eyelash, beefsteak, lettuce leaf, etc.) 237C Rex begonia 237D Other leaf begonia  Bulbs, corms or tubers: 238A Caladium	220B Best Planter of Flowering Plants, at least 3 species or varieties in one container.  239 Plants  To their flowers or fruit which are not in bloom. More than one plant per container allowed  244 Cycas  Dieffenbachia (Dumb-cane):  245A Dieffenbachia, standard (limit of 24" container)  245B Dieffenbachia, dwarf  246 Dizygotheca (False Aralia)  Dracaenas:  247A Dracena, green narrow leaved forms  247B Dracena, variegated narrow leaved forms  247C Dracena, green wide leaved forms  247D Dracena, variegated wide leaved forms  Pothos or Devil's lvy:  248 Epipremnum  249 Fatsia (Japanese Aralia)  Ferns:
Part 2: Folia This part is for plants which are grown primarily for their foliage; it does not include plants grown unless excepted.  230 Aglaonema (Chinese Evergreen) 231 Alocasias 232 Anthuriums (foliage types only) 233 Araucaria (Norfolk Island Pine), one plant only. 234 Asparagus Ferns 235 Aspidistra (Cast Iron Plant) 236 Aucuba (Japanese Gold Dust Plant)  Begonias: Foliage types (flowers incidental) 237A Cane types (angel wings, etc.) 237B Rhizomatous (Iron Cross, Eyelash, beefsteak, lettuce leaf, etc.) 237C Rex begonia 237D Other leaf begonia  Bulbs, corms or tubers: 238A Caladium 238B Ledebouria (Silver squill or Scilla violacea)	220B Best Planter of Flowering Plants, at least 3 species or varieties in one container.  239 Plants  Tor their flowers or fruit which are not in bloom. More than one plant per container allowed  244 Cycas  Dieffenbachia (Dumb-cane):  245A Dieffenbachia, standard (limit of 24" container)  245B Dieffenbachia, dwarf  246 Dizygotheca (False Aralia)  Dracaenas:  247A Dracena, green narrow leaved forms  247B Dracena, variegated narrow leaved forms  247C Dracena, green wide leaved forms  247D Dracena, variegated wide leaved forms  Pothos or Devil's lvy:  248 Epipremnum  249 Fatsia (Japanese Aralia)  Ferns:  250A Ferns, upright forms, please name
Part 2: Folia This part is for plants which are grown primarily for their foliage; it does not include plants grown unless excepted.  230 Aglaonema (Chinese Evergreen) 231 Alocasias 232 Anthuriums (foliage types only) 233 Araucaria (Norfolk Island Pine), one plant only. 234 Asparagus Ferns 235 Aspidistra (Cast Iron Plant) 236 Aucuba (Japanese Gold Dust Plant)  Begonias: Foliage types (flowers incidental) 237A Cane types (angel wings, etc.) 237B Rhizomatous (Iron Cross, Eyelash, beefsteak, lettuce leaf, etc.) 237C Rex begonia 237D Other leaf begonia  Bulbs, corms or tubers: 238A Caladium	220B Best Planter of Flowering Plants, at least 3 species or varieties in one container.  239 Plants  To their flowers or fruit which are not in bloom. More than one plant per container allowed  244 Cycas  Dieffenbachia (Dumb-cane):  245A Dieffenbachia, standard (limit of 24" container)  245B Dieffenbachia, dwarf  246 Dizygotheca (False Aralia)  Dracaenas:  247A Dracena, green narrow leaved forms  247B Dracena, variegated narrow leaved forms  247C Dracena, green wide leaved forms  247D Dracena, variegated wide leaved forms  Pothos or Devil's lvy:  248 Epipremnum  249 Fatsia (Japanese Aralia)  Ferns:
Part 2: Folia  This part is for plants which are grown primarily for their foliage; it does not include plants grown unless excepted.  230 Aglaonema (Chinese Evergreen)  231 Alocasias  232 Anthuriums (foliage types only)  233 Araucaria (Norfolk Island Pine), one plant only.  234 Asparagus Ferns  235 Aspidistra (Cast Iron Plant)  236 Aucuba (Japanese Gold Dust Plant)  Begonias:  Foliage types (flowers incidental)  237A Cane types (angel wings, etc.)  237B Rhizomatous (Iron Cross, Eyelash, beefsteak, lettuce leaf, etc.)  237C Rex begonia  237D Other leaf begonia  Bulbs, corms or tubers:  238A Caladium  238B Ledebouria (Silver squill or Scilla violacea)  238C Ornithogalum (Pregnant onion)	220B Best Planter of Flowering Plants, at least 3 species or varieties in one container.  242
Part 2: Folia This part is for plants which are grown primarily for their foliage; it does not include plants grown unless excepted.  230 Aglaonema (Chinese Evergreen) 231 Alocasias 232 Anthuriums (foliage types only) 233 Araucaria (Norfolk Island Pine), one plant only. 234 Asparagus Ferns 235 Aspidistra (Cast Iron Plant) 236 Aucuba (Japanese Gold Dust Plant)  Begonias: Foliage types (flowers incidental) 237A Cane types (angel wings, etc.) 237B Rhizomatous (Iron Cross, Eyelash, beefsteak, lettuce leaf, etc.) 237C Rex begonia 237D Other leaf begonia  Bulbs, corms or tubers: 238A Caladium 238B Ledebouria (Silver squill or Scilla violacea) 238C Ornithogalum (Pregnant onion)  Brassaias (Schefflera or Queensland Umbrella Tree):	220B Best Planter of Flowering Plants, at least 3 species or varieties in one container.  239 Plants  for their flowers or fruit which are not in bloom. More than one plant per container allowed  244 Cycas  Dieffenbachia (Dumb-cane):  245A Dieffenbachia, standard (limit of 24" container)  245B Dieffenbachia, dwarf  246 Dizygotheca (False Aralia)  Dracaenas:  247A Dracena, green narrow leaved forms  247B Dracena, variegated narrow leaved forms  247C Dracena, green wide leaved forms  247D Dracena, variegated wide leaved forms  Pothos or Devil's lvy:  248 Epipremnum  249 Fatsia (Japanese Aralia)  Ferns:  250A Ferns, upright forms, please name  Ficus:
Part 2: Folia This part is for plants which are grown primarily for their foliage; it does not include plants grown unless excepted.  230 Aglaonema (Chinese Evergreen) 231 Alocasias 232 Anthuriums (foliage types only) 233 Araucaria (Norfolk Island Pine), one plant only. 234 Asparagus Ferns 235 Aspidistra (Cast Iron Plant) 236 Aucuba (Japanese Gold Dust Plant)  Begonias: Foliage types (flowers incidental) 237A Cane types (angel wings, etc.) 237B Rhizomatous (Iron Cross, Eyelash, beefsteak, lettuce leaf, etc.) 237C Rex begonia 237D Other leaf begonia  Bulbs, corms or tubers: 238A Caladium 238B Ledebouria (Silver squill or Scilla violacea) 238C Ornithogalum (Pregnant onion)  Brassaias (Schefflera or Queensland Umbrella Tree): 239A Brassaia (Umbrella tree, Schefflera)	220B Best Planter of Flowering Plants, at least 3 species or varieties in one container.  249 Plants  for their flowers or fruit which are not in bloom. More than one plant per container allowed  244 Cycas  Dieffenbachia (Dumb-cane):  245A Dieffenbachia, standard (limit of 24" container)  245B Dieffenbachia, dwarf  246 Dizygotheca (False Aralia)  Dracaenas:  247A Dracena, green narrow leaved forms  247B Dracena, variegated narrow leaved forms  247C Dracena, green wide leaved forms  247D Dracena, variegated wide leaved forms  Pothos or Devil's lvy:  248 Epipremnum  249 Fatsia (Japanese Aralia)  Ferns:  250A Ferns, upright forms, please name  Ficus:  Tree forms.
Part 2: Folia This part is for plants which are grown primarily for their foliage; it does not include plants grown unless excepted.  230 Aglaonema (Chinese Evergreen) 231 Alocasias 232 Anthuriums (foliage types only) 233 Araucaria (Norfolk Island Pine), one plant only. 234 Asparagus Ferns 235 Aspidistra (Cast Iron Plant) 236 Aucuba (Japanese Gold Dust Plant)  Begonias: Foliage types (flowers incidental) 237A Cane types (angel wings, etc.) 237B Rhizomatous (Iron Cross, Eyelash, beefsteak, lettuce leaf, etc.) 237C Rex begonia 237D Other leaf begonia  Bulbs, corms or tubers: 238A Caladium 238B Ledebouria (Silver squill or Scilla violacea) 238C Ornithogalum (Pregnant onion)  Brassaias (Schefflera or Queensland Umbrella Tree):	220B Best Planter of Flowering Plants, at least 3 species or varieties in one container.  249 Plants  for their flowers or fruit which are not in bloom. More than one plant per container allowed  244 Cycas  Dieffenbachia (Dumb-cane):  245A Dieffenbachia, standard (limit of 24" container)  245B Dieffenbachia, dwarf  246 Dizygotheca (False Aralia)  Dracaenas:  247A Dracena, green narrow leaved forms  247B Dracena, variegated narrow leaved forms  247C Dracena, green wide leaved forms  247D Dracena, variegated wide leaved forms  Pothos or Devil's lvy:  248 Epipremnum  249 Fatsia (Japanese Aralia)  Ferns:  250A Ferns, upright forms, please name  250B Ferns, hanging forms, please name  Ficus:  Tree forms.  251A Ficus, shrubby forms
Part 2: Folia This part is for plants which are grown primarily for their foliage; it does not include plants grown unless excepted.  230 Aglaonema (Chinese Evergreen) 231 Alocasias 232 Anthuriums (foliage types only) 233 Araucaria (Norfolk Island Pine), one plant only. 234 Asparagus Ferns 235 Aspidistra (Cast Iron Plant) 236 Aucuba (Japanese Gold Dust Plant)  Begonias: Foliage types (flowers incidental) 237A Cane types (angel wings, etc.) 237B Rhizomatous (Iron Cross, Eyelash, beefsteak, lettuce leaf, etc.) 237C Rex begonia 237D Other leaf begonia  Bulbs, corms or tubers: 238A Caladium 238B Ledebouria (Silver squill or Scilla violacea) 238C Ornithogalum (Pregnant onion)  Brassaias (Schefflera or Queensland Umbrella Tree): 239A Brassaia (Umbrella tree, Schefflera)	220B Best Planter of Flowering Plants, at least 3 species or varieties in one container.  249 Plants  To their flowers or fruit which are not in bloom. More than one plant per container allowed  244 Cycas  Dieffenbachia (Dumb-cane):  245A Dieffenbachia, standard (limit of 24" container)  245B Dieffenbachia, dwarf  246 Dizygotheca (False Aralia)  Dracaenas:  247A Dracena, green narrow leaved forms  247B Dracena, variegated narrow leaved forms  247C Dracena, green wide leaved forms  247D Dracena, variegated wide leaved forms  Pothos or Devil's lvy:  248 Epipremnum  249 Fatsia (Japanese Aralia)  Ferns:  250A Ferns, upright forms, please name  250B Ferns, hanging forms, please name  Ficus:  Tree forms.  251A Ficus, shrubby forms  251B Ficus, tree forms
Part 2: Folia This part is for plants which are grown primarily for their foliage; it does not include plants grown unless excepted.  230 Aglaonema (Chinese Evergreen) 231 Alocasias 232 Anthuriums (foliage types only) 233 Araucaria (Norfolk Island Pine), one plant only. 234 Asparagus Ferns 235 Aspidistra (Cast Iron Plant) 236 Aucuba (Japanese Gold Dust Plant)  Begonias: Foliage types (flowers incidental) 237A Cane types (angel wings, etc.) 237B Rhizomatous (Iron Cross, Eyelash, beefsteak, lettuce leaf, etc.) 237C Rex begonia 237D Other leaf begonia  Bulbs, corms or tubers: 238A Caladium 238B Ledebouria (Silver squill or Scilla violacea) 238C Ornithogalum (Pregnant onion)  Brassaias (Schefflera or Queensland Umbrella Tree): 239A Brassaia (Umbrella tree, Schefflera) 239B Heptapleurem arboricola (miniature Schefflera)	220B Best Planter of Flowering Plants, at least 3 species or varieties in one container.  age Plants for their flowers or fruit which are not in bloom. More than one plant per container allowed  244 Cycas  Dieffenbachia (Dumb-cane): 245A Dieffenbachia, standard (limit of 24" container) 245B Dieffenbachia, dwarf 246 Dizygotheca (False Aralia)  Dracaenas: 247A Dracena, green narrow leaved forms 247B Dracena, variegated narrow leaved forms 247C Dracena, green wide leaved forms 247D Dracena, variegated wide leaved forms  Pothos or Devil's lvy: 248 Epipremnum 249 Fatsia (Japanese Aralia)  Ferns: 250A Ferns, upright forms, please name 250B Ferns, hanging forms, please name Ficus: Tree forms. 251A Ficus, shrubby forms 251B Ficus, tree forms 251C Ficus, climbing forms
Part 2: Folia This part is for plants which are grown primarily for their foliage; it does not include plants grown unless excepted.  230 Aglaonema (Chinese Evergreen) 231 Alocasias 232 Anthuriums (foliage types only) 233 Araucaria (Norfolk Island Pine), one plant only. 234 Asparagus Ferns 235 Aspidistra (Cast Iron Plant) 236 Aucuba (Japanese Gold Dust Plant)  Begonias: Foliage types (flowers incidental) 237A Cane types (angel wings, etc.) 237B Rhizomatous (Iron Cross, Eyelash, beefsteak, lettuce leaf, etc.) 237C Rex begonia 237D Other leaf begonia  Bulbs, corms or tubers: 238A Caladium 238B Ledebouria (Silver squill or Scilla violacea) 238C Ornithogalum (Pregnant onion)  Brassaias (Schefflera or Queensland Umbrella Tree): 239A Brassaia (Umbrella tree, Schefflera) 239B Heptapleurem arboricola (miniature Schefflera)	220B Best Planter of Flowering Plants, at least 3 species or varieties in one container.  age Plants for their flowers or fruit which are not in bloom. More than one plant per container allowed  244
Part 2: Folia This part is for plants which are grown primarily for their foliage; it does not include plants grown unless excepted.  230 Aglaonema (Chinese Evergreen) 231 Alocasias 232 Anthuriums (foliage types only) 233 Araucaria (Norfolk Island Pine), one plant only. 234 Asparagus Ferns 235 Aspidistra (Cast Iron Plant) 236 Aucuba (Japanese Gold Dust Plant)  Begonias: Foliage types (flowers incidental) 237A Cane types (angel wings, etc.) 237B Rhizomatous (Iron Cross, Eyelash, beefsteak, lettuce leaf, etc.) 237C Rex begonia 237D Other leaf begonia  Bulbs, corms or tubers: 238A Caladium 238B Ledebouria (Silver squill or Scilla violacea) 238C Ornithogalum (Pregnant onion)  Brassaias (Schefflera or Queensland Umbrella Tree): 239A Brassaia (Umbrella tree, Schefflera) 239B Heptapleurem arboricola (miniature Schefflera)	220B Best Planter of Flowering Plants, at least 3 species or varieties in one container.  age Plants for their flowers or fruit which are not in bloom. More than one plant per container allowed  244 Cycas  Dieffenbachia (Dumb-cane): 245A Dieffenbachia, standard (limit of 24" container) 245B Dieffenbachia, dwarf 246 Dizygotheca (False Aralia)  Dracaenas: 247A Dracena, green narrow leaved forms 247B Dracena, variegated narrow leaved forms 247C Dracena, green wide leaved forms 247D Dracena, variegated wide leaved forms  Pothos or Devil's lvy: 248 Epipremnum 249 Fatsia (Japanese Aralia)  Ferns: 250A Ferns, upright forms, please name 250B Ferns, hanging forms, please name Ficus: Tree forms. 251A Ficus, shrubby forms 251B Ficus, tree forms 251C Ficus, climbing forms
Part 2: Folia  This part is for plants which are grown primarily for their foliage; it does not include plants grown unless excepted.  230 Aglaonema (Chinese Evergreen)  231 Alocasias  232 Anthuriums (foliage types only)  233 Araucaria (Norfolk Island Pine), one plant only.  234 Asparagus Ferns  235 Aspidistra (Cast Iron Plant)  236 Aucuba (Japanese Gold Dust Plant)  Begonias:  Foliage types (flowers incidental)  237A Cane types (angel wings, etc.)  237B Rhizomatous (Iron Cross, Eyelash, beefsteak, lettuce leaf, etc.)  237C Rex begonia  237D Other leaf begonia  Bulbs, corms or tubers:  238A Caladium  238B Ledebouria (Silver squill or Scilla violacea)  238C Ornithogalum (Pregnant onion)  Brassaias (Schefflera or Queensland Umbrella Tree):  239A Brassaia (Umbrella tree, Schefflera)  240A Coleus  240B Calathea (peacock plant)  Spider Plants:	220B Best Planter of Flowering Plants, at least 3 species or varieties in one container.  age Plants for their flowers or fruit which are not in bloom. More than one plant per container allowed  244
Part 2: Folia  This part is for plants which are grown primarily for their foliage: it does not include plants grown unless excepted.  230 Aglaonema (Chinese Evergreen) 231 Alocasias 232 Anthuriums (foliage types only) 233 Araucaria (Norfolk Island Pine), one plant only. 234 Asparagus Ferns 235 Aspidistra (Cast Iron Plant) 236 Aucuba (Japanese Gold Dust Plant)  Begonias: Foliage types (flowers incidental) 237A Cane types (angel wings, etc.) 237B Rhizomatous (Iron Cross, Eyelash, beefsteak, lettuce leaf, etc.) 237C Rex begonia 237D Other leaf begonia  Bulbs, corms or tubers: 238A Caladium 238B Ledebouria (Silver squill or Scilla violacea) 238C Ornithogalum (Pregnant onion)  Brassaias (Schefflera or Queensland Umbrella Tree): 239A Brassaia (Umbrella tree, Schefflera) 239B Heptapleurem arboricola (miniature Schefflera) 240A Coleus 240B Calathea (peacock plant)  Spider Plants: 241A Chlorophytum, green leaves	Age Plants for their flowers or fruit which are not in bloom. More than one plant per container allowed  244 Cycas  Dieffenbachia (Dumb-cane): 245A Dieffenbachia, standard (limit of 24" container) 245B Dieffenbachia, dwarf 246 Dizygotheca (False Aralia)  Dracaenas: 247A Dracena, green narrow leaved forms 247B Dracena, variegated narrow leaved forms 247C Dracena, green wide leaved forms 247D Dracena, variegated wide leaved forms 247D Dracena, variegated wide leaved forms  Pothos or Devil's lvy: 248 Epipremnum 249 Fatsia (Japanese Aralia)  Ferns: 250A Ferns, upright forms, please name 250B Ferns, hanging forms, please name 250B Ferns, hanging forms, please name 251A Ficus, shrubby forms 251B Ficus, tree forms 251C Ficus, climbing forms 252 Fittonia (Nerve plant) 253 Gynura (Velvet or purple passion plant) 254 Hypoestes (Pink polka dot plant)
Part 2: Folia  This part is for plants which are grown primarily for their foliage: it does not include plants grown unless excepted.  230 Aglaonema (Chinese Evergreen)  231 Alocasias  232 Anthuriums (foliage types only)  233 Araucaria (Norfolk Island Pine), one plant only.  234 Asparagus Ferns  235 Aspidistra (Cast Iron Plant)  236 Aucuba (Japanese Gold Dust Plant)  Begonias:  Foliage types (flowers incidental)  237A Cane types (angel wings, etc.)  237B Rhizomatous (Iron Cross, Eyelash, beefsteak, lettuce leaf, etc.)  237C Rex begonia  237D Other leaf begonia  Bulbs, corms or tubers:  238A Caladium  238B Ledebouria (Silver squill or Scilla violacea)  238C Ornithogalum (Pregnant onion)  Brassaias (Schefflera or Queensland Umbrella Tree):  239A Brassaia (Umbrella tree, Schefflera)  240A Coleus  240B Calathea (peacock plant)  Spider Plants:  241A Chlorophytum, green leaves  241B Chlorophytum, variegated leaves	220B Best Planter of Flowering Plants, at least 3 species or varieties in one container.  age Plants for their flowers or fruit which are not in bloom. More than one plant per container allowed  244
Part 2: Folia  This part is for plants which are grown primarily for their foliage; it does not include plants grown unless excepted.  230 Aglaonema (Chinese Evergreen) 231 Alocasias 232 Anthuriums (foliage types only) 233 Araucaria (Norfolk Island Pine), one plant only. 234 Asparagus Ferns 235 Aspidistra (Cast Iron Plant) 236 Aucuba (Japanese Gold Dust Plant)  Begonias: Foliage types (flowers incidental) 237A Cane types (angel wings, etc.) 237B Rhizomatous (Iron Cross, Eyelash, beefsteak, lettuce leaf, etc.) 237C Rex begonia 237D Other leaf begonia  Bulbs, corms or tubers: 238A Caladium 238B Ledebouria (Silver squill or Scilla violacea) 238C Ornithogalum (Pregnant onion)  Brassaias (Schefflera or Queensland Umbrella Tree): 239A Brassaia (Umbrella tree, Schefflera) 240A Coleus 240B Calathea (peacock plant)  Spider Plants: 241A Chlorophytum, green leaves 241B Chlorophytum, variegated leaves 242 Crotons	220B Best Planter of Flowering Plants, at least 3 species or varieties in one container.  239 Plants  The for their flowers or fruit which are not in bloom. More than one plant per container allowed cycles  244 Cycas  Dieffenbachia (Dumb-cane):  245A Dieffenbachia, standard (limit of 24" container)  245B Dieffenbachia, dwarf  246 Dizygotheca (False Aralia)  Dracaenas:  247A Dracena, green narrow leaved forms  247B Dracena, variegated narrow leaved forms  247C Dracena, variegated wide leaved forms  247D Dracena, variegated wide leaved forms  Pothos or Devil's lvy:  248 Epipremnum  249 Fatsia (Japanese Aralia)  Ferns:  250A Ferns, upright forms, please name  250B Ferns, hanging forms, please name  Ficus:  Tree forms.  251A Ficus, shrubby forms  251C Ficus, climbing forms  252 Fittonia (Nerve plant)  253 Gynura (Velvet or purple passion plant)  1resines (Beefsteak or bloodleaf plant):  1resines (Beefsteak or bloodleaf plant):  1resines, red leaved
Part 2: Folia  This part is for plants which are grown primarily for their foliage: it does not include plants grown unless excepted.  230 Aglaonema (Chinese Evergreen)  231 Alocasias  232 Anthuriums (foliage types only)  233 Araucaria (Norfolk Island Pine), one plant only.  234 Asparagus Ferns  235 Aspidistra (Cast Iron Plant)  236 Aucuba (Japanese Gold Dust Plant)  Begonias:  Foliage types (flowers incidental)  237A Cane types (angel wings, etc.)  237B Rhizomatous (Iron Cross, Eyelash, beefsteak, lettuce leaf, etc.)  237C Rex begonia  237D Other leaf begonia  Bulbs, corms or tubers:  238A Caladium  238B Ledebouria (Silver squill or Scilla violacea)  238C Ornithogalum (Pregnant onion)  Brassaias (Schefflera or Queensland Umbrella Tree):  239A Brassaia (Umbrella tree, Schefflera)  240A Coleus  240B Calathea (peacock plant)  Spider Plants:  241A Chlorophytum, green leaves  241B Chlorophytum, variegated leaves	age Plants for their flowers or fruit which are not in bloom. More than one plant per container allowed  244 Cycas  Dieffenbachia (Dumb-cane): 245A Dieffenbachia, standard (limit of 24" container) 245B Dieffenbachia, dwarf 246 Dizygotheca (False Aralia)  Dracaenas: 247A Dracena, green narrow leaved forms 247B Dracena, variegated narrow leaved forms 247C Dracena, green wide leaved forms 247D Dracena, variegated wide leaved forms  Pothos or Devil's lvy: 248 Epipremnum 249 Fatsia (Japanese Aralia)  Ferns: 250A Ferns, upright forms, please name 250B Ferns, hanging forms, please name Ficus: Tree forms. 251A Ficus, shrubby forms 251C Ficus, climbing forms 252 Fittonia (Nerve plant) 253 Gynura (Velvet or purple passion plant) Hypoestes (Pink polka dot plant): Iresines (Beefsteak or bloodleaf plant):
Part 2: Folia  This part is for plants which are grown primarily for their foliage; it does not include plants grown unless excepted.  230 Aglaonema (Chinese Evergreen) 231 Alocasias 232 Anthuriums (foliage types only) 233 Araucaria (Norfolk Island Pine), one plant only. 234 Asparagus Ferns 235 Aspidistra (Cast Iron Plant) 236 Aucuba (Japanese Gold Dust Plant)  Begonias: Foliage types (flowers incidental) 237A Cane types (angel wings, etc.) 237B Rhizomatous (Iron Cross, Eyelash, beefsteak, lettuce leaf, etc.) 237C Rex begonia 237D Other leaf begonia  Bulbs, corms or tubers: 238A Caladium 238B Ledebouria (Silver squill or Scilla violacea) 238C Ornithogalum (Pregnant onion)  Brassaias (Schefflera or Queensland Umbrella Tree): 239A Brassaia (Umbrella tree, Schefflera) 240A Coleus 240B Calathea (peacock plant)  Spider Plants: 241A Chlorophytum, green leaves 241B Chlorophytum, variegated leaves 242 Crotons	age Plants for their flowers or fruit which are not in bloom. More than one plant per container allowed  244 Cycas  Dieffenbachia (Dumb-cane): 245A Dieffenbachia, standard (limit of 24" container) 245B Dieffenbachia, dwarf 246 Dizygotheca (False Aralia)  Dracaenas: 247A Dracena, green narrow leaved forms 247B Dracena, variegated narrow leaved forms 247C Dracena, green wide leaved forms 247D Dracena, variegated wide leaved forms 247D Dracena, variegated wide leaved forms  Pothos or Devil's lvy: 248 Epipremnum 249 Fatsia (Japanese Aralia)  Ferns: 250A Ferns, upright forms, please name 250B Ferns, hanging forms, please name 250B Ficus, shrubby forms 251A Ficus, shrubby forms 251A Ficus, tree forms 251C Ficus, climbing forms 252 Fittonia (Nerve plant) 253 Gynura (Velvet or purple passion plant) 254 Hypoestes (Pink polka dot plant)  Iresines (Beefsteak or bloodleaf plant): 255A Iresine, red leaved

#### Ivies: Enter ivy topiaries in Part 4. 262 Philodendrons (containers limited to 24" in diameter) 256A Cissus (Kangaroo Ivy; Begonia Tree-bine; Grape Ivy) x Fatshedra (Tree Ivy) 256B Pilea: 256C German or Baltic Ivy, green leaved 263A Pilea, creeping forms (Creeping Charlies) Pilea, upright forms (Aluminum plant, P.I. 'Moon Valley', 256D German or Baltic Ivy, variegated leaves 263B 256E Hedera (English ivies), green leaved Silver Tree, etc.) 256F Hedera (English ivies), variegated leaves 256G Polyscias (Aralias): Swedish Ivy (Plectranthus, Candle Plant), self-colored leaves, Swedish Ivy (Plectranthus, Candle Plant), variegated leaves 264A Polyscia, green leaved forms 256H Maranta (Prayer Plants) Polyscia, variegated leaved forms 257 264B 258 Monstera (Swiss Cheese plant) 264C Ming Aralia Radermachia (China Doll) 265 Palms: 266 Saxifrage (Strawberry geranium/strawberry begonia) 259A Palms, large, limit of 24" container 259B Palms, small Spiderworks (Wandering Jews): Callisa (Wandering inch plant Pelargoniums (Geraniums): 267B Gibasis (Tahitian Bridal Veil) Foliage types: Rhoeo (Moses-in-the-cradle) 267C 260A Fancy leaved forms 267D Setcrasea (Purple-heart) 260B Scented Wandering Jew, green leaves 267E Collection of Fancy or Scented, at least 5 types in separate 260C 267F Wandering Jew, variegated leaves containers. 268 Synongiums (Arrowhead plants) Peperomia: 269 Tolmiea (Piggyback plant) Peperomia, green clumping types 270 Yuccas 261A Peperomia, variegated clumping types 271 Any Other Foliage Plant, one container 261C Peperomia, green trailing types 261D Peperomia, variegated trailing types Best Collection of Foliage Plants, at least 5 different genuses in Peperomia, green upright types 261F 272A 261F Peperomia, variegated upright types separate containers, named 272B Best Planter of Foliage Plants, at least 3 different genuses in a Best Collection of Peperomias, at least 5 different types in 261G single container, named. separate containers 261H Best Planter of Peperomias, at least 3 different types in one Part 3: Cacti and Succulents ONLY ONE ENTRY PER LOT NUMBER. Cacti and succulents are very similar types of plants which have

only one entry per lot number. Cacti and succulents are very similar types of plants which have adapted to drought in whole or in part of their life cycle. It is useful to know that all cacti are succulents but not all succulents are cacti. They are differentiated by the presence or absence of areoles, which are foreshortened branches. Little tufts of hairs, bristles or spines grow from these joints, which give rise to the flowers. All cacti have areoles; no succulents have them.

	rt Cacti:	316	Collection (Jungle types), at least 5 different
300	Cylindrical shape		types in separate containers
301	Candelabra shape	317	Collection of Succulents, at least 5 different
302	Columnar shape		types in separate containers
303	Hanging	318	Collection of Cacti and Succulents, at least 5
304	Clustering		different types in separate containers
305	Star shape		
306	Chinned globe		
307	Globular shape		
308	Spherical shape		
309	Pincushion shape	Plant	ers:
310	Other	319	Planter of Desert Types, at least 3 different
			types in one container
Jung	le or Epiphytic Cacti: (Need not be in bloom to	320	Planter of Succulents, at least 3 different types
comp	oete)		in one container
311	Epiphyllums (Orchid cacti)	321	Planter of Cacti and Succulents, at least 3
312	Rhipsalidopsis (Easter cactus)		different types in one container
313	Rhipsalis (Drunkard's Dream)		
314	Schlumbergera (Christmas or Thanksgiving	Succ	ulents:
	cactus)	322	Pregnant Onion
		323	Adenium (Desert Roase)
Colle	ctions and Planters of Cacti and/or Other	324	Aeonium
Succ	ulents	325	Agave
Colle	ctions:	326	Aloe
315	Collection (Desert types), at least 5 different	327	Bromeliads (succulent species)
	types in separate containers	328	Starfish
	-	329	Ponytail Palm

330	Ceropegia (Rosary Vines) Please hang or	Sansevieria: (Mother-in-law-tongue	e)
	provide tray to stems of pendant kinds.	337 Sansevieria, green leaves	
331	Jade Tree	338 Sansevieria, variegated leav	es
332	Euphorbia	339 Sansevieria, rosette shaped	leaves
333	Haworthia		
334	Kalanchoe	340 Sedum, upright form, self-co	olored leaves
335	Living Stones and Lithiops	341 Senecio, pendant (String of	Beads)
336	Pleiospilos (Living Rock)	342 Any other Succulent	-

#### Part 4: Special Culture Plants, Outdoor Planters and Yards

Plants entered in this part should reflect some special contrived growing method which features, alters, or accentuates some natural characteristic, or which are grown together for aesthetic effect for outdoor beauty.

#### **Special Hanging Plants**

- 400 Flowering
- 401 Foliage, green
- 402 Foliage, variegated
- 403 Hanging Indoor Planter, at least 3 kinds in one container

#### **Specialty Plants**

- 405 Topiary
- 407 Bonsai

#### **Indoor Container Gardens**

- 410 Bottle Garden, one container under 24 inches
- 411 Dish Garden, one container under 10 inches
- 412 Terrarium, may be partially open
- 413 Scene, limited to 24 inches or smaller, may include manmade objects

#### **Outdoor Containers and Planters**

- 414 Outdoor planter, under 12 inches, foliage plants predominating
- 415 Outdoor planter, under 12 inches, flowering plants predominating
- 416 Outdoor planter, over 12 inches and under 24 inches, foliage plants predominating
- 417 Outdoor planter, over 12 inches and under 24 inches, flowering plants predominating
- 418 Outdoor planter, over 24 inches, foliage plants predominating
- 419 Outdoor planter, over 24 inches, flowering plants predominating

#### Yards

#### 420 Best Yard

\*Lot 420 is eligible for the Paul Boetticher Award. Entries limited to the metro Dillon area. Pictures of the yard are necessary for display at the Fair. Yards will be judged on Judging Day, which is usually Friday. Efforts will be made to contact entrants so they can be present to answer judges' questions; however it is not mandatory for the owner to be present at the judging. If an entered yard cannot be accessed safely, it will not be judged.

#### **Division III - Artistic Design**

#### **General Design Information:**

Plant materials need not be grown by the exhibitor; all materials must be properly conditioned. Artistic design results from the interaction of the principles of design with the elements of design. Design principles are similar to art principles: Balance, Dominance, Contrast, Rhythm, Proportion and Scale. Design elements are: Line, Space, Form, Pattern, Color, Texture and Size. The exhibitor brings individual creativity and expression to the plastic organization of components, resulting in designs of beauty, harmony, and distinction.

Creative and Tradition designs are permitted in all lots not specifically limited to one or the other design types. Creative and Traditional designs are classified according to National Garden Club criteria. The Superintendent reserves the right to move any and all designs to assist in the judging process. An exhibitor should check before judging to make sure that the design is presented as intended. Pre-registration for hanging designs and those designs which need a power source is appreciated; the Superintendent should be notified of any Functional Table designs in order to properly stage them.

Accessories are permitted in all lots unless specifically prohibited and are required in some. Backgrounds are permitted in all designs where appropriate. Small and miniature designs are meant to be viewed at the judges' eye level and will be staged to best exhibit the designs.

Containers are the bases for designs; and since they are an integral part of the design, all principles and elements apply. The newest trend in design is containerless designs which rely on construction for stability and often use tubes for water or use hardy plant materials which will not readily dry out.

#### **DIVISIONS IN DESIGN**

In order to create interest in the Design Division, it is divided into Youth and Adult Sections. Sections are further divided into NOVICE, INTERMEDIATE AND EXPERIENCED levels.

#### **Adult Divisions:**

**Novice Designer:** any person, 18 and older, who is a first time entrant in the Design Division at the Beaverhead County Fair or a person who has not won more than two (2) blue ribbons in the Design Division at the Beaverhead County Fair.

**Intermediate Designer:** any person, 18 and older, who has entered the Design Division at the Beaverhead County Fair in prior years and who has won two (2) or more blue ribbons in the Design Division.

**Experienced Designer:** any person, 18 and older, who has attended flower design or Flower Show School or served as a judge at a fair or standard flower show.

\*The Superintendent keeps a record of the blue ribbons won by exhibitors; if the exhibitor has questions, please inquire. When entering the exhibitor should designate the entry with the appropriate designation: N, I or E, following the lot number.

#### **Youth Divisions:**

Youth entries in design are not restricted to any Lots, but are specially designated in Lots 503 –506. Please state the grade level on the application. Youth is divided as follows:

Grades K – 3: Add "A" to the Lot Number Grades 4 - 6: Add "B" to the Lot Number

Grades 7 - 9: Add "C" to the Lot Number

#### Awards in the Design Division:

All lots allowing dried materials in the design are eligible for the Louise Riley Dried Arrangement Award. All lots designated with an "E" following the Lot Number are eligible for the Best of Show Arrangements, Experienced; all lots designated with an "I" following the Lot Number are eligible for the Best of Show Arrangements, Intermediate; all lots designated with an "N" are eligible for the Best of Show Arrangements, Novice. Lots 554 and 555 inclusive are eligible for the Esther Speich Corsage/Boutonniere Award.

#### **Arrangements Featuring Line and Form:**

Designers' choice of materials.

For Grades 10-12 and Adults:

500 Line Arrangement

501 Mass Arrangement

502 Line-Mass Arrangement

#### For Youth ONLY, Grades K-9:

503Y- Three Flowers in a Vase (Line Arrangement)

504Y- Flowers in a Basket (Mass Arrangement)

505Y- Flowers with/in a Toy (Line-Mass Arrang.)

506Y- Flowers in a Vase (Line-Mass Arrangement)

# **Arrangements Featuring Color: No accessories;** fresh flowers only.

507 Arrangement in white: use white container, foliage need not be white

508 Monochromatic arrangement: different tints and tones of one hue; foliage allowed

509 Arrangements featuring a spilt complement

#### **Arrangements Featuring Size:**

Three Inch Arrangements: may not exceed 3" in

any dimension

510 Fresh only

511 Dried only

512 Combination of Fresh and dried

Five Inch Arrangements: may not exceed 5" in any

dimension

513 Fresh only

514 Dried only

515 Combination of Fresh and dried

Eight Inch Arrangements: may not exceed 8" in any

dimension

516 Fresh only

517 Dried only

518 Combination of Fresh and dried

Twelve Inch Arrangements: may not exceed 12

inches in any direction

519 Fresh only

520 Dried only

521 Combination of Fresh and dried

<u>Three Foot Arrangements</u>: must exceed three feet in at least one dimension

522 Fresh only

523 Dried only

524 Combination of Fresh and dried

# Arrangements Using Non-Floral Plant Materials, fresh plant materials only:

- 525 Arrangement using foliage only
- 526 Arrangement using fruits and vegetables: fruit or vegetable foliage only
- 527 Arrangement using evergreen plant materials: berries and cones allowed. No wreaths or swags in this lot; please see Lot 538. For Trees, see Lot 539.

# Arrangements Using Wood: Fresh and/or dry plant materials allowed

528 Arrangements featuring decorative wood

529 Arrangements using decorative wood

# **Arrangements Using Dried Plant Materials:** dried plant materials only

- 530 Arrangement using dried flowers only; dried foliage required
- 531 Arrangement using dried plant materials

# **Arrangements for the Home:** Fresh and/or dried, plant materials allowed; accessories required.

532 Arrangement for Wall, Door or Window

533 Arrangement for Living Room or Family Room

534 Arrangement for Kitchen

535 Arrangement for Bedroom and/or Bath

## Table Arrangements: Designer's choice of plant materials

- 536 Arrangement for the Table (Decorative Unit-Centerpiece only)
- 537 Functional Table (All functional tables are set for the actual service of food; limited to two place settings; napkins required; maximum 12" cloth drop.) Name type of table: al fresco, semi-formal, tray, etc. Exhibitors may be asked to supply table, limited to less than 3 sq. ft.
- 538 Exhibition Table, Type I

# Arrangements for Holidays, Seasons and Festive Occasions:

Fresh, dried or combination of plant materials permitted.

- 539 Winter Holidays-Dec through Feb-Design type=Traditional
- 539A Winter Holidays-Dec through Feb-Design type=Creative
- 540 Spring Holidays-March through May-Design type=Traditional

- 540A Spring Holidays-March through May-Design type=Creative
- 541 Summer Holidays-June through Aug-Design type=Traditional
- 541A Summer Holidays-June through Aug-Design type=Creative
- Fall Holidays-Sept through Nov-Design type=Traditional
- 542A Fall Holidays-Sept through Nov-Design type=Creative
- 543 Festive Occasion-Design Type=Traditional
- 543A Festive Occasion-Design Type=Creative

Creative Designs: Any of the National Garden Club recognized creative designs may be entered in these lots. Please name the design type (i.e.: lighted, parallel, underwater, tapestry, etc.) Please pre-register any hanging type and lighted or kinetic design which requires an electrical outlet.

544 Creative Arrangement, fresh

545 Creative Arrangement, dried

546 Creative Arrangement, combination of fresh and dried

#### **Traditional and Period Designs:**

547 Traditional, fresh only

548 Traditional, dried only

549 Traditional, combination of materials

550 Period Design, fresh only. Name the period.

**Thematic Designs:** These arrangements should interpret any universal theme such as love, religious expression, sorrow, joy, triumph, art, literature, painting, etc. No national flags or religious symbols may be used in water, out of respect for the nation or religious tradition.

- 551 Fresh plant material, Design type=Traditional
- 551A Dried plant material, Design type=Creative
- 552 Combination of fresh and dried plant material, Design type=Traditional
- 552A Combination of fresh and dried plant material, Design type=Creative

Corsages and Boutonnieres: Lots 554A - C and 555A - C are eligible for the Esther Speich Best Corsage/ Boutonniere Award. Two (2) Pins required for corsages; boutonnieres must have one pin and more than one flower.

- 554A Corsages using fresh plant materials: ribbons, trimmings, etc. must not be more than ½ of design
- 554B Corsages using dried plant materials: ribbons, trimmings, etc., must not be more than ½ of design
- 554C Corsages using fresh and dried plant materials: ribbons, trimmings, etc., must not be more than ½ of the design

555A Boutonnieres: using fresh plant materials: ribbons, trimmings, etc., must not be more than ½ of design

555B Boutonnieres: using dried plant materials: ribbons trimmings, etc., must not be more than ½ of the design

555C Boutonnieres: using fresh and dried plant materials: ribbons, trimmings, etc., must not be more than ½ of the design

#### **Arrangements Featuring the Container:**

556 Flowers in a basket, fresh

557 Flowers in a basket, dried

558 Arrangement in an unusual container, fresh

559 Arrangement in an unusual container, dried

## Fun Facts for Kids

Cacti are native to the Americas, ranging from Patagonia in South America through to areas of western Canada. One species, Rhipsalis baccifera, is the exception, it is also found in tropical Africa, Madagascar and Sri Lanka. It is thought that droppings from migratory birds dispersed the Rhipsalis seed in these other lands.

The spines (thorns, stickers) of a cactus are highly modified versions of plant leaves, there are very few cacti species with true plant leaves. These sharp spines and the thick tough skin of the stem help to protect the cactus from animals who would otherwise have easy access to the liquid inside.

There are 1,500 to 1,800 species of cacti. Each species for the most part fall into one of two core cacti categories, these being opuntias or cactoids.

The cactus manages to collect its water using its quite large root system. Small thin roots grow near the surface of the soil and collect as much rainwater as quickly as possible during the few times it rains. Cacti can also have a single long thick root called a taproot which grows much deeper to reach underground water supplies when the top soil is dry.


Cacti can gather and hold a lot of water in their stems. The water is not pure, clear water but is quite a thick viscous liquid. It is drinkable though and has been known to save many people's lives in the desert.

The sunflower is a large inflorescence, this means the flower head is actually made of many tiny flowers called florets. Central florets look like the center of a normal flower while the outer florets look like yellow petals and together they make up a "false flower". This natural design helps insects and birds to easily see the sunflower and after pollination every little flower or floret produces a seed.

The flowers within a sunflower head are clustered in a spiral pattern whereby each floret is oriented towards the next by the golden angle of 137.5°. This produces a pattern of interconnecting spirals. The number of left and right spirals are consecutive Fibonacci numbers. Normally there are 34 spirals in one direction and 55 in the other. Very large sunflowers can have 89 in one direction and 144 in the other.

There are two kinds of sunflower seeds. Sunflower oil which is used in cooking and in margarines is made from black seeds and snack food is made from the striped seeds. The seeds can also be used as bird feed.





#### **DEPARTMENT N - CULINARY - FOODS**

Superintendent: Carla Andrus (406) 835-3881

Entry: Tuesday, August 31 from 10 a.m. to 8 p.m.

Judging: Wednesday, September 1

#### **SPECIAL AWARDS & SPONSORS:**

#### **Adult Division:**

Best of Show, Baked Foods - \$25.00 - Terry Johnson & Elaine Husted (To win: must have entered at least 3 baked items and one must be a yeast exhibit) Champion Baked Foods - \$10.00 - High Peaks Federal Credit Union

Reserve Champion Baked Foods - \$5.00 - Dennis & Jerry Jo Rehse

Champion Quick Bread - \$10.00 - Jeannette Redfield

Champion Yeast Exhibit - \$10.00 - Rocky Mountain ATM's

Champion Honey Exhibit - 5 lbs. Honey - Beaverhead Honey

Champion Pie - \$10.00 - Windmill Livestock, Tom & Sharon Rice

Champion Cookies - \$10.00 - Randy & Helen Tommerup

Champion Cake - \$10.00 - Randy & Helen Tommerup

Champion Candy - \$10.00 - Beaverhead Co. Fair

Champion Canned Foods - \$10.00 - Dennis & Jerry Jo Rehse

Champion Canned Jam. Jelly or Preserves - \$10.00 - Mary Ann Nicholas

Champion Refrigerator / Freezer Foods - \$10.00 - Richard & Dorothy Wheeler

Champion Dehydrated Food - \$10.00 - Terry Johnson & Elaine Husted; Subway

Champion Dill Pickles - \$10.00 - Dr. Ron Loge

Champion Other Pickles - \$10.00 - Farmers Union Insurance, Judy Siring Agency; McIsaac Appraisals

Best of Show Canned Foods - \$15.00 - Beaverhead County Fair

(To win: must have entered at least 3 canned items)

Best of Show Canned Jam, Jelly or Preserves - \$15.00 - Beaverhead County Fair

(To win: must have entered at least 3 canned items)

Superintendent's Award - \$15.00 - Beaverhead County Fair

(To win: must have entered at least 5 culinary items)

Best of Show Professional Exhibit - \$15.00 - Beaverhead County Fair

#### **Youth Division:**

Champion Baked Foods - \$10.00 - Pat Brown

Reserve Champion Baked Foods - \$5.00 - Richard & Dorothy Wheeler

Champion Yeast Exhibit - \$10.00 - Candy Hoerning, Justice of the Peace

Reserve Champion Yeast Exhibit - \$5.00 - Terry Johnson & Elaine Husted

**Champion Honey Exhibit** - 5 lbs. Honey - Beaverhead Honey

Champion Quick Bread - \$10.00 - Great Harvest Franchising, Inc.

Reserve Champion Quick Bread - \$5.00 - Richard & Dorothy Wheeler

Grand Champion Pie-\$10.00 - Nancy Johnson

Reserve Champion Pie - \$5.00 - Randy & Helen Tommerup

Champion Cake - \$10.00 - McIsaac Appraisals

Reserve Champion Cake - \$5.00 - LS Ready Mix

Champion Cookies - \$10.00 - McIsaac Appraisals

Reserve Champion Cookies - \$5.00 - McIsaac Appraisals

Champion Candy - \$10.00 - Richard & Dorothy Wheeler

Reserve Champion Candy - \$5.00 - Richard & Dorothy Wheeler

Champion Canned Foods - \$10.00 - Richard & Dorothy Wheeler

Reserve Champion Canned Foods - \$5.00 - Richard & Dorothy Wheeler

Champion Refrigerator Freezer Foods - \$10.00 - Pat Brown

Reserve Champion Refrigerator Freezer Foods - \$5.00 - Terry Johnson & Elaine Husted

Busy Baker Award - \$15.00 - Beaverhead County Fair

(To win: must have entered at least 5 culinary items)



### **Adult Point Prize Awards**

Point Prize - Baked Foods

**1st Place** - \$15.00 - Dr. Ron Loge; Vigilante Electric **2nd Place** - \$10.00 - Great Harvest Franchising, Inc.

3rd Place - \$5.00 - Sundowner Motel

Point Prizes are awarded based on accumulated points for ribbons awarded.

Blue=3, Red=2, White=1

**Point Prize - Canned Foods** 

1st Place - \$15.00 - Vigilante Electric Co-op 2nd Place - \$10.00 - Mary Ann Nicholas

3rd Place - \$5.00 - Candy Hoerning, Justice of the Peace

Point Prize - Refrigerator Foods

1st Place - \$15.00 - Dr. Ron Loge

2nd Place - \$10.00 - Terry Johnson & Elaine Husted

3rd Place - \$5.00 - Randy & Helen Tommerup

### **Department N - Culinary**

#### **General Rules:**

- 1. Limit of one entry per lot for each exhibitor.
- 2. All containers must be easy to open and reclose for sampling by the judges. (Ensure that canning rings are not stuck—use twisty ties instead of tape, etc.)
- 3. Recipe required for Low-sugar, Honey, Gluten-free entries, and anything with artificial sweeteners.
- 4. Youth must designate age on entry form & tag, and add 'Y' to the lot number if 11 years or younger (106Y), or add 'YY' to the lot number if 12 years or older (106YY).
- 5. Professionals are defined as anyone who is a chef, cooks at a restaurant or catering business, has a Home Economics degree, or sells food that derives 50% or more of their income. Add 'P' to lot number (106P).

# CALLING ALL COOKS

Divisions for Youth, Adult and Professionals!!!

Cash Prizes Bragging Rights Fun

2021 Beaverhead County Fair

#### **Division I – Canned Foods**

- 1. All entries must be prepared by the exhibitor since last year's Fair.
- 2. Each entry must be labeled with:
  - a. name of food
  - b. date preserved
  - c. method used (water-bath, steam, pressure, etc. paraffin seal is not acceptable)

#### **Standards for Judging Canned Foods**

Appropriate labeling, fullness of jar, uniformity of size & arrangement, condition of product & liquid, color, flavor & aroma.

Fruit		Veget	tables	Pickle	es & Relish
101	Apples	121	Asparagus	141	Beet pickles- sliced
102	Applesauce	122	Beans	142	Beet pickles- whole
103	Apricots	123	Beets	143	Bean pickles
104	Cherries	124	Carrots	144	Zucchini pickles
105	Peaches	125	Corn	145	
106	Pears	126	Peas	146	Cucumber pickles- dill or sour
107	Plums	127	Tomatoes	147	Cucumber pickles- sweet
108	Rhubarb	128	Stewed Tomatoes	148	Bread & Butter pickles
109	Berries	129	Tomato Sauce	149	Tomato pickles
110	Fruit juice	130	Tomato Juice	150	Crabapple pickles
111	Fruit sauce	131	Sauerkraut	151	Watermelon pickles
112	Mixed fruit	132	Pumpkin or Squash	152	Other pickles
113	Other fruit	133	Mixed vegetables	153	Chutney
Meats	•	134	Other vegetables	154	Beet relish
	Meat	135	Soup or Chili	155	Mixed Vegetable relish
116	Fish	136	Other Sauce (chili, BBQ, etc.)	156	Zucchini relish
117	Poultry	137	Salsa- Tomato	157	Other relish
118		138	Salsa- Other		

**Jelly** consists of firmly jelled translucent fruit juice.

Jams use crushed/chopped fruit, and are not as stiff as jelly.

Preserves have firm fruit pieces in jelled syrup.

Conserves are multi-fruit with the addition of optional nuts & raisins.

Fruit Butter consists of pulp cooked until thick.

Jelly		Jams	
•	Apple jelly		
162			Strawberry jam
	Gooseberry jelly		Raspberry jam
	, , ,		Blueberry jam
	Currant jelly	178	Mixed Berry jam
	Other berry jelly	179	Chokecherry jam
	Vegetable jelly	180	Gooseberry jam
167	, , - ,	181	Apricot jam
168	Chokecherry jelly		Peach jam
169	Grape jelly		Cherry jam
	Low-sugar jelly		Rhubarb-Strawberry jam
171	Other jelly		Rhubarb-other fruit jam
			Plum jam
	0		Mixed fruit jam
	A COMON		Vegetable jam
73	A company of		Low-sugar jam
Sales of the sales		190	Other jam
1	/		•
100			

#### Preserves, etc.

191 Rhubarb Preserves
192 Low-sugar preserves
193 Other preserves
194 Marmalade
195 Conserves
196 Apple Butter
197 Other Fruit Butter
198 Single Fruit Syrup

199 Mixed Fruit Syrup

#### **Division II - Baked Foods**

- 1. No commercially prepared mixes may be used, except in lot #461.
- 2. Entries to be on small disposable plate, placed inside easy-open plastic bag— however, large entries, such as decorated cakes, may require covered board & plastic wrap.
- 3. Quantity: ½ loaf of breads, including tea rings, etc. (about 6" of long thin braids, etc.)
  - 4 of cookies, doughnuts, candy, rolls & other small items.
  - 1/4 of pies & cakes— except empty pie shell & decorated cakes.

#### Standards for Judging Baked Foods

Uniformity and appropriateness of size, shape, color, arrangement, flavor, aroma, moistness, texture, tenderness etc

#### **Yeast Breads**

- 201 White bread
- 202 Whole Wheat bread
- 203 Entirely Whole Wheat bread
- 204 Rve bread
- 205 French bread
- 206 Oatmeal bread
- 207 Batter bread or unkneaded
- 208 Swedish tea ring or braids
- 209 Povitica
- 210 Dinner rolls
- 211 Whole Wheat rolls
- 212 Hamburger or Hot Dog buns
- 213 Cinnamon rolls (unfrosted)
- 214 Sticky buns
- 215 Fancy rolls
- 216 Raised Doughnuts (unsugared)
- 217 Bagels
- 218 Bread Sticks
- 219 Pretzels
- 220 Other yeast bread

#### Sourdough

- 261 White bread
- 262 Whole Wheat bread
- 263 French bread
- 264 Cake
- 265 Doughnuts
- 266 Biscuits
- 267 Dinner Rolls
- 268 Pancakes
- 269 Other sourdough item

#### Cookies

- 301 Oatmeal drop cookies
- 302 Chocolate drop cookies
- 303 Molasses cookies
- 304 Rolled sugar cookies
- 305 Other sugar cookies
- 306 Pinwheel cookies
- 307 Ginger cookies
- 308 Filled cookies
- 309 Peanut Butter cookies
- 310 Ice box cookies
- 311 Fudge or Chocolate Brownies
- 312 Other brownies (blonde, etc.)
- 313 Bar cookies- fruit
- 314 Bar cookies- other

#### **Quick Breads**

- 241 Date bread
- 242 Apple bread
- 243 Banana bread
- 244 Rhubarb bread
- 245 Other fruit bread
- 246 Zucchini-Nut bread
- 247 Zucchini-Fruit-bread
- 248 Zucchini-other bread
- 249 Pumpkin bread
- 250 Carrot bread
- 251 Crackers
- 252 Biscuits- plain
- 253 Biscuits- herb, cheese, etc.
- 254 Muffins- plain
- 255 Muffins- fruit, cheese, etc.
- 256 Scones
- 257 Doughnuts (unsugared)
- 258 Other quick bread



- 315 Spritz cookies
- 316 No-bake cookies
- 317 Shaped or molded cookies
- 318 Tollhouse Chocolate chip
- 319 Other Chocolate chip cookies
- 320 Other chip (mint, cherry, etc.)
- 321 Coconut cookies
- 322 Carrot cookies
- 323 Pumpkin cookies
- 324 Zucchini cookies
- 325 Shortbread cookies
- 326 Biscotti
- 327 Snickerdoodles
- 328 Other cookies

#### Cakes

- 341 White layer cake- frosted
- 342 Chocolate layer cake- frosted
- 343 Angel Food cake- unfrosted
- 344 Sponge cake- unfrosted
- 345 Chiffon cake- unfrosted
- 346 Pound cake- unfrosted
- 347 Jelly Roll cake
- 348 Carrot cake
- 349 Oatmeal cake
- 350 Spice cake
- 351 Applesauce cake
- 352 Zucchini cake
- 353 Fruitcake
- 354 Sheet cake
- 355 Other cakes
- 356 Cupcakes- unfrosted
- 357 Cupcakes- frosted
- 358 Cupcakes- decorated
- 359 Decorated cake

#### Honey (sweetener is 50% honey min.)

- 401 Honey bread- white
- 402 Honey bread- whole wheat
- 403 Honey Rolls- white
- 404 Honey Rolls- whole wheat
- 405 Honey Quick bread
- 406 Honey Muffins
- 407 Honey Cookies
- 408 Honey Cakes
- 409 Baklava
- 410 Granola (1/2 pint)
- 411 Other Honey item

#### **Pies**

- 421 Apple pie
- 422 Cherry pie
- 423 Peach pie
- 424 Berry pie
- 425 Mincemeat pie
- 426 Rhubarb pie
- 427 Nut pie (pecan, cashew, etc.)
- 428 Other pie
- 429 Unfilled pastry pie shell

#### Candy


- 441 Fudge
- 442 Divinity
- 443 Peanut Brittle
- 444 Other Nut Brittle
- 445 Nut Clusters or Turtles
- 446 Truffles
- 447 Caramels
- 448 Party Mints
- 449 Chocolates
- 450 Almond Roca
- 451 Other candy

#### **Miscellaneous**

- 461 Item using a commercial mix
- 462 Ethnic food
- 463 Baked by men
- 464 Low-sugar baked item
- 465 Gluten-free baked item
- 466 Other miscellaneous item







#### Division III - Fridge & Freezer Foods

- 1. Enter pies, cubes of butter, etc. on a small disposable plate, placed inside an easy-open plastic bag.
- 2. Enter salads, dressings, puddings, jam, etc. in an easy-open ½ pint container.
- 3. Beverages may be in larger containers, as individually appropriate.

#### Standards for Judging Fridge & Freezer Foods

Eye appeal, color, texture, flavor & aroma.

Pudd	ings & Similar Desserts	Salad	ls & Miscellaneous	Froze	n Foods
501	Custard	541	Coleslaw salad	561	Beans
502	Pudding	542	Bean salad	562	Peas
503	Mousse	543	Potato salad	563	Corn
504	Yogurt-plain	544	Pasta salad	564	Other vegetable
505	Yogurt-flavored	545	Gelatin salad	565	Strawberries
506	Cheesecake	546	Other salad	566	Raspberries
507	Pumpkin Roll	547	Salad dressing	567	Peaches
508	Cream Puffs or Eclairs (filled)	548	Sauce	568	Other fruit
509	Other refrigerated dessert	549	Dip	569	Strawberry freezer jam
Pies-	Refrigerated (even if baked)	550	Butter	570	Raspberry freezer jam
	Strawberry pie		Beverage	571	Other Berry freezer jam
	Cream pie	552	Refrigerator Pickle	572	Peach freezer jam
523	Chocolate pie	553	Hors d'oeuvres	573	Other fruit freezer jam
	Lemon Meringue pie	554	Other refrigerated food	574	Freezer jelly
	Chiffon-type pie			Froze	n Desserts
526	Pumpkin Pie			581	Ice Cream
527	Other refrigerated pie			582	Frozen Yogurt
				583	Other frozen dessert

#### **Division IV - Dehydrated Foods**

- 1. Display entries in easy-open, ½ pint containers, or taller if needed for noodles, rolls of leather, etc.
- 2. Fruit leather may be rolled and placed on a small disposable plate, inside an easy-open plastic bag.

#### Standards for Judging Dehydrated Foods

Appropriate labeling, fullness of container, uniformity of size & arrangement, condition of product, color, flavor & aroma. Most fruits should be pliable and leathery, except bananas, citrus peel, and coconut which should be crisp. Most vegetables should be crisp except carrots and tomatoes which will be slightly leathery. Jerky should be crackly to leathery.

Fruit		Veget	tables	Herbs	<b>S</b>
601	Apples	_	Carrots	641	Parsley
602	Apricots	622	Celery	642	Chives
603	Bananas	623	Corn	643	Lovage
604	Cherries	624	Onions		Oregano
605	Pears	625	Peas	645	Sage
606	Plums	626	Peppers	646	Other herb
607	Peaches	627	Potatoes	Misce	ellaneous
608	Other fruits	628	Other vegetable		Jerky
609	Fruit Leather- single fruit				Noodles
610	Fruit Leather- mixed fruits				Other item
					Dehydrated Display
				001	(5 or more items)
			1000		,



#### **Division V - Culinary Display**

- 1. Display entries in a self-contained basket, box, bowl, or tray.
- 2. Incorporate at least 5 different culinary items. Multiple pieces of a kind (cookie, candy, muffin, etc.) count as one item. You may incorporate up to 5 inedible decorative items (card, spoons, rolling pin, apron, etc.) or purchased food items (olives, pimentos, etc.) in the display.
- 3. Include a label stating the intended occasion or theme, listing all the culinary items you have made, and separately noting the inedible or purchased items.
- 4. The display will be judged on creativity and appearance alone. Nothing will be opened for taste or texture. Make the basket contents plainly visible. If individually wrapped, use see-through wrap or containers. The entire display may be enclosed in easy-open clear wrap.
- 5. Ready-to-bake (full or partial meal) may require additional perishable items and assembly before baking. Ready-to-eat breakfast or lunch includes a simple meal with minimal assembly but no baking.
- 6. Sorry, no fridge or freezer foods accommodated in this Division.

Note: Separate items from the same batches are allowed to be entered in their individual categories.

#### Examples:

Theme ideas: holidays, birthday, graduation, new baby, anniversary, congratulations, get well, thank-you, missing you, farm, garden, zoo, sports, etc.

July 4<sup>th</sup> basket contains: blueberry pie, jar of strawberry jam, loaf of white bread, pinwheel cookies, & dried apples, along with a red pinwheel, and a blue bottle of bubbles.

Ready to bake pizza basket contains: pizza sauce, dried herbs, pizza crust, bread sticks, V8 juice, along with olives, parmesan cheese, pizza cutter.

Fisherman basket contains: canned fish, loaf of bread, fish shaped cookies, crackers, jar of pickles, along with package of seaweed. Go Fish card game, bottle of juice.

Gingerbread landscape: simple gingerbread house, cookie trees, pretzel fence, fruit leather walkway, party mint flowers along with toy people and dog.

#### Standards for Judging Culinary Display

Creativity and eye appeal.

#### Gift Basket

701 Ready-to-bake

702 Ready-to-eat meal

703 Bread basket

704 Care basket (get well, thanks, etc.)

705 Snack basket

706 Treat basket

707 Dessert basket

708 Other basket

#### Centerpiece Display

711 Cornucopia

712 Edible animal

713 Edible clock

714 Food truck

715 Other display

#### Gingerbread

721 Gingerbread house

722 Gingerbread landscape

723 Other Gingerbread item



# CREATE ~ A ~ PICTURE CONTEST Boys and Girls Ages 3-12

Using Crayons, markers, paint, etc., Create a picture using the theme "Favorite Fair Memories." Entries must be submitted to the Fair Office by 8 p.m. Wednesday of Fair. Please put your name, address, age, and phone number on the back of your picture. All entries will be on display at the Fair Office during the Fair.

AGE DIVISIONS: 3-4, 5-6, 7-8, 9-10, 11-12

**PRIZES**: 1<sup>ST</sup> ~ \$10.00 2<sup>ND</sup> ~ \$5.00 3<sup>RD</sup> ~ \$3.00

# \*\*PRIZES AWARDED IN EACH AGE DIVISION\*\*

This contest is held In Memory of Georgiana & Hans Andersen, sponsored by their families. This was sponsored by Georgiana for years and she always looked forward to seeing the many pictures on display in the Fair Office.



# Beaverhead County Fair Open 4D Barrel Race

Wednesday, September 1st Dillon, MT – Harry Andrus Arena

- \$500 ADDED MONEY
- \$100 ADDED MONEY IN THE YOUTH
- PRIZES
- UBRC SIDEPOTS
- NBHA CO-APPROVED

**ENTRY FEES**\$37 OPEN

\$17 YOUTH (18 & UNDER) \$5 PEE WEE (8 & UNDER) TIME ONLY RUNS \$5 EACH OR 3/\$12

ENTRIES OPEN AT 4:00 P.M.
ENTRIES CLOSE AT 6:00 P.M.
TIME ONLY RUNS FROM 4:00-6:00 P.M.
YOUTH RUNS START AT 6:30 P.M. — OPEN TO FOLLOW

For more information call Crissie Hansen @ (406) 925-2550

# Beaverhead County Fair Stock Horse Show

# Thursday, September 2

9:30 a.m. - Harry Andrus Arena

#### **HACKAMORE CLASSES & PRIZE SPONSORS:**

#### **OPEN**

Lot 101-A Herd Work, \$15 – J. Dwight Harrison Ranch

Lot 101-B Dry Work, \$15 – Beaverhead Motors

Lot 101-C Fence Work, \$15 – Beaverhead County Friends of the Fair **NOVICE** 

Lot 102-A Herd Work, \$15 – Beaverhead County Friends of the Fair

Lot 102-B Dry Work, \$15 – Beaverhead County Friends of the Fair

Lot 102-C Fence Work, \$15 – Beaverhead County Friends of the FaiR

#### **SNAFFLE CLASSES & PRIZE SPONSORS:**

#### **OPEN**

Lot 103-A Herd Work, \$15 - Ramblin' Rose Drill Team

Lot 103-B Dry Work, \$15 – Ted Harrison

Lot 103-C Fence Work, \$15 – Tom Tash, DL Ranch

#### **NOVICE**

Lot 104-A Herd Work, \$15 – Beaverhead County Friends of the Fair

Lot 104-B Dry Work, \$15 - Beaverhead County Friends of the Fair

Lot 104-C Fence Work, \$15 – Beaverhead County Friends of the Fair

#### **BRIDLE CLASSES & PRIZE SPONSORS:**

#### **OPEN**

Lot 105-A Herd Work, \$15 – Beaverhead County Friends of the Fair

Lot 105-B Dry Work, \$15 – Lakeland Feed

Lot 105-C Fence Work, \$15 – LaCense Montana

#### **NOVICE**

Lot 106-A Herd Work, \$15 – Beaverhead County Friends of the Fair

Lot 106-B Dry Work, \$15 – Beaverhead County Friends of the Fair

Lot 106-C Fence Work, \$15 - Beaverhead County Friends of the Fair

#### **BEAVERHEAD RANCHER CLASSES & PRIZE SPONSORS:**

Lot 107-A Herd Work, \$15 – Ivan & Amber Burch

Lot 107-B Dry Work, \$15 - General Welding & Repair

Lot 107-C Fence Work, \$15 – LaCense Montana

### LIMITED CLASSES WITH BOXING & PRIZE SPONSORS:

#### OPEN

Lot 108-A Herd Work, \$15 – LaCense Montana


Lot 108-B Dry Work, \$15 – Turner Ranch Properties

Lot 108-C Boxing, \$15 – Beaverhead County Friends of the Fair **NOVICE** 

Lot 109-A Herd Work, \$15 – Beaverhead County Friends of the Fair

Lot 109-B Dry Work, \$15 – Beaverhead County Friends of the Fair

Lot 109-C Boxing, \$15 – Beaverhead County Friends of the Fair



#### **YOUTH CLASSES & PRIZE SPONSORS:**

JUNIOR (Ages 13 & Under)

Lot 110-A Herd Work, \$15 – Bill Harrison

Lot 110-B Dry Work, \$15 – Beaverhead County Friends of the Fair

Lot 110-C Fence Work, \$15 – Beaverhead County Friends of the Fair

**SENIOR (Ages 14-18)** 

Lot 111-A Herd Work, \$15 – Ramblin' Rose Drill Team

Lot 111-B Dry Work, \$15 – Senator Bill & Marlene Tash

Lot 111-C Fence Work, \$15 – Beaverhead County Friends of the Fair

#### Awards:

- Cash awards will be given to First Place in each class.
- Award to High Point Beaverhead Horse and Resident Rider (Horse must be born and raised in Beaverhead County)
- A Buckle to the overall High Point Open Rider and horse
- A Buckle to the overall High Point Novice Rider and horse
- Awards for high point Open Hackamore, Snaffle Bit and Bridle Rider and horse
- Awards for the high point Novice Hackamore, Snaffle Bit, and Bridle Rider and horse
- Award for the high point Junior and Senior Rider and horse
- Award for the high point Rancher Class Rider and horse
- Award for the high point Limited Class Rider and horse
- Traveling Trophy to the High Point Snaffle Bit Rider in Beaverhead County

#### **RULES:**

All horses for the Stock Horse Show must be pre-registered by Saturday, August 28th. Use the entry blank found on the opposite pages, and mail to Beth Storey, 151 Mustang Lane, Dillon, Montana 59725. Entries will also be accepted via email to <a href="mailto:storeybeth@gmail.com">storeybeth@gmail.com</a>. Day of Show Entries will be charged a \$5.00 late fee. Make checks payable to Beaverhead Stock Horse Show. All horses must be at the fairgrounds by 9:00 a.m. Classes are limited to 20 horses for each class.

Each rider may show the same horse in multiple classes, and each rider can show 2 horses per class. If you enter in multiple classes, you must complete all 3 sections for each entry, no carryover of scores. Youth entries can ride any horse shown by another rider, however, no two youth can show the same horse. The Novice classes are for contestants who have not one won more than \$2500 in their lifetime in any equine based show. If the rider, has won more than \$2500 in their lifetime, they must enter the Open classes. The Rancher class is open to riders who are inexperienced showmen, and you may enter for two consecutive years.

A horse 5 years and under may be shown in a snaffle bit or a rawhide Hackamore. A horse 6 years or older can only be shown in a curb bit. In the Limited class, a horse in a shank bit may be ridden with two hands. Classes are open to all breeds or combination of breeds. All horses will be mouthed by an official veterinarian, or exhibitor may provide papers showing proof of horse's age at time of mouthing, or prior to the show. Any training gimmicks used on a horse, such as tie downs, martingales, metal nose bands, curb bits, bats, or crops, in the warmup area will result in the disqualification of the exhibitor and horse. Any exhibitor that abuses a horse, or causes a horse to bleed, by whipping, jerking, or spurring anywhere inside or outside the area will be disqualified.

All entries must be in a stock saddle. No bosal tie down wire, chain, or other metal or rawhide device may be used in conjunction with, or made part of the leather curb strap. Only flat, leather curb straps at least ½ inch wide will be allowed. Any single-jointed, smooth mouthpiece snaffle bit will be allowed. Any bosal hackamore that is round shape, constructed of braided rawhide or leather, with a flexible core will be allowed. Wires or bolts under the hackamore, or any metal over the nosepiece of the hackamore, no matter how padded or wrapped, will not be allowed. Exhibitors must wear western attire including long sleeved shirt, hat, and boots.

Exhibitors must enter all 3 divisions of a lot in a Class to be eligible for competition; NO PARTIAL ENTRIES ALLOWED. A portion of the entry fees will be jackpotted back. If there are fewer than 15 entries, at the time the show closes on August 28th, the show will be cancelled, and all entry fees returned. Please follow us on Facebook at Beaverhead County Stock Horse Show for updates and additional information.

# Beaverhead County Fair Stock Horse Show ENTRY BLANK

	ENIKI BLANK	
EVIUDITADIA MAME		
EXHIBITOR'S NAME:		

**EXHIBITOR'S ADDRESS:** 

**EXHIBITOR'S PHONE NUMBER AND E-MAIL:** 

(Please print clearly)

LOT NUMBER	NAME OF HORSE	EXHIBITOR	OWNER	ENTRY FEES

PRE-ENTRIES CLOSE AUGUST 28<sup>TH</sup>. FEE MUST ACCOMPANY ENTRY. MAKE CHECKS PAYABLE TO BEAVERHEAD STOCK HORSE SHOW. NO REFUNDS.

SEND OR BRING A COPY OF HORSE'S REGISTRATION PAPERS. EQUIPMENT WILL BE CHECKED UPON LEAVING ARENA AFTER COMPLETING EACH EVENT.

\$5 LATE FEE FOR DAY OF SHOW REGISTRATIONS.

MAIL OR E-MAIL ENTRIES TO: Beth Storey

151 Mustang Lane Dillon, MT 59725

storeybeth@gmail.com

#### **FEES**

Open Class--\$100 per class, \$30 cattle fee Novice Classes--\$50 per class, \$30 cattle fee Junior Classes--\$5 per class, \$30 cattle fee

# Beaverhead County Fair Team Roping Classic

Thursday, September 2<sup>nd</sup>

2 BIG ROPINGS ROPING STARTS AT 2:00 P.M.

**Beaverhead County Fairgrounds** 

Dillon, MT - Harry Andrus Arena

12 Slide - Enter at 1 and Rope at 2 11.5 - Following the 12 Slide Roping

FOR MORE INFORMATION AND ENTRY CALL Rod Lyman at (406) 360-2225



# **BEAVERHEAD COUNTY FAIR**

# BREAKAWAY TEAM ROPING

DILLON, MT - HARRY ANDRUS ARENA


# FRIDAY, SEPTEMBER 3<sup>rd</sup> — 8:00 A.M. (ENTRIES OPEN AT 7:00 A.M. IN COWBOY BOOTH)

- 2 person team—both headers
- 1 loop per person
- Person in header's box must rope first
- Person in heeler's box must rope second
- 1st loop must stay on calf until 2nd loop catches and breakaway flag clears horn and time stops
- No dallying
- Both loops must pass over calf's head then catch as catch can
- Person in heeler's box must have flag and breakaway string on their rope prior to run (string and flag provided)
- Enter 3 times (\$15/person or \$30/team)
- Must enter with different partners—no switching sides
- Time starts with electric eye barrier—10 second penalty for broken barrier
- Three calf average—progressive after one
- Rules will be explained and questions answered prior to event

#### FOR MORE INFORMATION OR TO PRE-ENTER CONTACT:

PETE HANSEN 406.865.0521

# **CASH ONLY**



# BEAVERHEAD COUNTY FAIR TEAM BRANDING



# FRIDAY, SEPTEMBER 3 11:00 A.M.

(ENTRIES OPEN AT 8:00 A.M. IN COWBOY BOOTH)

# **4 MAN TEAMS • BIG PAYOUTS**

For more information or to pre-enter contact: Jill Anderson at 406.490.3263

**CASH ENTRIES ONLY FOR PAYOUT PURPOSES** 

# BEAVERHEAD COUNTY FAIR

# RANCH RODEO

FRIDAY, SEPTEMBER 3
6:30 P.M.

BEAVERHEAD CO. FAIRGROUNDS - DILLON, MT



# BEAVERHEAD COUNTY FAIR TRUMAN McCANDLESS SATURDAY ARENA EVENTS

## Saturday, September 4

Start Times: 8:00 a.m. (Rodeo Events) 10:30 a.m. (Mutton Bustin' & Steer Riding)

Jill Anderson, Arena Secretary Questions, please contact: 406.490.3263

OPEN TO CURRENT RESIDENTS OF BEAVERHEAD AND MADISON COUNTIES AND FAMILIES ELIGIBLE FOR MELROSE 4-H CLUBS.

#### NOTARIZED PROOF OF RESIDENCY REQUIRED

ENTRY DEADLINE: THURSDAY, SEPTEMBER 2 BY 5:00 P.M.

**AGE DIVISIONS:** Refer to these ages for all races as of day of event.

PEE WEE: 4-7 years of age – All contestants must handle their own horse. No leading will be allowed.

**SUPER STARTER:** 8-10 years of age

**JUNIOR:** 11-13 years of age **SENIOR:** 14-18 years of age

#### PRIZE MONEY & POINTS: 5% will be taken off top of all events for expenses.

#### 20 or less entrants: Over 20 entrants:

1st place - Purse, 40% of entry fee & 6 points
2nd place - 30% of entry fee and 5 points
2nd place - 24% of entry fee and 5 points
2nd place - 24% of entry fee and 5 points
3nd place - 20% of entry fee and 4 points
4nd place - 10% of entry fee and 3 points
4nd place - 10% of entry fee and 3 points
5nd place - 9% of entry fee and 2 points
5nd place - 9% of entry fee and 1 points

#### ANDRUS MEMORIAL ALL-AROUND BUCKLES

The top point winner in each division will be awarded a buckle. Calf Riding and Mutton Bustin' do not count toward the all-around award. Award buckles are sponsored in part by the Andrus Family in loving memory of their parents Harry & Helen Andrus and their father's lifelong involvement in the Beaverhead County Fair and his major role in instigating the Saturday Arena Events.

# **Event Guidelines & Rules**

- 1. Rodeo events will start promptly at 8:00 a.m.
- 2. Mutton Bustin' and Steer Riding will start at approximately 10:30 a.m. Please report to chute side of arena by 10:00 a.m.
- 3. Cowboy Hats or Helmets, Long Sleeved Shirts, and Boots required for all events.
- 4. Contestants must be in warm-up area prior to event. Name will be called 3 times and then disqualified.
- 5. Mutton Bustin' and Steer Riding participants are required to wear a helmet and vest.
- 6. Entries are limited to 1 entry per person per event. If entrant does not wish to compete in his/her age group, he/she can move up in a division.

# ENTRY BLANK - SATURDAY ARENA EVENTS ENTRY DEADLINE: THURSDAY, SEPTEMBER 2 BY 5:00 P.M.

acknowledged	NOTARY PU	BLIC for the State of M	ontana, Montana		
acknowledged			ontono		
	that they signed same as their free act and dee	d.			
	who is known to be	_	cuted the foregoing release and		
***On this	day of	, 2021, be	efore me, personally appeared,		
Parent Signa	ature:		Date:		
	ber:(		nce:		
Address:			City:		
Contestant's	s Name:		Age (As of day of event):		
EVENTS at the accident of any classifications g	Beaverhead County Fair and release the Beaverheac type incurred while I or my child is participating. I overning the class. I hereby release the Beaverhead ry to livestock, persons or other property while said	d County Fair Board fr accept the entries indic County Fair, its office	om any responsibility whatsoever toward any cated above, subject to all rules and ers and personnel from all liability for loss,		
Total Entry	y Fees:(CASH OR CH	IECK ONLY)			
first 30 contestants.  □ Ages 4-9 and under 55 lbs. Entry fee \$10.00		Bring to the Fa	Bring to the Fair Office by Thursday @ 5 p.m.the week of fair		
toward AA Av	wards, Prize Money, or Points. Limited to	Dillon, MT 59 <u>OR</u>			
	CEPTIONS! Participation does not count	2 S. Pacific, Cl			
_	ion of no more than 55 lbs. Ride is timed All riders required to wear a helmet and	Beaverhead Co	ounty Fair		
MUTTON BU	USTIN': Open to 4-9 year olds with a		TRIES TO:		
□ Semor:	Entry fee \$10.00	_	Entry fee \$10.00		
<ul><li>☐ Junior:</li><li>☐ Senior:</li></ul>	Entry fee \$5.00 Entry fee \$10.00		AA Awards, Prize Money, or Points. Entry fee \$10.00		
One minute the			EXCEPTIONS! Participation does not		
BREAK-AW			NG: All riders required to wear helmet		
☐ Senior:	Entry fee \$10.00	☐ Senior:	Entry fee \$10.00		
☐ Junior:	Entry fee \$5.00	☐ Junior:	Entry fee \$5.00		
□ SS:	Entry fee \$5.00	□ SS:	Entry fee \$5.00		
☐ Pee Wee:	Entry fee \$5.00 (NO LEAD LINE)	☐ Pee Wee:	Entry fee \$5.00 (NO LEAD LINE)		
POLE BEND	ING	STAKE RAC	<u>E</u>		
☐ Senior:	Entry fee \$10.00	☐ Senior:	Entry fee \$10.00		
☐ Junior:	Entry fee \$5.00	☐ Junior:	Entry fee \$5.00		
□ SS:	Entry fee \$5.00	□ SS:	Entry fee \$5.00		
☐ Pee Wee:	Entry fee \$5.00 (NO LEAD LINE)	☐ Pee Wee:	Entry fee \$5.00 (NO LEAD LINE)		
BARREL RA		<u>KEYHOLE R</u>	ACL		

## SATURDAY ARENA EVENTS SPONSORS

#### **BARREL RACING**

Pee Wee \$15.00 Purse sponsored by Blacktail Services Inc., Rick Smith

**SS** \$15.00 Purse sponsored by Dairy Queen

**Junior** \$15.00 Purse sponsored by Pete and Crissie Hansen **Senior** \$15.00 Purse sponsored by Pete and Crissie Hansen

#### **POLE BENDING**

Pee Wee \$15.00 Purse sponsored by Rouse Masonry ConstructionSS \$15.00 Purse sponsored by The Crossing Bar & Grill

**Junior** \$15.00 Purse sponsored by Farmers Union Insurance, Judy Siring Agency

**Senior** \$15.00 Purse sponsored by Garrison Ranches, Inc.

#### **KEYHOLE RACE**

**Pee Wee** \$15.00 Purse sponsored by The Dairy Queen

\$15.00 Purse sponsored by Raffety Quarter Horses, Mark & Bobbie Raffety

Junior \$15.00 Purse sponsored by The Crossing Bar & Grill Senior \$15.00 Purse sponsored by Womack's Printing

#### **STAKE RACE**

**Pee Wee** \$15.00 Purse sponsored by Bev Rehm

SS \$15.00 Purse sponsored by Beaverhead Republican Party

Junior \$15.00 Purse sponsored by Truman McCandless Family

Senior \$15.00 Purse sponsored by Beaverhead County Fair

#### **BREAK-AWAY ROPING**

Junior \$15.00 Purse sponsored by W. R. Cleverley Trucking Senior \$15.00 Purse sponsored by Hansen Livestock Company

#### STEER RIDING

Ages 9-11 Buckle sponsored by The Beaverhead County Fair Ages 12-15 Buckle sponsored by The Beaverhead County Fair

#### **MUTTON BUSTIN'**

Ages 4-9 Buckle sponsored by Farmers Union Insurance, Judy Siring Agency in Memory of Mike Rice

#### ALL-AROUND BUCKLE SPONSORS

**Pee Wee Division -** Sponsored by Andrus Family and Dennis and Jerry Jo Rehse **Super Starter Division -** Sponsored by Andrus Family and Turner Ranch Properties

Junior Division - Sponsored by Andrus Family and Boka Freight

Senior Division - Sponsored by Andrus Family and The Crossing Bar & Grill

#### THANKS TO OUR GENEROUS SPONSORS



**Alltech Hubbard Feeds** 

Arcadia Ag

Bar Double T Ranch

**Barretts Minerals** 

Beaverhead Home & Ranch, Chance

Bernall

**Beaverhead Meats** 

**Beaverhead Veterinary Clinic** 

**Greg Bervy** 

**Big Hole Fuel Services** 

Bloomquist Law, Patti Rowland & Erin

Riddle

C2 Farming

Chokecherry Cattle Co., Jim &

Cheyenne Garrison
Deer Creek Excavation

Dillon Jaycees
Dillon Tribune
East Bench Grain
Elevation Agronomy

Farm Bureau Insurance

Jed C. Fitch, Beaverhead County

Attorney

**4MWeed Control** 

Justin & Chambry Grant General Welding & Repair

Craig Hansen Ranches

**Iron Horse Fencing** 

**Jerry Wessels Tire Center** 

Anderson Fencing

**Bank of Commerce** 

**Barrett Hospital & Healthcare Physicians** 

Clinic

Batchelor Family Beaverhead Lodge

**Beaverhead Motors & Beaverhead** 

**Motor Sports** 

**Judge Luke Berger** 

**Bighole River Livestock** 

**Big Tyme Sportswear** 

Browne's Bridge Vet Service

**Cache Consultants** 

**Cottom Farms** 

The Den Steakhouse
Dillon Livestock Auction

Duckworth 18 Land Co. Cherry Ellis

Farmers Union, Judy Siring Foresight Finishing, Joe Weizel

Frontline Ag

Garrison Ranches, Bill & Floydena

Garrison

Hagenbarth Management

Helle Rambouillet JGN Law Office Dan Johnson

Walt & Irene Jones

**Kiewit** 

**McWilliams Trenching** 

Mountain View Insurance, Josh Boka

Murdoch's Ranch & Home Supply

Osburn Fencing

Papa T's

**Pivots Plus** 

**Ranchland Packing** 

**Rocky Mountain Supply** 

**Rowe Excavation** 

Safeway

**Schuett Farms** 

Silo Meats

**Smith 6-S Livestock** 

Southern MT Telephone

**Suenram & Bergeson Law Office** 

**Tash Livestock** 

**Town & Country Foods** 

**Veterinary Hospital of Dillon** 

Whalen Tire

Wilbur Ellis

**K&S Contracting** 

LaCense Montana

Dr. Sandra McIntyre & Eric Hammer

Mountainview Veterinary Services, Doug

& Ellie Reedy

**Northwest Farm Credit Services** 

Pauley Livestock

Pioneer Federal Savings & Loan

**Ben & Cassie Raffety** 

**RE Miller & Sons** 

Ross Hansen Ranch

Roxi's Greenhouse

Fran Schisler

Shepherd's Garage

Sitz Angus Ranch & Livestock, Jim &

Tammi Sitz

Mark & Sandi Sloan

Stockman Bank

**Andy & Peri Suenram** 

Taylor Realtors, Vana Taylor

**2W Performance Horses** 

Vision Source, Dr. Douglas & Debbie

Creger & Dr. John Creger

Western Meat Block, Chad Carpenter

Willow Ranch, Howard Varner





2021 4-H and FFA Market Livestock Sale Saturday, September 4<sup>th</sup> Sale 2:30 p.m. Buyer's BBQ 212:30 p.m.

# 4-H & FFA YOUTH DIVISION

# Rules & Regulations

All 4-H & FFA Members: Your Beaverhead County Fair check for awards MUST be cashed by February 1<sup>st</sup> to be accepted at the bank. PLEASE DO NOT HOLD!

- 1. Rights are reserve by the Board to formulate and announce new rules to meet emergencies that may arise during the Fair and to adjudicate all matters arising from the Fair.
- 2. The Fair Management reserves the right to exclude from the fairgrounds any person or persons whom it may deem undesirable, or who shall violate any of the rules laid down by the management or who shall otherwise become offensive.
- 3. Every animal and article upon the ground shall be under the control of the Fair Board, but while every precaution will be taken for the safekeeping of the same, neither the Fair Board, nor any of its officers nor agents will be responsible in any case for any loss or accident which may occur.
- 4. The management reserves the right to amend or add to these rules as they in their judgment may deem advisable. In the event of conflict between general and special rules, the latter shall govern.
- 5. 4-H age regulations are determined by age as of October 1 of the previous year, as follow: Superstarter, ages 8-10, must turn 9 by end of current 4-H year (Sept 30); Junior Division, ages 11-13; and Senior Division, 14 years or older.
- 6. All 4-H, FFA and FHA members in Beaverhead County may compete in the Youth Open Class Division, including groups of these members. 4-H projects cannot be entered in the open division. The exhibit must be made, owned or raised by the exhibitor, with the exception of horses. Open division rules then apply.
- 7. ALL FAIR ENTRIES (livestock & building) must be pre-registered by August 9<sup>th</sup> of 2021. Mail entries to: MSU Beaverhead County Extension, 2 S. Pacific STE #11, Dillon, MT 59725. Extra blank entries can be picked up at the Extension Office.
- 8. No premium money will be paid to any 4-H member until his/her project has been completed and his/her record book has been received at the Extension Office by October 1 of the current year.
- 9. All exhibits in the Youth Division will be judged on the Danish system of placing. All ribbon points will be as high bracket exhibits.

Ribbon Points Awarded	Purple	Blue	Red	White
High Bracket Exhibits	8	6	4	2

- 10. Any exhibits failing to meet the requirements will not be judged or allowed to compete for awards. No exhibitors may receive more than two awards in any one lot.
- 11. The interview process is part of ALL 4-H exhibits except for Market Animals. You do not receive a separate ribbon for the interview. Any exhibitor who missed an interview will not qualify for a purple ribbon or special award on an exhibit. An unexcused exhibitor can only receive a red or white ribbon on an exhibit.
- 12. Livestock members will be required to wear a long sleeved, collared white shirt (no t-shirts, sleeveless or cropped shirts), tie or bolo (no bandanas) and black pants (no stonewashed or holes in jeans). Cowboy hats are optional, no ball caps allowed. Open toed shoes will not be allowed. 4-H Members interviewing in the 4-H building are required to wear a long or short sleeved collared white shirt (no t-shirts or sleeveless shirts or cropped shirts), tie or bolo (no bandanas), and black pants or skirt.



## Guidelines for Livestock Barns for All Exhibitors

- 1. Keep aisles clean of manure, bedding, feed pails, trimming chutes, chairs, tack boxes, etc. Make very accessible to the public. Aisles will need to be raked several times daily.
- 2. Animals need to be fed weed seed free hay while on fairground premises.
- 3. Clean bedding between 6-9 am each morning. This means taking your animals outside (except hogs). Animals are not to be left tied to the wash rack. This is also a good time to exercise your animals. Clean area thoroughly, not only the manure, but also all wet areas. Replenish with clean bedding. Make your area clean for your animals and eye appealing for the public. Animals and area must be checked several times a day. Keep all manure picked up throughout the day.
- 4. Feed and water morning and evening. Water more frequently in hot weather. No feed pans or water buckets are to be left in front of cattle. Feeding and watering must be done between 6-9 in the morning and between 4-7 in the evening.
- All cattle should be tied in the barn with a rope halter and a neck rope to prevent the animal from getting loose.
- 6. Grain and hay if kept in the barns, must be kept in the tack/feed area provided for each club and or exhibitor. These areas are also to be kept clean and uncluttered, free of garbage, empty pop cans, etc. Grain must be stored in a secure container or out of the building for the night.
- 7. Each club will be responsible for cleaning the outside of the barns and entry areas for one day during the fair. Check with your leader for your club cleaning schedule.
- 8. Medicated blocks (bloat blocks) are acceptable supplements to leave in front of animals.
- 9. All youth must attend three (3) mandatory meetings (spring weigh-in, livestock quality assurance, pre-fair livestock meeting) to show and sell their market animal at the fair.
- 10. No dogs will be allowed in the barns or around the show ring the day of the show.
- 11. Clean Up and Check Out: All companion market animals must be removed by 8 p.m. Saturday. Livestock members must be present on Sunday morning by 8 a.m. to clean pens and livestock barns. All participants are required to check out with the barn superintendent. All livestock pens must be cleaned (4-H and Open) by 9 a.m. on Sunday. Market Beef, Market Sheep, Market Goat and Market Hog members are responsible for cleaning the beef, sheep, and hog barns. Breeding Sheep and Breeding Beef will be released at 7 p.m. on Saturday or at 8 a.m. on Sunday. Breeding pens in the Breeding Barn must be cleaned before you can check out.
- 12. All participants in the Livestock Sale are encouraged to be with their animals and in their barns one (1) hour before the sale. This is to encourage contact with potential buyers and to help promote the sale.
- 13. Written thank you notes to livestock buyers are mandatory. 4-H Leaders must see the thank you notes before you send them to the buyers.
- 14. Above duties can only be excused if discussed with the superintendent in advance. Failure to follow the above guidelines will result in the following: a) A verbal warning, b) forfeit of all premium monies and c) not being allowed to exhibit livestock the following year.

#### AGRICULTURAL EXHIBITS

- All market animals including companion animals must be tagged (if not already) and weighed in on Wednesday. No "FOR SALE" signs for companion animals will be allowed. BRING BILL OF SALE FOR MARKET BEEF.
- 2. All 4-H, FFA and Junior Breed Association members exhibiting livestock must attend a mandatory pre-fair meeting.
- 3. Judges are instructed to place market animals, based on realistic market conditions.
- 4. Exhibitors must be able to show market and breeding animals to qualify for ribbons, awards, or to sell animals.
- 5. All cattle will be required to wear a double-tie neck rope in addition to halter.
- 6. No feed and water tubs are to be left in front of cattle. Grain and hay are to be kept in the tack/feed area provided for each club or general exhibitor. Grain will either be kept in a secure container or taken out of the beef barn at night.
- 7. Only regularly enrolled 4-H & FFA members are permitted to sell at the Market Animal Livestock Sale. Each member will be permitted to sell one market animal but may show more than one animal. A member must notify the Extension office their designated sale animal by registration deadline. A properly identified rope halter must be left with each calf sold and calves must be left tied up.
- 8. A member can enroll in more than one species of market animal if they wish. The member can only show one animal per species in the 4-H/FFA division. If any of the member's animals are judged Grand or Reserve regardless if it was a member's designated sale animal, it must be sold.
- 9. Beef must be 1,000 pounds to sell. All beef weighing over 1,350 pounds will be sold at 1,350 pounds. Miniature beef must be 500 pounds to sell. All miniature beef weighing over 950 pounds will be sold at 950 pounds. Hogs must be 215 pounds to sell. All hogs weighing over 285 pounds will be sold at 285 pounds. Lambs must be 100 pounds to sell. All lambs weighing over 150 pounds will be sold at 150 pounds. Market goats must be 50 pounds to sell. All market goats weighing over 90 pounds will be sold at 90 pounds. Animals below minimum weight on entry day will have a chance to be re-weighed the following morning before showing.
- 10. All members showing livestock must wear a long or short sleeved collared white shirt (no t-shirts, sleeveless shirts, or cropped shirts), tie or bolo (no bandanas), black pants (no stonewashed or holes in jeans). Cowboy hats are optional, no ball caps allowed. Open toed shoes will not be allowed. 4-H showman qualifying for the Round Robin contest will be required to wear official dress for the species in which they qualified for the contest. (i.e. Horse showman must meet 4-H horse dress code as livestock (beef, swine, sheep/goat) showman must meet above standards). The 4-H dress code is also required in the Sale Ring and WILL BE strictly enforced by the superintendents. Members not in dress code WILL NOT be able to show their animals or sell.
- 11. Exhibitors will not be allowed to decorate their animals for the sale!
- 12. Market pictures will be required for pre-registration. Dress in 4-H or FFA attire.
- 13. All exhibitors are expected to care for and groom their animals while at the Beaverhead County Fair. Adults and other members and/or leaders can assist in the preparation and care of the animal only while the exhibitor is in attendance. Assist shall mean to provide instruction and demonstrate under the discretion of the superintendent and livestock committee. The member should be gaining practical experience by performing the preparation.
- 14. No tranquilizers shall be used on any animals. Exhibitors shall be disqualified if an animal is given a tranquilizer. No awards will be given to a tranquilized animal. A veterinarian will be asked to check animals suspected of being tranquilized at the expense of the exhibitor. The exhibitor will also be suspended from exhibiting livestock for the next year.
- 15. A veterinarian must be present if any medication is to be used on any animals attending fair, while at the fairgrounds. If a veterinarian is needed, a barn superintendent must be notified immediately by the exhibitor.
- 16. Each exhibitor is expected to keep their stall neat and clean. All livestock members will be required to clean their stalls at 8:00 am SHARP on Sunday morning. Breeding Beef and Breeding Sheep housed in the

- Breeding Barn will be allowed to leave at 7:00 pm Saturday or 8:00 am Sunday. The stalls in the breeding barn must be cleaned upon check out and must check out with the barn superintendent.
- 17. The Fair Board will furnish the bedding for the entire Fair. The beef barn will be bedded before the beef arrive. Straw hay is only used in the hog, sheep and breeding barns. Use extra straw only as needed. DO NOT WASTE! Straw bales are not to be used to separate animals.
- 18. Each livestock exhibitor will provide enough feed to last the duration of the fair. Exhibitors should also bring their troughs, pails, and other necessary equipment, all properly identified.
- 19. **ALL FAIR ENTRIES** (livestock & building projects) must be pre-registered on the 4-H, FFA & OPEN Entry Blank, by **August 9<sup>th</sup>** of 2021. Only drops will be taken at the fair for breeding.

Mail to: MSU Beaverhead Co. Extension Office, 2 South Pacific STE #11, Dillon, MT 59725 or call 683-3785 with questions.

- 20. Display a stall card for market and breeding beef, sheep, goats, and swine. You may pick it up from the superintendent.
- 21. At checkout time beef, sheep, hog, horse, rabbit, poultry, and breeding barn stalls must be cleaned. If your stall has not been cleaned, \$10 will be deducted from the sale of your animal to go to the club that cleaned your stall.
- 22. Wild Animals For safety reasons, if an exhibitor is unable to handle their animal by 9 am, Thursday of Fair, the animal must be taken home.
- 23. Horses are not allowed in area between the sheep barn and the commercial exhibit buildings. Safety is important.
- 24. If a retained testicle is detected in a lamb or other species prior to or at the fair, the member is still allowed to show and sell the animal. The animal will be placed at the judge's discretion and it will be noted on the sale bill that this animal contains a retained testicle for the buyer's information.
- 25. An exhibitor may take a companion animal, but the companion must be owned by the exhibitor or his/her immediate family. The animal cannot be shared among different families. 4-H market animals must be weighed in and tagged at the advertised location and date to qualify to compete for any carcass award or merit program. Animals can still be weighed and tagged privately, but the information must be submitted prior to the county weigh-in date. Proof of ownership for all market animals will be required on this date.
- 26. No exhibitor will be issued a livestock check unless there is verification of a thank you letter (note) by October 1<sup>st</sup>. The organizational leaders will notify the Sale Committee prior to release of livestock checks
- 27. Livestock Grievance Committee In the instance that an exhibitor has a livestock problem or conflict and would like to file a grievance, they start the grievance procedure by approaching a barn superintendent of the species in question. The grievance procedure may only be initiated by the exhibitor; not a parent or a 4-H Leader. The Grievance Committee for each barn will consist of the two superintendents from the respective barn plus one barn superintendent from each barn and the livestock committee chairperson.
- 28. All inquiries for the buyback of the resale beef, lambs, goats, or swine will be directed to the livestock committee. Price will be set at the discretion of the livestock committee. Contact with the buyer about possible resale will not be allowed.

# 4-H, FFA & OPEN ENTRY BLANK

Beaverhead County Fairboard or County Commissioners: Please accept the entries indicated below, subject to the rules and regulations governing the exhibits as found in the Fair Book for the current year. I state that all statements made in connection with said entries are true. I hereby release the Beaverhead County Fair from any liability or loss, damage or injury to livestock or other property while said property is on the Fairgrounds.

••	=		
lailing Adaress: _			DI
ту:	T 00511		Phone: □ 4-H
			ice, 2 S. Pacific, Dillon, MT 59725
Mull Lillies	10. Beavernead Co	dilly extension of t	ice, 2 3. rucific, billon, Mi 39723
4-H / FFA / Other	Class/Dept.	Lot #	Type of Exhibit
·	-		roperty while said property is on the Fairgrounds.
ailing Address:			
		Pho	one:
		□ Open, youth age	
Mail Entries	to: Beaverhead Co	ounty Extension Off	ice, 2 S. Pacific, Dillon, MT 59725
1-H / FFA / Other	Class/Dept.	Lot #	Type of Exhibit

### Division I - Animal Science

### CLASS 1 - BREEDING BEEF

Superintendents: Cheyenne Garrison (406) 835-2402 or Ryan Hughes (406) 683-4111

🤝 Interview required for breeding projects. Sign up for interviews with the superintendent.

🤝 Youth will<u>not</u> be allowed to enter the same breeding animal in both 4-H and open classes

### BEEF BREEDING AWARDS

Grand Champion Breeding Female - \$50.00 & Trophy sponsored by Bank of Commerce
Grand Champion Breeding Male - \$50.00 & Trophy sponsored by Tom Scott, Attorney &

Mardel Scott, Accountant

Reserve Champion Breeding Female - \$35.00 sponsored by Murdoch's Ranch & Home Supply Reserve Champion Breeding Male - \$35.00 sponsored by Split Diamond Ranch,

Steve & Hans Buckner

Champion Female Breeding Commercial - \$20.00 sponsored by Veterinary Hospital of Dillon Champion Female Breeding Hereford - \$20.00 sponsored by Veterinary Hospital of Dillon Champion Male Breeding Hereford - \$15.00 sponsored by Scoular Grain, Silver Bow Champion Female Breeding Angus - \$15.00 sponsored by Murdoch's Ranch & Home Supply Champion Male Breeding Angus - \$15.00 sponsored by Subway, Mike & Peggy Coleman Champion Female Breeding Crossbred - \$15.00 sponsored by Split Diamond Ranch,

Steve & Hans Buckner

Champion Male Breeding Shorthorn - \$15.00 sponsored by Turner Ranch Properties Champion Female Breeding Exotic - \$15.00 sponsored by Split Diamond Ranch,

Steve & Hans Buckner

Champion Male Breeding Exotic - \$15.00 sponsored by Split Diamond Ranch, Steve & Hans Buckner

- ★ The Montana Hereford Association will award a Hereford Windbreaker Jacket to a county or multi-county Supreme Champion Female or equivalent (i.e. over all breed and ages showing) if documented as being a purebred Hereford.
  - ★ The Montana Hereford Association will award a Certificated of Achievement to a county or multi-county Champion Hereford Steer or Female if documented as being Hereford.
  - ★ Champion Black Angus Breeding Project (cow/calf pairs, yearling bred heifers, heifer calves, bulls)
    Jacket sponsored by Montana Angus Association

\*MUST HAVE WON HIS/HER CLASS & COMPETED AGAINST 3 OTHER BREEDS\*

- ★ Outstanding Junior Exhibitor; Black Angus heifer, cow or cow/calf pair -Angus Belt Buckle sponsored by Montana Angus Auxiliary
- ★ Grand Champion or Reserve Champion Red Angus Female
  must be progeny of a registered dam or sire and be at least 50% Red Angus Montana Silversmith's Belt Buckle sponsored by Montana Red Angus
- ★ Grand Champion Breeding Female (if identified as being part Simmental on stall card) Jacket sponsored by Montana Simmental Association
- ★ Grand Champion Breeding Male or Female (if animal is 1/2 or more Limousin and registered with the North

  American Limousin Foundation) Buckle

The Montana Gelbvieh Association will pay \$10.00 to any exhibitor who receives a blue ribbon on their Gelbvieh or Gelbvieh-Cross animal. Grand Champion animals when competing in a minimum group of five, will receive \$25.00



### BEEF BREEDING STOCK

Females:	Hereford	Angus	Shorthorn	Crossbreed	Exotic
Spring Heifer (calved after March 4, 2021)	1	21	41	61	81
Jr. Heifer (calved January 1 - February 28, 2021)	2	22	42	62	82
Winter Heifer (calved November 1 - December 31, 2020)	3	23	43	63	83
Sr. Heifer (calved September 1 - October 31, 2020)	4	24	44	64	84
Summer Yearling (calved July 1 - August 31, 2020)	5	25	45	65	85
Late Spring Yearling (calved May 1 - June 30, 2020)	6	26	46	66	86
Early Spring Yearling (calved March 1 - April 30, 2020)	7	27	47	67	87
Jr. Yearling (calved January 1 - February 28, 2020)	8	28	48	68	88
Sr. Yearling (calved September 1 - December 31, 2019)	9	29	49	69	89
Two Year Old (calved January 1 - June 30, 2019)	10	30	50	70	90
Mature Cow	11	31	51	71	91

Bulls:	Hereford	Angus	Shorthorn	Crossbreed	Exotic
Spring Bull (calved after March 1, 2021)	101	121	141	161	181
Jr. Bull (calved January 1 - February 28, 2021)	102	122	142	162	182
Winter Bull (calved November 1 - December 31, 2020)	103	123	143	163	183
Sr. Bull (calved September 1 - October 31, 2020)	104	124	144	164	184
Summer Yearling (calved July 1 - August 31, 2020)	105	125	145	165	185
Late Spring Yearling (calved May 1 - June 30, 2020)	106	126	146	166	186
Early Spring Yearling (calved March 1 - April 30, 2020)	107	127	147	167	187
Jr. Yearling (calved January 1 - February 28, 2020)	108	128	148	168	188
Sr. Yearling (calved July 1 - December 31, 2019)	109	129	149	169	189
Two Year Old (calved January 1 - June 30, 2019)	110	130	150	170	190
Mature Bull	111	131	151	171	191

## Grand Champion Female Reserve Champion Female

### Grand Champion Bull Reserve Champion Bull

### OTHER BREEDING CLASSES

200	Group of two bulls - bred and owned by breeder	206	Pair of Calves - either sex or mixed sex
201	Super Cow Class - two offspring of either or same sex	207	Two Year Old Cow & Calf
202	Get-of-Sire - 4 animals, by one sire, any age, either or both sex	208	Mature Cow & Calf
203	Best Six Head - owned or co-owned by exhibitor	209	Feeder Calf (200-400 pounds)
204	Pair of Yearling - either sex or mixed sex	210	Feeder Calf (401-675 pounds)
205	Baby Calves		

### SHOWMANSHIP BREEDING AND/OR MARKET

215	Sr. Showmanship
216	Jr. Showmanship
217	SS Showmanship

### EDUCATIONAL SIGN

218 Beef Educational Sign

All members must be in official dress to be in market and showmanship contests. The superintendent reserves the right to deny members in the show ring that are not in official dress. Official dress is white, long sleeved, collared shirt or blouse, tie or bolo (no bandanas), black pants. Hats are optional and open toed shoes are not allowed.

### CLASS 1 - MARKET BEEF

Superintendent: Jacob Smith (406) 835-3451

- 🔖 Project manuals do not come to Fair.
- ♥ Dress Code required for showing animals (Rule #10)

# SPECIAL AWARDS

### Live Awards

Live Champion Market Beef - Plaque sponsored by Beaverhead County Cattlewomen & \$100 sponsored by University of Montana Western Collegiate Stockgrowers Live Reserve Champion Market Beef - Plaque sponsored by Elks Lodge #1554 & \$50 sponsored by University of Montana Western Collegiate Stockgrowers

### Showman Awards (breeding &/or market)

Beef Grand Champion Showman, Sr. - Trophy sponsored by Russ & Wanda Sigman Beef Reserve Champion Showman, Sr. - Plaque sponsored by The Crossing Bar & Grill Beef Grand Champion Showman, Jr. - Trophy sponsored by Don Peterson

Beef Reserve Champion Showman, Jr. - Plaque sponsored by T & L Holland Livestock,

Torrey & Lisa Holland

Beef Grand Champion Showman, SS - Trophy sponsored by Lakeland Feed

Beef Reserve Champion Showman, SS - Plaque sponsored by T & L Holland Livestock,

Torrey & Lisa Holland

Hard Luck Beef Showman - \$15 sponsored by Tracy & Sharon Sawyer

- ★ The Montana Hereford Association will award a Hereford Windbreaker Jacket to a county or multi-county **Grand Champion Steer** of the live show if properly documented as a Hereford.
  - ★ Grand Champion Steer, if animal is identified on stall card as being part Simmental Jacket sponsored by Montana Simmental Association
- ★ Grand Champion or Reserve Champion Red Angus Steer must be progeny of a registered dam or sire and be at least 50% Red Angus Montana Silversmith's Belt Buckle sponsored by Montana Red Angus
  - \* Grand Champion Steer, if 3/8 Limousin Buckle sponsored by NA Limousin Foundation
- \* Reserve Champion Steer, if 3/8 Limousin \$25.00 sponsored by NA Limousin Foundation
- ★ Grand Champion Steer, if 1/2 Tarentaise \$50.00 sponsored by MT Tarentaise Association
   ★ Reserve Champion Steer, if 1/2 Tarentaise \$25.00 sponsored by MT Tarentaise
   Association
- ★ The Montana Gelbvieh Association will pay \$10.00 to any exhibitor who receives a blue ribbon on their Gelbvieh or Gelbvieh-Cross animal. Grand Champion animals when competing in a minimum group of five, will receive \$25.00

### MARKET BEEF

- 🔖 Bill of Sale for Beef must be brought to weigh-in on Wednesday.
- Read Rules & Regulations for Agricultural Exhibits
- Open to any breed, entries limited to finished steers or spayed heifers. Animals must have been owned and under the care of the exhibitor since February 1 of the current year.
- $\$  No milk in any form shall have been fed the animals for 90 days prior to showing.
- Undges are instructed to keep approved beef types and structure in mind; however, the priority consideration should be placed on relative carcass with emphasis on meatiness. A one-tenth inch of fit cover for 100 pounds carcass weight is considered to be ideal.
- 🔖 Beef must be 1000 pounds to sell. All beef weighing over 1350 pounds will be sold at 1350 pounds.
- 🌣 Animals below minimum weight on entry day will have a chance to be re-weighed the following morning before showing.

Lot 20 Market Beef

Lot 30 Locally Grown Market Beef

### CLASS 2 - DAIRY

Superintendents: Cheyenne Garrison (406) 835-2402 or Ryan Hughes (406) 683-4111

- 🔖 Indicate breed & whether purebred or crossbred.
- $\$  Interview Required. Sign up for interviews with the superintendent
- ♦ Dress Code required for showing animals (Rule #10)
- ♦ Project manuals do not come to the fair.



### Awards Available if awarded:

Grand Champion Dairy Cow - \$15.00 sponsored by \* Sponsor needed \*
Reserve Champion Dairy Cow - \$10.00 sponsored by \* Sponsor needed \*
Champion Dairy Heifer - \$15.00 sponsored by \* Sponsor needed \*
Grand Champion Dairy Showman - Trophy sponsored by \* Sponsor needed \*
Reserve Champion Dairy Showman - Plaque sponsored by \* Sponsor needed \*

Cattle	2:	Dair	y Goats:
1	Heifer, under 2 years	20	Doeling, under 1 year
2	Heifer, over 2 years (in calf or milking)	21	Doe, milking, 1-2 years
3	Cow, milking, 3 years or older	22	Doe, dry, 1-2 years
4	Cow, dry (showing signs of freshening, 3 years or older)	23	Doe, over 2 years
5	Bull, under 1 year	24	Mother & offspring, any breed or cross
6	Bull, over 2 years old	25	Get of Sire (three animals same breed,
7	Mother & 2 offspring, any breed or cross		sire must be named)
		26	Other Dairy Goat

### CLASS 3 - SWINE

Superintendents: Yvonne Jones (406) 832-3219 & Koy Holland (406) 683-2499

- 🔖 Interview required for breeding projects. Sign up for interviews with the superintendent.
- Dress code is required for showing animals (Rule #10)
- Project manuals do not come to fair.



Swine Grand Champion Showman, Sr. - Trophy & \$20.00 sponsored by Andrew & Myrna
Johnson

Swine Reserve Champion Showman, Sr. - Plaque sponsored by Beaverhead Chamber of Commerce

Swine Grand Champion Showman, Jr. - Trophy sponsored by Stockman Bank
Swine Reserve Champion Showman, Jr. - Plaque sponsored by Beaverhead Chamber of
Commerce

Swine Grand Champion Showman, SS - Trophy sponsored by Steve & Cathy Cottom
Swine Reserve Champion Showman, SS - Plaque sponsored by Beaverhead Chamber of
Commerce

Hard Luck Swine Showman - \$15 sponsored by Tracy & Sharon Sawyer

Grand Champion Hog - \$15 sponsored by Glenna Morrison Meine, in memory of Ken Morrison, \$100 sponsored by University of Montana Western Collegiate Stockgrowers & Plaque sponsored by Elks Lodge #1554

Reserve Champion Hog - \$10 sponsored by Glenna Morrison Meine, in memory of Ken Morrison, \$50 sponsored by University of Montana Western Collegiate Stockgrowers & Plaque sponsored by Mike & Penny Raffety

Grand Champion Breeding Swine - Plaque & \$15 sponsored by Triple F Pigs, Ford Family Reserve Champion Breeding Swine - Plaque & \$10 sponsored by Triple F Pigs, Ford Family

### MARKET HOGS

- bigspace Judges are instructed to place animals on the basis of realistic market conditions.
- 🔖 Hogs must be 215 pounds to sell. All hogs weighing over 285 pounds will be sold at 285 pounds.
- 🔖 Animals below minimum weight on entry day will have a chance to be re-weighed the following morning before showing.

Lot 30 Market Hog

BREEDING SWINE	Purebred Lot	Crossbred Lot
Boar, under 6 months	32	38
Boar, over 6 months & under 2 years	33	39
Boar, over 2 years	34	40
Gilt .	35	41
Sow	36	42
Litter of 4 or more	37	43

### **SHOWMANSHIP**

45 Sr. Showmanship46 Jr. Showmanship47 SS Showmanship

### EDUCATIONAL SIGN

48 Swine Educational Sign

All members must be in official dress to be in market and showmanship contests. The superintendent reserves the right to deny members in the show ring that are not in official dress. Official dress is white, long sleeved, collared shirt or blouse, tie or bolo (no bandanas), black pants. Hats are optional and open toed shoes are not allowed.

### CLASS 4 - SHEEP & GOATS

Superintendents: Liz Jones (406) 832-3219 & Eddie Reinhardt (406) 832-3141

- 🔖 Interviews Required for Breeding Projects. Sign up for interviews with the superintendent
- ♥ Dress code is required for showing animals (Rule #10)
- Project manuals do not come to the fair.

# SPECIAL AWARDS

### Showman Awards

Sheep Grand Champion Showman, Sr. - Trophy sponsored by Andrew & Myrna Johnson & \$15 sponsored by Jerry & Tammy Meine

Sheep Reserve Champion Showman, Sr. - Plaque sponsored by Beaverhead Chamber of Commerce & \$10 sponsored by Tracy & Sharon Sawyer

Sheep Grand Champion Showman, Jr. - Trophy sponsored by Matador Cattle Co., Beaverhead Ranch & \$15 sponsored by Tracy & Sharon Sawyer

Sheep Reserve Champion Showman, Jr. - Plaque sponsored by Beaverhead Chamber of Commerce & \$10 sponsored by Tracy & Sharon Sawyer

Sheep Grand Champion Showman, SS - Trophy sponsored by Keller Insurance & \$15 sponsored by Tracy & Sharon Sawyer

Sheep Reserve Champion Showman, SS - Plaque sponsored by Beaverhead Chamber of Commerce \$10 sponsored by Tracy & Sharon Sawyer

Hard Luck Sheep Showman - \$15 sponsored by Stockman Bank

### Live Awards

Best Female Sheep Breeding Stock - Trophy sponsored by Wilbur-Ellis

Best Male Sheep - Trophy sponsored by Elks Lodge #1554

Live Champion Market Lamb - Plaque sponsored by Jon & Cathy Konen &

\$100 sponsored by University of Montana Western Collegiate Stockgrowers

Live Reserve Champion Market Lamb - Plaque sponsored by Jerry & Tammy Meine & \$50 sponsored by University of Montana Western Collegiate Stockgrowers

Best Lamb from Dillon Hi-Lighters 4-H Club - \$25, Elsie & Francis Laden Memorial Award sponsored by John & Mary Ellen Wilkerson

🖈 Champion Columbia Ram &/or Ewe - Ribbons sponsored by Columbia Sheep Breeders Association of Montana

### MARKET LAMBS

- 🖔 Lambs must be 100 pounds to sell. All lambs weighing over 150 pounds will be sold at 150 pounds.
- 🔖 Animals below minimum weight on entry day will have a chance to re-weigh the following morning before showing.
- ♥ A lamb may not be shown as an individual & as one of a pen.
- 🕏 Judges are instructed to place animals based on realistic market conditions.

Lot 100 Market Lamb

Lot 110 Locally Grown Market Lamb

### MARKET GOATS

- 🔖 Market goats must weigh at least 50 pounds to sell. 🛮 All goats weighing over 90 pounds will be sold at 90 pounds.
- Market goats are to have their milk teeth or may have lost one or both milk teeth but shall have no evidence of breaking skin or eruption of the two permanent front teeth.
- \$ Horns must be tipped or dehorned.
- 🕏 Exhibitors are allowed to use halters, collars or chains when showing.

Lot 120 Market Goat

### BREEDING SHEEP

- 🕏 Breeding Sheep that are Wool Breeds should not be shorn or washed.
- 🕏 Breeding Sheep that are Meat Breeds could be shorn and washed (optional)
- 🔖 All lambs must be born on or after the first of this year to be eligible.
- 🔖 Youth will not be allowed to enter the same breeding animal in both 4-H and open classes

	Hampshire	Columbia	Rambouillet	Targhee	Suffolk	Texel	California Red	Crossbred
Ewe Lamb	1	11	21	31	41	51	61	71
Ram Lamb	2	12	22	32	42	52	62	72
Yearling Ewe, 1 yr & under 2 yr	3	13	23	33	43	53	63	73
Mature Ewe, 2 yr & over	4	14	24	34	44	54	64	74
Ram, 1 yr & under 2 yr	5	15	25	35	45	55	65	75
Ram, 2 yr & over	6	16	26	36	46	56	66	76

Lot 81 Ewes with Lambs

Lot 82 Pen of 3

Lot 83 Get-of-Sire (includes ram & two of his lambs)

Lot 84 Family Class (includes ram, ewe and their lamb(s))

### SHOWMANSHIP

Lot 85 Sr. Showmanship Lot 86 Jr. Showmanship Lot 87 SS Showmanship

### EDUCATIONAL SIGN

Lot 88 Sheep/Goat Educational Sign

All members must be in official dress to be in market and showmanship contests. The superintendent reserves the right to deny members in the show ring that are not in official dress. Official dress is white, long sleeved, collared shirt or blouse, tie or bolo (no bandanas), black pants. Hats are optional and open toed shoes are not allowed.

### MEAT GOATS

♦ Meat goats may be shown with or without horns. Meat goats are usually shown with horns, but goats without will not be discriminated against. Meat goats may be does or wethers, but no bucks will be shown in the meat goat class.

🔖 Meat goats can be shown at the fair but will not be sold during the 4-H & FFA Livestock Sale.

Lot 90 Female, under 1 year
Lot 91 Female, over 1 year
Lot 92 Male, under 1 year

### OTHER GOATS

Lot 93 Any other goat

Lot 94 Goat Independent Study

# 4-H & FFA Members: Locally Grown Steers & Lambs

LOCALLY GROWN STEERS & LAMBS provide incentives for those members who choose to buy from local producers & feed their lambs from local merchants to support our local economy.

We have a good selection of steers and lambs from local producers that are some of the best in the state. We would like to acknowledge these producers and the youth that buy them with awards in a separate class at the fair. These market animals would have to be bought from producers within a 60 mile radius of Dillon and fed from local merchants. Both the sire and the dam of locally grown steers and lambs must be in residence of a 60 mile radius of Dillon by October 1 of the current 4-H year. We would like to acknowledge youth that show these animals with several incentive awards that they can use for feed, etc. This would be limited to primary steers and lambs that the youth is planning to sell at the auction.

Another award will be a Carcass Award for the Locally Grown Grand Champion Carcass Lamb and the Locally Grown Reserve Champion Carcass lamb. This would also be limited to the primary lamb. These would get \$100 for Grand Champion Carcass lamb & \$50 for Reserve Champion Carcass lamb

### 4-H & FFA

1st Place Locally Grown Market Lamb- \$75 sponsored by Wheats, Inc.

& \$25 in memory of Walker Phillip Meine (Anonymous)

2nd Place Locally Grown Market Lamb - \$75 sponsored by Lakeland Feed & Helle Rambouillet 3rd Place Locally Grown Market Lamb - \$50 sponsored by Intermountain Irrigation; Elks Lodge #1554; Keller Insurance; & Jon & Cathy Konen

Champion Homegrown\* 4-H Market Lamb - Vest, Hooded Sweatshirt or Chair & \$10 sponsored by Tash T-Diamond Livestock & Tash T Diamond Post & Pole

Champion Homegrown\* 4-H Market Steer - Vest, Hooded Sweatshirt or Chair & \$10 sponsored by Tash T-Diamond Livestock & Tash T Diamond Post & Pole

Champion Homegrown\* 4-H Market Hog - Vest, Hooded Sweatshirt or Chair & \$10 sponsored by Tash T-Diamond Livestock & Tash T Diamond Post & Pole

\*Homegrown 4-H Market Livestock must be from a Beaverhead County producer.

### RANCHERS CHOICE AWARD

Substantial cash prizes sponsored by area ranchers will be awarded to the top 4-H Market Steers that are Ranch raised from a Beaverhead or Madison County producers. Steers must be 100% free of club calf genetics. All steers must have an affidavit from the breeder/producer. Affidavits will only be accepted at fair weigh-in to Jacob Smith. Form will attest that the steer is 100% free of club calf genetics and was born/raised in Beaverhead or Madison County to be eligible for the award.

### **OPEN**

1st Place Open Locally Grown Lamb - \$30 sponsored by The Crossing Bar & Grill

2nd Place Open Locally Grown Lamb - \$20 sponsored by Matador Cattle Co.

3rd Place Open Locally Grown Lamb - \$10 sponsored by Jenne Suffolk

Special

Awards

### CLASS 5 - 4-H & FFA HORSE SHOW

Superintendent: Rayleen Crampton (406) 925-0006

### Tuesday, August 24, 2021 - Harry Andrus Arena at 1:00 pm

🔖 Horses are not allowed in area between sheep barn and the commercial exhibit buildings. SAFETY is important!

```
Grand Champion Showmanship at Halter, Sr. - $20 sponsored by LS Ready Mix Concrete
         Reserve Champion Showmanship at Halter, Sr. - $10 sponsored by Steve & Cathy Cottom
         Grand Champion Showmanship at Halter, Jr. - $20 sponsored by Steve & Cathy Cottom
         Reserve Champion Showmanship at Halter, Jr. - $10 sponsored by Steve & Cathy Cottom
         Grand Champion Showmanship at Halter, SS - $20 sponsored by John McCollum, DDS
         Reserve Champion Showmanship at Halter, SS - $10 sponsored by Tash T Diamond Livestock &
                                                                       Tash T Diamond Post & Pole
         Reining, Sr. - $20 sponsored by Lakeland Feed
         Reining, Jr. - $20 sponsored by Sundowner Motel
         Reining, SS - $20 sponsored by Pivots Plus, LLC
         Driving Award, Level I - $15 sponsored by MT Draft Horse & Mule Association
         Driving Award. Level II - $15 sponsored by MT Draft Horse & Mule Association
         Driving Award, Level III - $15 sponsored by MT Draft Horse & Mule Association
         Driving Award, Level IV -$15 sponsored by MT Draft Horse & Mule Association
         Trail, Sr. - $20 sponsored by Bill & Marlene Tash
         Trail, Jr. - $20 sponsored by Andrew & Myrna Johnson
         Trail, 55 - $20 sponsored by Windmill Livestock, Tom & Sharon Rice
         Trail, Yearling - $20 sponsored by Rick & Gail Kuntz
         Colt to Maturity, Yearling - $20 in memory of Kaydee Jo Coon sponsored by Lenny & Dori McNeill
         Colt to Maturity, 2 year old - $20 in Honor of the Crampton Family sponsored by
                                                               Rattlesnake Wranglers 4-H Club
         Colt to Maturity, 3 year old - $20 sponsored by Steve & Kim Hirschy
         Colt to Maturity, 4 year old - $20 sponsored by LaCense Montana
ムミムアロ
         Colt to Maturity, 5 year old - $20 sponsored by ★ Sponsor needed ★
         Green Horse, Level I - $20 sponsored by Phil & Sonny Ralston
         Green Horse, Level II - $20 sponsored by LS Ready Mix Concrete
         Green Horse, Level III - $20 sponsored by Tom & Shelly Boyd
         Green Horse, Level IV - $20 sponsored by Steve & Kim Hirschy
         English, Level I - $20 sponsored by LaCense Montana
         English, Level II - $20 in memory of Dorothea Hildreth sponsored by her family
         English, Level III - $20 sponsored by Veterinary Hospital of Dillon
         English Level IV - $20 sponsored by The Crossing Bar & Grill
         English Level V - $20 sponsored by Stockman Bank
         Western, Level I - * sponsored by Tash T-Diamond Livestock & Tash T Diamond Post & Pole
         Western, Level II - ★ sponsored by Ted & Rayleen Crampton & in memory of Dorothea Hildreth
         Western, Level III - ★ sponsored by Gary & Patty Mild, Southwest Fence
         Western, Level IV - ★ sponsored by Subway, Mike & Peggy Coleman
         Western, Level V - ★ sponsored by Mary Ann Nicholas
         Western Level VI - ★ sponsored by Diamond Bar J, Rick & Gail Kuntz
         Western Level VII - ★ sponsored by Bill & Kris Martinell
         *Western Level I - VI will have an award option of a vest, hooded sweatshirt or chair and $10.
         All Around Division, Sr. - Buckle sponsored by Wilbur-Ellis
         All Around Division, Jr. - Buckle sponsored by LS Ready Mix Concrete
         All Around Division, SS - Buckle sponsored by Rebish & Konen Livestock
```

Chris McNeill All-Around Memorial - Buckle sponsored by Bill & Kris Martinell

### CLASS 5 - 4-H & FFA HORSE SHOW (cont.)

- $\$  This class is open to horses and colts of any breed.
- ♥ ALL exhibitors must be enrolled in a 4-H or FFA horse project.
- $\$  All horse project members will follow the 4-H horse dress code:

Western: All white, long-sleeved, collared shirt with cuffs; black, dark blue or dark brown pants or denim jeans/pants; belt; dark blue or dark brown tie of choice; Helmet ASTM/certified SEI approved; western hat in good, clean condition; cowboy boots that are clean and polished. Riding or athletic shoes are not allowed.

English: English riding coat (scarlet coats prohibited unless Hunt Club member); Breeches; Field boots; Helmet ASTM/certified SEI approved; Stock, choker or tie of choice; Spurs of the unrowelled type, crops, bats and gloves optional.

NOTE: Horse showman will be required to adhere to the horse dress code when competing in the Round Robin.

- 🔖 The top two show persons in Jr. Division of Showmanship at Halter will show in Jr. Round Robin
- 🔖 The top two show persons in Sr. Division of Showmanship at Halter will show in Sr. Round Robin.
- 🔖 Sr. Division of Showmanship at Halter will include 3 to 5 year olds, in Colt to Maturity Projects.
- \$ Yearling and two year old colts will not be eligible for Round Robin
- Fair Building Projects will be judged through an interview at the 4-H building. Horse Showing & Judging Projects will be exhibited in the 4-H Building.
- **HELMETS** REQUIRED for ALL riding classes.

There is a specific grievance committee. They handle all discrepancies, questions and grievances. They will make the final decisions. All grievances must be brought to the committee BY THE EXHIBITOR by the end of the show date.

SHOW	MANSHIP AT HALTER	COLT	TO MATURITY PROJECTS
1	Sr. Division	27	2 year old
2	Jr. Division	28	3 year old
3	Super Starter	29	4 year old
4	Yearling at halter (Colt to Maturity project)	30	5 year old
5	2 year at halter (Colt to Maturity project)		
BAREE	BACK - OPTIONAL	REINI	ING - OPTIONAL
6	Bareback Equitation - Sr.	31	Reining - Sr.
7	Bareback Equitation - Jr.	32	Reining - Jr.
8	Bareback Equitation - SS	33	Reining - SS
ENGLI	SH HORSEMANSHIP	TRAIL	OPTIONAL
9	Level I	34	Trail Class - Sr.
10	Level II	35	Trail Class - Jr.
11	Level III	36	Trail Class - SS
12	Level IV	37	Trail Class - Yearling
13	Level V		
14	Level VI	OTHE	R
15	Level VII	45	Independent Study with Horse

### WESTERN HORSEMANSHIP

- 16 Level I
   17 Level II
   18 Level III
   19 Level IV
   20 Level V
   21 Level VI
   22 Level VII
- GREEN HORSE
- 23 Level I 24 Level II 25 Level III 26 Level IV

**4-H divisions**, determined as of October 1 of the previous year are as follows:

Super Starter (SS) - Ages 8 to 10 Junior Division (Jr.) - Ages 11 to 13 Senior Division (Sr.) - Ages 14 and older

### CLASS 5 - 4-H & FFA HORSE SHOW (cont.)

# 4-H Working Ranch Horse Show Tuesday, August 24, 2021 - Harry Andrus Arena at 8:00 am

\$\ \text{ALL exhibitors must be enrolled in a 4-H or FFA horse project.}

🔖 Participants will follow rules and assessments of the 4-H Working Ranch Horse Program Training Guide.

Grand Champion Working Ranch Horse, Level I - \$20 sponsored by Bill & Marlene Tash & Mohair Cinch sponsored by Northwest Farm Credit Services Reserve Champion Working Ranch Horse, Level I - Rope Halter & Leads sponsored by Heath & Kiley Martinell Grand Champion Working Ranch Horse, Level II - \$20 sponsored by Dennis & Jerry Jo Rehse & Mohair Cinch sponsored by The Storage Place Reserve Champion Working Ranch Horse, Level II - Rope Halter & Leads sponsored by Heath & Kiley Martinell Grand Champion Working Ranch Horse, Level III - \$20 sponsored by Raffety Quarter Horses, Mark & Bobby Raffety & Rope & Glove sponsored by Kim & Steve Hirschy Reserve Champion Working Ranch Horse, Level III - Rope Halter & Leads sponsored by Heath & Kiley Martinell Grand Champion Working Ranch Horse, Level IV - \$20 sponsored by Bob & Diane Hutton & Rope & Glove sponsored by Stock Ranch LLC Reserve Champion Working Ranch Horse, Level IV - Rope Halter & Leads sponsored by Heath & Kiley Martinell

Working Ranch Horse All Around - Buckle sponsored by 4 Heart Land & Livestock

### WORKING RANCH HORSE

Lot 46	Level 1
Lot 47	Level 2
Lot 48	Level 3
Lot 49	Level 4

### CLASS 6 - POULTRY

Superintendent: **NEEDED** 

Beaverhead County Extension, (406) 683-3785

- Dress code is required for showing (Rule #10)
- \$ Project manuals do not come to the fair.
- ♥ Youth will not be allowed to enter the same bird in both 4-H and open classes

SPECIAL AWARD

Champion Pullet - \$10 sponsored by Beaverhead Electric Champion Cockerel - \$10 sponsored by Schuett Farms

Champion Hen - \$10 sponsored by Fred & Susie Stradinger

Champion Rooster - \$10 sponsored by Fred & Susie Stradinger

Champion Mother & babies - \$10 sponsored by Murray McMurray Hatchery

Champion Poultry Showman, Sr. - Trophy sponsored by Boka Freight

Champion Poultry Showman, Jr. - Trophy sponsored by Boka Freight

Champion Poultry Showman, SS - Trophy sponsored by Vigilante Electric

Best In Show - \$10 sponsored by Murray McMurry Hatchery

Reserve In Show - \$10 sponsored by Murray McMurry Hatchery

Pair of Chickens - \$10 sponsored by Dillon Disposal

Champion Trio - \$10 sponsored by Vigilante Electric

Top Barney - \$10 sponsored by The Crossing Bar & Grill

Champion Bantam - \$10 sponsored by Wilbur-Ellis

\*Monies will be provided if needed for Champion: Turkey, Waterfowl, Peafowl, Guinea fowl, Game fowl & Eggs

Each poultry
 exhibitor should bring
 enough feed to last
 the duration of the
 fair.
 Exhibitors should

bring their troughs, pails, and other necessary equipment properly identified.

Cages are to be kept clean during fair and cleaned out when exhibits are taken home.

### CHICKENS- STANDARD BREEDS

Lot 100 -American

- Buckeyes
- Chantecler
- Delawares
- Dolawar co
- Dominiq
- Hollands

- Javas
- Lamonas
- New Hampshires
- Dominiques
   Rhode Islands
- Giants Rocks, all
  - Wyandottes

Lot 101 - Asiatic

- Brahamas
- Cochins
- Langshans

Lot 102 - Continental (includes North European, Polish & French)

- Champines
- Houdans
- Crevecoeurs
- LaFleche
- Faverolles
- Lakenvelders
- Hamburgs
- Polish, all varieties

Lot 103 - English

- Australorps
- Orpingtons
- Cornish, all
- Redcaps
- Dorking
- Sussex

Lot 104 - Mediterranean

- Anconas
- Leghorns
- Andalusians
- Minorcas
- Buttercups
- Spanish
- Catalanas

Lot 105 - All Other Standard Breeds

- Araucanas
- Phoenix
- Asiels
- Shamos
- Cubalayas
- Sultans
- Frizzles
- Sumatras
- Games
- Yokohamas
- Malays
- AOV
- Naked Necks
- AOV

• Ameraucanas

Lot 106 - Barnyard Bird

• Crossbred Only

Lot 107 - Mother and Babies

Any Bird

### CLASS 6 - POULTRY (cont.)

### BANTAM CHICKENS

Lot 200 - Modern Game

• All Varieties

Lot 201 - Old English

All Varieties

Lot 202 - Single Comb Clean Legged

• Anconas

Lakenvelders

Andalusians

Lamonas

Australorps

• Leghorns

• Campines

• Menorcas

• Catalanas

Naked Necks

• Delawares

• New Hampshires

Dorkings

Phoenix

• Frizzles

• Plymouth Rocks

Hollands

• Rhode Island Reds

Japanese

• Spanish

Javas

Sussex

• Jersey Giants

Lot 203 - Rose Comb Clean Legged

Anconas

• Redcaps

• Antwerp Belgians

Rhode Island Reds

Dominiques

• Rhode Island Whites

• Dorking

Rosecombs

• Hamburgs

• Sebrights

• Leghorns

• Wyandottes

• Minorcas

Lot 204 - All Other Combs Clean Legged

Ameraucana

• LaFleche

Araucanas

Malays

Buckeyes

Polish

• Chantielers

Shamos

• Cornish

• Sicilian Buttercups

Crevecours

• Sumatras

• Cubulayas

Yokohamas

• Houdans

Lot 205 - Feather Legged Bantams

Booted

• Frizzles

• Brahmas

• Langshans

• Cochens

Silkies

• Faverolles

Lot 206 - Bantams

AOV

TU	/RKEYS(meat)	TU	RKEYS(breeding)	DU	CKS	GE	ESE	PE/	FOWL	GU:	INEA
1	Hen	5	Hen	9	Hen	13	Goose	16	Hen	19	Hen
2	Tom	6	Tom	10	Drake	14	Gander	17	Cock	20	Cock
3	Pair	7	Pair	11	Pair	15	Pair	18	Pair	21	Pair
4	Trio	8	Trio	12	Trio					22	Trio

PIG	EONS	PAR	AKEETS	AN	NY OTHER	VARI	ЕТУ
23	Single	26	Single	28	Male	30	Pair
24	Pair	27	Pair	29	Female	31	Trio
25	Trio						

### **EGGS**

86	1/2 dozen white Chicken eggs		
87	1/2 dozen colored Chicken eggs		
88	1/2 dozen brown Chicken eggs	SHC	)WMANSHIP
89	1/2 dozen Bantam eggs	92	Sr. Showmanship
90	1/2 dozen white Duck eggs	93	Jr. Showmanship
91	1/2 dozen colored eggs	94	SS Showmanship

less than one year old Hen: Female fowl more than one year old Rooster: Male fowl

Pullet: Female fowl less

than one year old

Cockerel: Male fowl

more than one year old

### EDUCATIONAL SIGN

Poultry Promotional Sign

### CLASS 7 - RABBITS

Superintendent: Heidi Schwandt (406) 683-2035

- \$\times \text{Livestock dress code is required for judging (Rule #10)}
- Project manuals do not come to the fair.
- ♥ Youth will not be allowed to enter the same rabbit in both 4-H and open classes
- 🕏 Cages are to be kept clean during fair and cleaned out when exhibits are taken home.



Champion Purebred - \$10 sponsored by Gracie's New & Used

Reserve Champion Purebred - \$5 sponsored by Kristen Walters Swenson, Silver Star

Champion Crossbred - \$10 sponsored by Veterinary Hospital of Dillon

Reserve Champion Crossbred - \$5 sponsored by Kristen Walters Swenson, Silver Star

Best of Show - Book Gift Certificate sponsored by The Bookstore

Reserve in Show - \$5 sponsored by Glory Be Rabbitry

Champion Rabbit Showman, Sr. - Trophy sponsored by Kristen Walters Swenson, Silver Star

Reserve Champion Rabbit Showman, Sr. - \$5 sponsored by Rick & Heidi Schwandt

Champion Rabbit Showman, Jr. - Trophy sponsored by Kristen Walters Swenson, Silver Star

Reserve Champion Rabbit Showman, Jr. - \$5 sponsored by Rick & Heidi Schwandt

Champion Rabbit Showman, SS - Trophy sponsored by Glory Be Rabbitry

Reserve Champion Rabbit Showman, SS - \$5 sponsored by Rick & Heidi Schwandt

### BREEDING RABBITS

- Rabbits must be owned by the member by June 1 of the current 4-H year, except for Pre-Jr. rabbits. They must be produced by the member's rabbit.
- No bunnies under 8 weeks of age will be shown or displayed. Pregnant does and does with bunnies under eight weeks will not be shown or displayed.
- Each rabbit exhibitor should bring enough feed to last the duration of the fair.
- Exhibitors should bring their own troughs, pails, and other necessary equipment property identify
- It is recommended that members freeze 3 jugs of water for each cage of rabbits entered. If the weather is hot, place an ice jug in each cage every day.
- All rabbits entered for judging must be clean and well groomed. Members' appearance and posture is worth 100 points in showmanship contest.
- All 4-H members enrolled in the rabbit project must enter in the showmanship contest.
- Only 2 entries per lot number accepted, one entry for showmanship

Breed Names	Sr.	Int.	Jr.	Sr.	Int.	Jr.
	Buck	Buck	Buck	Doe	Doe	Doe
Californian	10	11	12	13	14	15
Cinnamon	20	21	22	23	24	25
New Zealand	30	31	32	33	34	35
Mini Lop	40		42	43		45
Mini Rex	50		52	53		55
Holland Lop	60		62	63		65
Tans	70		72	73		75
Netherlands Dwarfs	80		82	83		85
Polish	90		92	93		95
Any other breeds - specify the	100		102	103		105
breed						
Crossbred Rabbit	110		112	113		115

Rabbits are broken into four class or six class breeds. As general rule, animals with a mature weight over 9 pounds are shown as a six class animal; while animals with a mature weight under 9 pounds are shown as a four class animal. In the six class animal designation juniors are up to 6 months of age; intermediates are 6 to 9 months of age; seniors are over 9 months of age. In the four class designation - rabbits up to 6 months is considered a junior, while rabbits over 6

months is a senior.

### CLASS 7 - RABBITS (cont.)

Doe & Litter	200	Babies must be 5 to 8 weeks of age.
Meat Pen (3)	201	5# maximum and not over 10 weeks of age. (Must be same breed and variety but need not be of the same litter.)

FUR	Lot #	
Normal	202	
Rex	203	
Satin	204	Λ
Wool	205 /	//
		ע

RABBIT EDUCATIONAL SIGN		
Rabbit Educational Sign 165		
RABBIT SHOWMANSHIP		
Senior Showmanship	166	
Junior Showmanship	167	
Superstarter Showmanship 168		

### CLASS 8 - DOG

- ♥ Notebooks will be judged as an exhibit in the 4-H Building
- bress code is required for interview.
- ♥ Project Manuals do not come to fair.

Special Awards Best Dog Exhibit - \$15 sponsored by Veterinary Hospital of Dillon

### 4-H Building Dog Exhibits:

- Lot 1 Display & Interview
- Lot 2 Notebook & Interview
- Lot 3 Article & Interview

### CLASS 9 - CAT

Superintendent: Jackie Sutton (406) 276-3534

- ♥ Dress code is required for showing animals (Rule #10)
- \$\text{All cats should be brought in a carrier or on a leash.}
- All cats must be removed from the fairgrounds after the judging.
- 🔖 Vaccinations for Distemper and Rabies must be given before the fair. Proof of vaccination is required.

Special Awards

Champion Cat - \$10 sponsored by Turner Ranch Properties

Reserve Champion Cat - \$5 sponsored by Judy Brown

Champion Cat Showman, Sr. - Trophy sponsored by Fred & Susie Stradinger

Reserve Champion Cat Showman, Sr. - \$5 sponsored by Fred & Susie Stradinger

Champion Cat Showman, Jr. - Trophy sponsored by M&M Outfitters, Monty & Edwina Hankinson

Reserve Champion Cat Showman, Jr. - \$5 sponsored by M&M Outfitters, Monty & Edwina Hankinson

Champion Cat Showman, SS - Trophy sponsored by Judy Brown

Reserve Champion Cat Showman, SS - \$5 sponsored by M&M Outfitters, Monty & Edwina Hankinson

Best Cat Display - \$10 sponsored by Russ Schwandt

- Cats must be a minimum age of 4 months by fair to participate.
- All exhibits, such as notebooks, posters, & displays will be judged during the fair.

Lot 1	Cat, 4 mo. to 1 year, Health & Grooming	Lot 7	Other educational display
Lot 2	Cat, 1 to 2 year, Health & Grooming	Lot 8	Item (toy, scratching post) you have made for your cat
Lot 3	Cat, over 2 years, Health & Grooming	Lot 9	Cat carrier you have made or decorated
Lot 4	Notebook with plans, records, pictures, etc.	Lot 10	Picture story of pet with captions in notebook.
Lot 5	Educational display on health care	Lot 11	Feline Showmanship
Lot 6	Educational display on breeds of cats.		

### CLASS 10 - RODEO

Superintendent: Cheyenne Garrison (406) 835-2402

### Wednesday, August 18, 2021 - Harry Andrus Arena Cutting starts at 9 A.M. Rodeo starts at 11 A.M.



All-Around Cowboy or Cowgirl, Sr. - Buckle sponsored by H & R Block

All-Around Cowboy or Cowgirl, Jr. - Buckle sponsored by Scott & Nicole Andersen

All-Around Cowboy or Cowairl, SS - Buckle sponsored by Beaverhead Veterinary Clinic

🔖 Any 4-H member may enter the 4-H Rodeo and be eligible for the All-Around Fair Awards. Members enrolled in 4-H rodeo project are eligible for the end of the year high point jackets. 4-H Rodeo project members must meet project requirements to be eligible for awards. All-Around awards are figured using the Montana High School Score Sheet.

- \$ All-Around points will include all events.
- 🔖 Dress Code: Official dress is white, long sleeved, collared shirt or blouse, tie or bolo (no bandanas), black pants. NO TENNIS SHOES OR HEELED SHOES. Cowboy Hats are optional, but NO CAPS ALLOWED
- ♦ HELMETS REQUIRED for Speed Events!
- 🖔 Members entering the Team roping must rope with a partner 18 years or older.
- 🔖 Event rules for Barrel Racing, Pole Bending, Goat Tying, Break-Away Roping, Team Roping and Cow Cutting are out of the National High School Rodeo Association rule book. Goat Tail Tying, Key Hole Racing and Flag Race Event Rules are on file at the County Extension Office.

### LOT #

50	Pole Bending - SS	61	Goat Tail Tying - SS
51	Pole Bending - JR	62	Goat Tying - JR
52	Pole Bending - SR	63	Goat Tying - SR
53	Flag Race - SS	64	Team Roping – JR
54	Flag Race - JR	65	Team Roping - SR
55	Flag Race - SR	66	Key Hole Racing - SS
56	Break-Away Roping – JR	67	Key Hole Racing - JR
57	Break-Away Roping - SR	68	Key Hole Racing - SR
58	Barrel Racing - SS	69*	Cow Cutting - SS
59	Barrel Racing - JR	70*	Cow Cutting - JR
60	Barrel Racing - SR	71*	Cow Cutting - SR
	_	*Nanandantan	

4-H divisions, determined as of October 1st of the previous year:

Super Starter (SS) - ages 8 to 10

Junior Division (Jr.) - ages 11 to 13

Senior Division (Sr.) - ages 14 to 19

\*Dependent on enrollment & cattle sponsorships

<sup>\*</sup>May be a cattle charge involved with these classes

# Animal Round Robin Contest

SPECIAL AWARDS Grand Champion Senior Large Animal Showman - Trophy sponsored by Stockman Bank Reserve Champion Senior Large Animal Showman - Trophy sponsored Circle L Angus,

Cory & Kari Lamey

Grand Champion Junior Large Animal Showman - Trophy sponsored by Gene & Jann Potter Reserve Champion Junior Large Animal Showman - Trophy sponsored by Russ & Wanda Sigman Beef Fitting Award, Boy & Girl - \$20 sponsored by Dennis & Jerry Jo Rehse Sheep Fitting Award, Boy & Girl - \$20 sponsored by Beaverhead 7-UP Ranch

# Large Animal Round Robin

### Friday, September 3, 2021 at 2 pm

- The Champion & Reserve Champion Showman from each class (sheep, beef, swine & horse) will compete in the Round Robin Showmanship Contest.
- If a showman qualifies in more than one species (such as lamb & horse), he/she must decide which class he/she will enter in the Large Animals Round Robin & the third place showman will be moved into place for the competition.
- There will be a Junior Large Animal Round Robin & Senior Large Animal Round Robin contest.
- All showmanship members must be in official dress to be in showmanship contests and the superintendent reserve the right to deny member in the show ring that are not in official dress.
- Official dress will be defined by which animal the showman qualified to get into the contest. Horse showman must follow horse dress requirements. Beef, sheep & swine showman must follow their respective requirements.


# Jaycee Livestock Judging Clinic

Friday, September 3, 2021 at 4 pm

Join our coaches for an educational clinic for youth and/or adults interested in participating or learning the

basics of livestock judging. This year's livestock judging clinic is designed for 4-H, FFA, open youth and adults interested in building their knowledge of evaluating market and breeding animals, including beef, swine, sheep, and goats. This clinic will focus on selection principles, oral reasons and live market evaluation.

Join the fun! Door prizes and snacks provided.



# Livestock Barn Educational Posters

🔖 Any member with a livestock entry is eligible to win. Make the sign & place it above your market or breeding animal's pen.

🔖 An educational display is an exhibit that shows one idea that a member has learned through the participation in a project.

Best Beef Barn Educational Sign - \$20 sponsored by Benson Ranch

Best Sheep Barn Educational Sign - \$20 sponsored by Randy & Annie Rorabaugh

Best Swine Barn Educational Sign - \$20 sponsored by Wilbur-Ellis

Best Poultry Educational Sign - \$20 sponsored by Jules & Bonnie Marchesseault

Best Rabbit Barn Educational Sign - \$20 sponsored by Farmers Union Insurance, Judy Siring

# Herdsman Awards

Every 4-H Club exhibiting livestock is automatically entered in this contest. Judges will check pens periodically throughout the fair & score the following:

♥ Care & grooming of animals

♥ Care & storage of equipment

♦ Stall card - completed & easy to read

Neatness of stalls & alley in all barns (beef, sheep, hogs, breeding)

\$\text{Herdsman's businesslike & sportsmanship attitude.}

♥ Overall Club Display

PECIAL AWARD:

♥ Courtesy & helpfulness to visitors

🔖 Must Remove all feed & feed pans each evening (NOTE IN RULES). Store feed elsewhere in a closed container.

**Beef Herdsman** - \$25 sponsored by Don Peterson

Sheep Herdsman - \$25 sponsored by Keller Insurance, Byron & Debbie Keller

Hog Herdsman - \$25 sponsored by Mountainview Insurance

Poultry Herdsman - \$25 sponsored by The Crossing Bar & Grill

Rabbit Herdsman - \$25 sponsored by Glory Be Rabbitry

Horse Herdsman - \$25 sponsored by Jessica Murray

Working Ranch Horse Herdsman - Bag of Feed sponsored by Triple Crown, Shannon Keller

Best Club. Hog Herdsman Award - \$25 sponsored by Payne West

Best Club, Sheep Herdsman Award - \$25 sponsored by The Crossing Bar & Grill

Best Club, Beef Herdsman Award - \$25 sponsored by T & L Holland, Torrey & Lisa Holland

Superstarter Herdsman Award, Beef Barn - \$15 sponsored by Andy & Peri Suenram

Superstarter Herdsman Award, Hog Barn - \$15 sponsored by Andy & Peri Suenram

Superstarter Herdsman Award, Sheep Barn - \$15 sponsored by Jerry & Tammy Meine

4-H Attitude Award, Girl - Vest, Hooded Sweatshirt, or Chair & \$10 sponsored by Tash T-Diamond Livestock & Tash T-Diamond Post & Pole

4-H Attitude Award, Boy - Vest, Hooded Sweatshirt, or Chair & \$10 sponsored by Tash T-Diamond Livestock & Tash T-Diamond Post & Pole

# lants Exhibit & Identification (

### Friday, September 3, 2021 🖈 1 pm - 5 pm

sponsored by Beaverhead Conservation District

Can you name the plants that inhabit our rangelands? They provide food and habitat for animals and protect our watersheds from soil erosion. Some even have medicinal uses! Participants can compete for prizes in a plant identification contest, or just walk through the exhibit to learn about the native plants and weedy invaders of rangelands Sharpen your identification skills & test your plant knowledge.



★ Location TBA

Open to All ages!

# Carcass Awards



Champion Beef Carcass - \$50 sponsored by Smith 6-S Livestock

Reserve Champion Beef Carcass - \$25 sponsored by Smith 6-S Livestock & Randy & Annie Rorabaugh

1st Place Highest Retail Value, Beef Carcass - \$60 in memory of Gunnar Kalsta sponsored by

Kalsta Ranch Co. & Liz Jones

2<sup>nd</sup> Place Highest Retail Value, Beef Carcass - \$40 in memory of Gunnar Kalsta sponsored by Kalsta Ranch Co. & Liz Jones



Champion Lamb Carcass - \$15 sponsored by Liz Jones
Reserve Champion Lamb Carcass - \$10 sponsored by Liz Jones

### LOCALLY GROWN CARCASS

Grand Champion Locally Grown Carcass Lamb - \$100 sponsored by Pivots Plus, LLC

Reserve Champion Locally Grown Carcass Lamb - \$50 sponsored by Silo Meats, Ted & Bonnye

Ruttenbur



Champion Swine Carcass - \$15 in memory of John Maki sponsored by Regina Maki
Reserve Champion Swine Carcass - \$10 in memory of John Maki sponsored by
Regina Maki

- \* Grand Champion Carcass, if 3/8 Limousin Buckle sponsored by N.A. Limousin Foundation
- \* Reserve Champion Carcass, if 3/8 Limousin Buckle sponsored by N.A. Limousin Foundation
  - \* Grand Champion Carcass (if animal is identified as being part Simmental on stall card) 
    Jacket sponsored by MT Simmental Association
- ★ The Montana Hereford Association will award a Hereford Windbreaker Jacket to a county or multi-county Top Steer of Merit or equivalent (i.e. in counties using ultrasound rather than actual plant measurements) if properly documented as being at least 50% Hereford ancestry.
- ★ Grand Champion or Reserve Champion Red Angus Carcass must be progeny of a registered dam or sire and be at least 50% Red Angus Montana Silversmith's Belt Buckle sponsored by Montana Red Angus

### Silent Auction

### For 4-H Building Project Exhibits

### **RULES**

- 1. Any 4-H member with a 4-H building exhibit may enter the Silent Auction.
- 2. Two items per member will be allowed in the silent auction.
- 3. Action items will be displayed on a Silent Auction Table.
- 4. Interested bidders will be able to bid on auction items from 7:00 pm Friday to 7:00 pm Saturday.
- 5. Each 4-H participant in the silent Auction has the right to reject the top bid.
- 6. Bidding will close at 7:00 pm Saturday.
- 7. The buyer (top bidder) must pay for the item when it is picked up. Payment is made directly to the 4-H member exhibiting the auction item.
- 8. Sale items must be picked up by the winning bidder between 7:00 pm and 8:00 pm Saturday. Silent Auction Registration Form 4-H Club: Name: Address: Years in 4-H: \_\_\_\_\_ City, State, Zip Code: Auction Item: Please write a brief description of the 4-H project item you are entering in the Silent Auction, such as: construction, details, types of materials used, etc.

# 4-H BUILDING

Superintendent: Penny Raffety (406) 835-3251

Superintendent's Choice Award - \$20 sponsored by Penny Raffety

Best 4-H Promotional Club Exhibit - \$25 sponsored by Dillon JC Auxillary

Most Exhibits by a Boy - \$10 sponsored by George & Fran Schisler

Most Exhibits by a Girl - \$10 sponsored by George & Fran Schisler

\* Most Quality Project Areas by a Boy - \$25 Elsie Laden Memorial sponsored by

Dillon Hi-Lighters 4-H Club

\* Most Quality Project Areas by a Girl - \$25 Elsie Laden Memorial sponsored by Dillon Hi-Lighters 4-H Club

Donna Willkom Memorial - sponsored by Fred & Susie Stradinger

In appreciation of a desire to learn to crochet, 1<sup>st</sup> & 2<sup>nd</sup> year members - \$20

In appreciation of continuing crochet, 3<sup>rd</sup> year and up members - \$30

In appreciation of first year boy, learning the art of cooking - \$25 Learning the art of cooking...

High points for seniors - \$25 High points for juniors - \$15 High points for superstarters - \$10

pecial Awards

In appreciation of boys continuing the art of cooking
(High Points) - \$25

\*Elsie Laden Memorials, Most Quality Exhibits by a Boy & Girl can only be won once per 4-H member starting in 2005.

These awards will be presented at Achievement Day.

Agricultural Diversification Award - \$100 sponsored by SW Counties Farm Bureau

### 4-H Friends are Forever Friends

Top Boy - \$100 sponsored by Barrett Minerals Inc.

Top Girl - \$100 sponsored by Barrett Minerals Inc.

\* Can be won only once by the same person



### Silent Auction for 4-H Building Projects

The Silent Auction is an opportunity for 4-Hers to be rewarded for their efforts and to allow interested people the opportunity to purchase.

### Division I (cont.) - Animal Science

### CLASS 11 - HORSELESS HORSE

 $\$  Interview required, sign up for interview when entering exhibits

♦ 4-H Dress code required for interview



Best Horseless Horse Display - \$10 sponsored by \*\*\* Sponsor Needed \*\*\*

Best Horse Judging Display - \*\*\* Sponsor Needed \*\*\*

Best Horse Showing Display - \*\*\* Sponsor Needed \*\*\*

Lot 1 Horseless Horse Display Lot 3 Horse Judging Exhibit Lot 2 Independent Study without Horse Exhibit Lot 4 Horse Showing Exhibit

### CLASS 12 - VETERINARY SCIENCE

\$ Interview required, sign up for interview when entering exhibits.

♦ 4-H Dress code required for interview



Special Awards Best Veterinary Science Exhibit - \$20 in memory of Dr. Don K Shaffner

	First Year		Second Year		Third Year
Lot 1	Manual & Notebook	Lot 3	Manual & Notebook	Lot 5	Manual & Notebook
Lot 2	Display	Lot 4	Display	Lot 6	Display

# Division II - Engineering and Technology

### CLASS 13 - AEROSPACE

🖖 4-H Dress code required for interview. Interview required, sign up for interview when entering exhibits Project Books do not come to the fair!

### Special Awards Best Aerospace Exhibit - \$10 sponsored by Vigilante Electric Co-op Inc.

- Members must be enrolled in the aerospace project and may exhibit not more than 2 items per level.
- Exhibit will be judged on accuracy of construction, quality of craftsman and appearance. Display should be neat and attractive. Exhibits of models must be uniformly painted, smoothly finished, have decals applied smoothly, and be properly assembled and painted according to the accompanying plans.
- Engines & igniters are not permitted with the exhibit.
- Original design rockets or other models, describe in an attached summary how the model was tested for stability prior to flying.

### Stage 2: Lift Off

- Any skill level 1 rocket made from a kit (Wizard, Gnome, Mosquito, Alpha or other). Include plans
- Lot 2 Poster of display of different types of aircraft
- Lot 3 Poster or display explaining how different types of weather affect flying or a chart of one week's weather and your analysis of the flying conditions
- Lot 4 A handmade kite. Include plans
- Lot 5 An educational display relating to the International Phonetic Alphabet
- Lot 6 Any model rocket or airplane not built from a kit. Include plans
- Lot 7 Any educational display related to what you have learned in the project (i.e. launch records, distance records, results from competitive events, etc.)

### Stage 3: Reaching New Heights

- Lot 8 Any skill level 2 rocket made from a kit (Bull Pup 12D, Longshot, Loadstar, etc.). Include plans
- Lot 9 A paper flight simulator you have made
- Lot 10 A feather wing glider
- Lot 11 A controllable glider
- Lot 12 A fighter kite that can roll, pitch and yaw (i.e. Nagasaki Hata or other)
- Lot 13 A model airplane from a kit. Include plans
- Lot 14 Any model rocket or airplane not built from a kit. Include plans
- Lot 15 Any educational display related to what you have learned in the project (i.e. launch records, distance records, results from competitive events, etc.)

### State 4: Pilot in Command

- Lot 16 Any skill level 3 or higher rocket made from a kit (i.e. Comanche 3, R2-D2, Tie Fighter, Space Shuttle, etc.). Include plans
- Lot 17 Poster or educational display relating to some aspect of this level of aerospace (flight plan, career profile, etc.)
- Lot 18 A fat style box kite. Include plans.
- Lot 19 A remote control airplane made from a kit. Include plans
- Lot 20 A model rocket or model airplane not made from a kit. Include plans
- Lot 21 Any educational display related to what you have learned in the project (i.e. launch records, distance records, results from competitive events, etc.)
- Lot 22 Your own constructed altitude tracker
- Lot 23 A complete cost and feasibility analysis of establishing an EMS helicopter service in your community
- Lot 24 A notebook on the history of aviation

### Independent Study

- Lot 25 Educational display
- Lot 26 Any other item

### CLASS 14 - ELECTRICITY

\$ 4-H Dress code required for interview. Interview required, sign up for interview when entering exhibits \$ Project Books do not come to the fair!

### Special Awards

Best Electric Exhibit - \$10 sponsored by Vigilante Electric Co-Op Inc.

Lot 33 A homemade alarm that reacts to light

Lot 37 An educational poster or display about electronics
Lot 38 Any other homemade electronic device

Lot 35 A homemade SCR intruder alarm

Lot 36 A homemade 6-8 watt amplifier

Lot 34 A homemade light meter

- To exhibit in this category, you must be currently enrolled in one skill level of the electricity project.
- Exhibit no more than 3 items per level

Lot 26 An educational poster or display about

Lot 27 Any other homemade electric device

electricity in the home

Zivii Zivii o illere ilitaine ilitaine per ilere.	
Unit 1: The Magic of Electricity	Unit 2: Investigating Electricity
Lot 1 A homemade flashlight	Lot 11 An education display of Ohm's Law
Lot 2 A simple switch	Lot 12 A display or poster about conductors & insulators
Lot 3 A display or poster of conductors	Lot 13 A poster identifying the components of a wiring diagram
Lot 4 A display or poster about magnet	sm Lot 14 A homemade circuit
Lot 5 A homemade compass	Lot 15 A homemade momentary switch
Lot 6 A homemade electromagnet	Lot 16 A homemade 3-way switch
Lot 7 A homemade galvanometer	Lot 17 A homemade rocket launcher
Lot 8 A homemade electric motor	Lot 18 A homemade burglar alarm
Lot 9 An educational poster or display electricity in the home	bout Lot 19 An educational poster or display about electricity in the home.
Lot 10 Any other homemade electric de	ice Lot 20 Any other homemade electric device
Unit 3: Wired for Power	Unit 4: Entering Electronics
Lot 21 A display of poster showing how an electric meter	o read Lot 28 A display or poster of different electronic parts
Lot 22 A display of types of wires and c	ibles Lot 29 A display showing how a diode works
Lot 23 A display showing how to measure Lot 24 A display or poster showing the c	· · · · · · · · · · · · · · · · · · ·
of receptacles	Lot 31 A display showing how LEDS work
Lot 25 A diagram of your home wiring ci	cuits Lot 32 A homemade flasher

### CLASS 15 - ROBOTICS

\$\times\$ 4-H Dress code required for interview. Interview required; sign up for interview when entering exhibits
\$\times\$ Project Books do not come to the fair!

### Special Awards Best Robotics Display - \$10 sponsored by ACES, Inc.

- Members may exhibit no more than 2 items per level
- If project was worked on by a group, the group may enter & interview as a group.

### Level 1: Robotics with EV3

- Lot 10 Build a robot using a Lego Mindstorms robotics kit (you should be able to show commands programmed into your robot based on the activities mastered in your manual.)
- Lot 11 An educational poster or display on "What is a robot?"
- Lot 12 A timeline of the history of robots
- Lot 13 An educational poster or display identifying Lego robotic parts and their functions.
- Lot 14 Sketches or photos of different ways to connect Lego parts.
- Lot 15 An educational poster or display about engineering
- Lot 16 An educational poster or display on rovers
- Lot 17 A sketch of a robot you may want to invent someday. Label sensors, etc. and a written description of how the robot will work.
- Lot 18 An educational poster or display about computer programming language
- Lot 19 Any other educational poster, display or exhibit related to the project

### CLASS 15A - JUNK DRAWER ROBOTICS

4-H Dress code required for interview. Interview required, sign up for interview when entering exhibits
Project Notebooks may come to the fair!

### Special Awards Best Junk Drawer Robotics Exhibit - \$10 sponsored by Mike & Penny Raffety

- Members may exhibit no more than 2 items per level.
- If project was worked on by a group, the group may enter & interview as a group.

### Level 1: Give Robots A Hand \* Designs should be exhibited with the entries you build. \*

- Lot 1 Trunk of Junk Display
- Lot 2 An educational poster or display about the engineering design process
- Lot 3 An educational poster or display on common manufacturing processes &/or on design/material shapes
- Lot 4 A swinging arm trebuchet-style catapult that launches marshmallows that you designed and built
- Lot 5 An educational poster or display about the four main types of robot arm designs
- Lot 6 Robot arm that you designed and built with or without power source
- Lot 7 Gripper that you designed and built
- Lot 8 Robot arm complete with power source and gripper that you built
- Lot 9 Youth Robotics Notebook
- Lot 10 Any other educational poster, display or exhibit related to the project

### Level 2: Robots on the Move \* Designs should be exhibited with the entries you build. \*

- Lot 11 A complete Clopmobile that you built
- Lot 12 A simple electrical-motor-operated robot (can-can robot) that you built
- Lot 13 An educational poster or display about gear ratios.
- Lot 14 An educational poster or display on common types of gears
- Lot 15 A sample of a gear train that you designed and built
- Lot 16 An ES-Car-Go that you designed and built with ramp
- Lot 17 An underwater ROV that you designed and built
- Lot 18 Youth Robotics notebook
- Lot 19 Any other educational poster, display or exhibit related to the project

### Level 3: Mechatronics

- $\star$  Designs should be exhibited with the entries you build.  $\star$
- Lot 20 An educational poster or display about series and parallel circuits
- Lot 21 An educational poster or display about electrical switches
- Lot 22 A Double Pole Double Throw switch that you designed and built
- Lot 23 A "Wall Follower" Robot that you designed and built
- Lot 24 An educational poster or display about electrical components
- Lot 25 A sample circuit that you created
- Lot 26 An educational poster or display about Engineering Professions
- Lot 27 A flowchart for an activity or a simple program for a robot that you designed
- Lot 28 An original working robot (that performs a specific task) that you designed and built
- Lot 29 Youth Robotics Notebook
- Lot 30 Any other educational poster, display or exhibit related to the project

### CLASS 16 - SMALL ENGINES

\$ 4-H Dress code required for interview. Interview required, sign up for interview when entering exhibits Project Books do not come to the fair!

### Special Awards Best Automotive or Small Engine Exhibit - \$10 sponsored by Mike & Penny Raffety

- To exhibit in this category, you must be currently enrolled in one skill level of the small engines project.
- You may exhibit no more than 3 items per level. Lot 10, 20 & 31 of each level will be considered as 3 items.

### Unit 1: Crank It Up!

- Lot 1 Picture poster showing what you have learned about small engines
- Lot 2 Display of basic tools needed to maintain a small engine
- Lot 3 An educational display related to what you have learned about two-cycle engines
- Lot 4 An educational display related to what you have learned about four-stroke engines
- Lot 5 An educational display showing proper maintenance and care of a lawn mower
- Lot 6 An educational display showing proper safety labels and procedures for small engines
- Lot 7 Small engines parts display board with a brief explanation of the purpose of the parts and how they work
- Lot 8 Display related to some system that you learned about in small engines (filters, cooling, ignition, etc.)
- Lot 9 Any educational display related to what you have learned in this project
- Lot 10 Exhibit any 3 unlike items

### Unit 2: Warm It Up!

- Lot 11 An educational display comparing the different types of engines
- Lot 12 An educational poster illustrating and explaining the internal parts of an engine
- Lot 13 An educational display showing how transmissions work
- Lot 14 An educational display showing how to conduct a compression check
- Lot 15 An educational display showing how to adjust a carburetor
- Lot 16 A display using a real small engine with a brief explanation showing steps in preparing a small engine for storage
- Lot 17 Carburetor parts display board with a brief explanation of the purpose of the parts and how they work together
- Lot 18 An income and expense record of your lawn mowing business (including costs, hours worked, pay for individual jobs, etc.)
- Lot 19 An educational display related to what you have learned in this project.
- Lot 20 Exhibit any 3 unlike items

### Unit 3: Tune It Up!

- Lot 21 An educational display showing how to use diagnostic tools on small engines
- Lot 22 An educational display showing how to tear down and reassemble a small engine
- Lot 23 An educational display related to the electrical system of a small engine
- Lot 24 An educational display about emissions systems on small engines and future trends
- Lot 25 An educational display showing how to remove and sharpen a mower blade
- Lot 26 An educational display about careers in small engines
- Lot 27 An educational display about your work in finding resources about small engines on the Internet
- Lot 28 An educational display about trouble-shooting common problems with small engines
- Lot 29 An educational display about small engines designs
- Lot 30 Any educational display related to what you have learned in this project
- Lot 31 Exhibit any 3 unlike items

### Independent Study

- Lot 32 Any unlike item
- Lot 33 Educational display or poster
- Lot 34 Other

### CLASS 17 - WELDING

\$ 4-H Dress code required for interview. Interview required; sign up for interview when entering exhibits
\$ Project Books do not come to the fair!

### Special Awards Best Welding Exhibit - \$10 sponsored by Caleb & Megan Igo

• Members may exhibit up to 3 items per level

### Level 1: Arcs & Sparks

- Lot 1 An educational poster on Welding Terms
- Lot 2 An educational poster or display on the various auxiliary equipment used with welding power sources
- Lot 3 A drawn safety cartoon depicting unsafe welding practices
- Lot 4 An educational display board showing a variety of electrodes (6 or more) labeled according to the AWS classification system (may include electrical conductivity test list)
- Lot 5 An educational display of fillet welds vs. electrode welds
- Lot 6 Boot Scrapers (fixed with or without brushes or movable with or without brushes)
- Lot 7 Tools (Chipping Hammers, Jig)
- Lot 8 Christmas Tree Stand
- Lot 9 Post Driver
- Lot 10 Brackets with Hooks and Eyes
- Lot 11 Electrode Holder
- Lot 12 Pedestal (fixed or movable)
- Lot 13 Welding Table with Positioner (fixed or movable)
- Lot 14 Any other educational poster, display or weldment related to what you have learned in this project.

### CLASS 18 - WOODWORKING

🖖 4-H Dress code required for interview. Interview required, sign up for interview when entering exhibits Project Books do not come to the fair!

Best Woodworking Exhibit - \$40 sponsored by Standard Lumber Special Awards

Best Woodworking Exhibit - \$40 sponsored by 3 laridar a Lumber

Judges Choice in memory of John Maki - \$10 sponsored by Ben & Cassie Raffety

- To exhibit in this category, you must be currently enrolled in one skill level of the woodworking project.
- One item is allowed per lot number in skill level enrolled in.

### Unit 1: Measuring Up

Lot 1 Sandpaper block Lot 2 A rabbit puzzle Lot 4 A wood box Lot 3 A wood airplane Lot 5 A letter holder Lot 6 A picture frame

- Lot 7 Any other item made from other plans, books, or resources
- Lot 8 An educational display or poster showing anything related to the woodworking project (i.e. care of tools, wood types, safety, materials, techniques, etc.)

### Unit 2: Making the Cut

Lot 9 A tool box Lot 10 A bird house Lot 11 A sawhorse Lot 12 A wood whistle

Lot 13 A foot stool Lot 14 A display of wood types

Lot 15 Any other item made from other plans, books or resources

Lot 16 An educational display or poster showing anything related to the woodworking project (i.e. care of tools, wood types, safety, materials, techniques, etc.)

### Unit 3: Nailing it Together

Lot 18 A belt buckle Lot 17 A boomerang Lot 19 A simple puzzle Lot 20 A book shelf

Lot 21 Any other item made from other plans, books or resources

Lot 22 An educational display or poster showing anything related to the woodworking project (i.e. care of tools, wood types, safety, materials, techniques, etc.)

### Unit 4: Finishing Up

Lot 23 A wood vehicle Lot 24 A tabletop hockey game

Lot 25 A step stool or chair Lot 26 A toy dog

Lot 27 A door knocker

Lot 28 Any other item made from other plans, books or resources

Lot 29 An educational display or poster showing anything related to the woodworking project

(i.e. care of tools, wood types, safety, materials, techniques, etc.)

### Independent Study

Lot 30 Educational Display

Lot 31 Any other item

# Division III - Environmental and Natural Sciences CLASS 19 - OUTDOOR ADVENTURES

### Special Awards

Best Outdoor Adventures Exhibit - \$10 sponsored by Brad & Trudi Korpi

- To exhibit in this category, you must be currently enrolled in one skill level of the outdoor adventures project.
- Members may exhibit no more than 2 items per level

### Level 1: Hiking Trails

- Lot 1 Organize and pack a backpack with essential items for a day hike
- Lot 2 An educational display or poster on selecting the appropriate outdoor clothing
- Lot 3 A basic first aid kit you prepare for a day hike
- Lot 4 An educational poster on blister prevention and care
- Lot 5 An educational display or poster on the Leave No Trace principles
- Lot 6 An educational poster on good hiking trail etiquette
- Lot 7 An educational display or poster on how to correctly use a compass
- Lot 8 An educational display or poster on safety procedures and safe outdoor shelters during dangerous weather conditions
- Lot 9 An educational display on the observation/study of outdoor plants and animals
- Lot 10 Any other notebook or educational display related to what you have learned in this project

### Level 2: Camping Adventures

- Lot 11 An educational display or poster on organizing an over-night camping trip
- Lot 12 An educational display or poster on selecting personal gear for a camping trip
- Lot 13 An educational display or poster on group gear selection for backpacking for a base camping trip
- Lot 14 An educational display or poster for demonstrating safe camping tool use
- Lot 15 An educational display or poster on the different types of camping shelters
- Lot 16 An educational display of knots useful for camping
- Lot 17 An educational display on menu planning for a 3 day camping trip including the menu, food preparation supplies, the equipment and the cleanup techniques you will use.
- Lot 18 An educational display or poster on examining and purifying water
- Lot 19 Any other notebook or educational display related to what you have learned in this project.

### Level 3: Backpacking Expeditions

- Lot 20 An educational display or poster on planning an itinerary for a backpacking trip
- Lot 21 An educational display on selecting a backpack and personal gear for an overnight expedition
- Lot 22 An educational display on selecting a backpacking tent and/or ten directions for pitching, striking and caring for tents and/or create a tent repair kit
- Lot 23 An educational display or poster on non-tent backpacking shelters
- Lot 24 An educational display on menu planning for a 3 day backpacking trip including the menu, food requirements, food preparation supplies and equipment and clean-up techniques you will use.
- Lot 25 An educational display or poster adapting Leave No Trace principles to different biomes/environments
- Lot 26 Create a game to help everyone learn more about backpacking and the environment.
- Lot 27 Develop a personal conditioning program to get in shape for an extended backpacking trek
- Lot 28 An educational display or poster on the use of a topographic map, compass and using triangulation to find a location
- Lot 29 An educational display or poster on preparing for emergency procedures in remote areas and or backcountry first aid kit
- Lot 30 Any other notebook or educational display related to what you have learned in this project.



### CLASS 20 -SHOOTING SPORTS

♥ 4-H Dress code required for interview. Interview required, sign up for interview when entering exhibits ♥ Project manuals do not come to the fair

### **Archery**

Grand Champion Primitive, JR - Plaque sponsored by Knox Appraisal, Bill & Cathy Knox awarded to Rowdy Mattison

Reserve Champion Primitive, JR - \$5 sponsored by Beaverhead Archery Club awarded to Isaiah Hunter Grand Champion Barebow, JR - Plaque sponsored by Knox Appraisal, Bill & Cathy Knox awarded to Rowdy Mattison

Reserve Champion Barebow, JR - \$5 sponsored by Bob & Jeanne Gunderson awarded to Jakoley Stewart Grand Champion Barebow, SR - Plaque sponsored by Rip Cord Technology awarded to Brady Aldrich Reserve Champion Barebow, SR - \$5 sponsored by Helle Livestock awarded to Savannah Tart Grand Champion Bow Hunter, SS - Plaque sponsored by Beaverhead Archery Club awarded to Aidan Ferguson

Reserve Champion Bow Hunter, SS - \$5 sponsored by Bill & Judy Staudenmeyer awarded to Tessa Johnson

Grand Champion Bow Hunter, JR - Plaque sponsored by MD & Heidi Peterson awarded to

Katie Johnson

Reserve Champion Bow Hunter JR - \$5 sponsored by Prairie Home Inspection, James Hollifield awarded to Clancy Setzer

Grand Champion Bow Hunter, SR - Plaque sponsored by Prairie Home Inspection, James Hollifield

awarded to Dayton Stewart

Reserve Champion Bow Hunter, SR - \$5 sponsored by Eric & Starr vanDalen awarded to Dakota Stewart Grand Champion Unlimited, SS - Plaque sponsored by Knox Appraisal, Bill & Cathy Knox awarded to

Aidan Ferguson

Reserve Champion Unlimited, SS - \$5 sponsored by Prairie Home Inspection, James Hollifield

awarded to Tessa Johnson

Grand Champion Unlimited, JR - Plaque sponsored by Bill & Judy Staudenmeyer awarded to Katie Johnson Reserve Champion Unlimited, JR - \$5 sponsored by MD & Heidi Peterson awarded to Clancy Setzer Grand Champion Unlimited, SR - Plaque sponsored by Prairie Home Inspection, James Hollifield

awarded to Dayton Stewart

Reserve Champion Unlimited, SR - \$5 sponsored by Glory Be Rabbitry awarded to Dakota Stewart Grand Champion Olympic Recurve, SR - Plaque sponsored by Badger Archery awarded to John Weldon

### Most Improved

Most Improved Air Rifle Shooter - Plaque sponsored by Beaverhead Co. 4-H Shooting Sports Leaders awarded to Asher Burch

# Special Awards

### SHOOTING SPORTS (cont.)

### Air Pistol

Grand Champion Pistol, JR - Plaque sponsored by MD & Heidi Peterson awarded to Jakoley Stewart

### Air Rifle

Grand Champion Sporter Prone, SS - Plaque sponsored by SWMT Friends of NRA awarded to Rowen Bailey

Reserve Champion Sporter Prone, SS - \$5 sponsored by Beaverhead County 4-H Council awarded to Kiersten Bernard

Grand Champion Sporter Prone, JR - Plaque sponsored by SWMT Friends of NRA awarded to Kalen Martinell

Reserve Champion Sporter Prone, JR - \$5 sponsored by Beaverhead County 4-H Council awarded to Ty Wellman

Grand Champion Sporter Prone, SR - Plaque sponsored by Glory Be Rabbitry awarded to Taryn Martinell

Reserve Champion Sporter Prone, SR - \$5 sponsored by Beaverhead County 4-H Council awarded to Zane Wendt

Grand Champion Sporter 3-P, SS - Plaque sponsored by Frank Kluesner II awarded to

Kiersten Bernard

Reserve Champion Sporter 3-P, SS - \$5 sponsored by MD & Heidi Peterson awarded to Rowen Bailey Grand Champion Sporter 3-P, JR - Plaque sponsored by Bob & Jeanne Gunderson awarded to

Kalen Martinell

Reserve Champion Sporter 3-P, JR - \$5 sponsored by Glory Be Rabbitry awarded to Quirt Crafton Grand Champion Sporter 3-P, SR - Plaque sponsored by Bob & Diane Hutton awarded to

Taryn Martinell

Reserve Grand Champion Sporter 3-P, SR - \$5 sponsored by Frank Kluesner II awarded to

Zane Wendt

Grand Champion Sporter Standing, JR - Plaque sponsored by Helle Livestock awarded to

Kalen Martinell

Reserve Champion Sporter Standing, JR -\$5 sponsored by SWMT Friends of NRA awarded to Asher Burch

Grand Champion Sporter Standing, SR - Plaque sponsored by SWMT Friends of NRA awarded to Taryn Martinell

Reserve Champion Sporter Standing, SR - \$5 sponsored by Glory Be Rabbitry awarded to Zane Wendt Most Improved Air Rifle Shooter - Plaque sponsored by Beaverhead Co. 4-H Shooting Sports Leaders Asher Burch

### 4-H Building Exhibits:

Best Archery Display - \$10 sponsored by Fred & Susie Stradinger

Best Archery Notebook - \$10 sponsored by ★ Sponsor needed ★

Best Air Rifle Display - \$10 sponsored by Brad & Trudi Korpi

Best Air Rifle Notebook - \$10 sponsored by Brad & Trudi Korpi

Best Shotgun Display - \$10 sponsored by ★ Sponsor needed ★

Best Shotgun Notebook - \$10 sponsored by ★ Sponsor needed ★

### 4-H Building Exhibits:

Lot 1 Display & Interview

Lot 2 Notebook & Interview

Lot 3 Article & Interview

### CLASS 21 - SPORT FISHING

bigsim 4-H Dress code required for interview. Interview required, sign up for interview when entering exhibits

♥ Project manuals do not come to the fair

### Special Awards

Best Sport Fishing Exhibit in memory of Tony Schoonen - \$10 sponsored by Corey & Noelle Meier

### Unit 1: Take the Bait

- Lot 1 Picture poster showing what you have learned about sport fishing
- Lot 2 Display of lures and/or flies that you have made
- Lot 3 An educational display related to what you have learned about different types of fish
- Lot 4 An educational display related to what you have learned about fishing or angling
- Lot 5 Display of your fishing log or casting record
- Lot 6 Display of common fishing tackle equipment
- Lot 7 Display of basic fishing knots
- Lot 8 Display of 3 rigging systems
- Lot 9 Any educational display related to what you have learned in this project

### Unit 2: Reel in the Fun

- Lot 10 An educational display comparing the different types of casting techniques
- Lot 11 Display of lures and/or flies that you have made
- Lot 12 Display of your fishing log or casting record
- Lot 13 An educational display identifying the different parts of a fish
- Lot 14 An educational display of your favorite fish recipes
- Lot 15 Exhibit of your own hand-made fishing wallet
- Lot 16 Display of at least six intermediate fishing knots (i.e. trilene, surgeon's, uni-knot, world's fair knot, two fold open & blood knot).
- Lot 17 An educational display related to what you have learned about different types of fish
- Lot 18 Any educational display related to what you have learned in this project

### Unit 3: Cast Into the Future

- Lot 19 An educational display showing how you've introduced a friend to fishing
- Lot 20 An educational display showing the four different types of reels
- Lot 21 An educational display of artificial flies and lures you have made
- Lot 22 An educational display of the different sizes and types of hooks
- Lot 23 An educational display showing at least 8 kinds of aquatic insects
- Lot 24 An educational display about fishing habitats
- Lot 25 An educational display about fishing ethics
- Lot 26 A display of your fishing journal
- Lot 27 An educational display about the different kinds of fish found in Montana
- Lot 28 Any educational display related to what you have learned in this project

# Division IV - Family & Consumer Science CLASS 22 - BABYSITTING

 $\$  4-H Dress code required for interview. Interview required, sign up for interview when entering exhibits  $\$  Project manuals do not come to the fair

### Special Awards

Best Babysitting Exhibit - \$10 sponsored by Mike & Penny Raffety

- Lot 1 Babysitters Magic Bag
- Lot 2 Boo Boo Bunny
- Lot 3 First Aid Kit
- Lot 4 An educational display or poster about the Six Pillars of Character
- Lot 5 An educational display or poster about babysitting safety, fire safety, poisoning or choking
- Lot 6 An educational display or poster on First Aid
- Lot 7 An educational display or poster on the stages of child development
- Lot 8 An educational display or poster on nutrition or entertainment of children
- Lot 9 An educational display or poster about babysitting as a business
- Lot 10 Any other item related to the project

### CLASS 23 - FAMILY ADVENTURES

🔖 4-H Dress code required for interview. Interview required, sign up for interview when entering exhibits

### Special Awards

Best Family Adventure Exhibit - \$10 sponsored by Fred & Susie Stradinger

- Lot 1 Project notebook (may include project manual)
- Lot 2 Project Display
- Lot 3 Scrapbook/Photo Album
- Lot 4 Other, of choice

### CLASS 24 - SEWING & TEXTILES

- Interview required, sign up for interview when entering exhibits
- \$ Project manuals do not come to the fair
  - ♦ 4-H Dress code required for interview

Best Display, Overall - \$35 in memory of Ann Reynolds sponsored by Reynolds Family

Best Educational Display - \$10 sponsored by Mike & Penny Raffety

Best Knitted Exhibit - \$10 sponsored by Benson Ranch

Best Quilted Exhibit - \$10 sponsored by High Peaks Federal Credit Union

Reserve Quilted Exhibit - \$5 sponsored by Fred & Susie Stradinger

Best Quilted First Year Project - \$10 in memory of Esther Mooney sponsored by

Randy & Annie Rorabaugh and Mike & Peggy Coleman

Best Counted Cross Stitch Exhibit - \$10 gift certificate sponsored by The Gallery

Best Crocheted Exhibit - \$10 in memory of Elsie Laden, sponsored by Beaverhead 7-Up Ranch

Best Embroidery Exhibit - \$10 sponsored by George & Frances Schisler

Best First Year Sewing Award - Filled Sewing Basket sponsored by Matt & Jody Bowman

Best Outfit or Ensemble - \$10 sponsored by Brad & Trudi Korpi

Best Clothing Exhibit, SS - \$15 in memory of Ann Reynolds sponsored by Reynolds Family

Best Clothing Exhibit, JR - \$10 sponsored by George & Frances Schisler

Best Clothing Exhibit, SR - \$10 in memory of Elsie Laden, sponsored by Beaverhead 7-Up Ranch

Best Used Recycled Blue Jean Exhibit - \$10 sponsored by Angle & Mark Kambich

Best Used Recycled Blue Jean Craft - \$10 sponsored by Angie & Mark Kambich

Best Used Recycled Blue Jean Outfit - \$10 sponsored by Angie & Mark Kambich

Best Used Recycled Blue Jean Quilt - \$10 sponsored by Angie & Mark Kambich

### Style Review Held before the Fair

Style Revue Grand Champion, SS - Trophy sponsored by Beaverhead County 4-H Council

Style Revue Grand Champion, JR - Trophy sponsored by Beaverhead County 4-H Council

Style Revue Grand Champion, SR- Trophy sponsored by Beaverhead County 4-H Council

Style Revue Best Model - Trophy sponsored by Beaverhead County 4-H Council

Style Revue, Outstanding Garment Overall - \$10 sponsored by High Peaks Federal Credit Union

Style Revue, Best Garment, SS - \$10 sponsored by George & Frances Schisler

Style Revue, Best Garment, JR - \$10 sponsored by George & Frances Schisler

Style Revue, Best Garment, SR - \$10 sponsored by George & Frances Schisler

Style Revue, Best Quilted Exhibit - \$10 sponsored by Randy & Annie Rorabaugh

- Exhibitors may only enter projects that they have covered in their skill level sewing manuals or previous manuals.
- Serged items can be added after required exhibits are filled.
- Exhibit no more than four (4) items in each level. Only one exhibit per lot number, except Lots 45, 93, 126 & 128

### Maker's Guide / 4-H STEAM Clothing Level 1 - FUNdamentals / Sew Exciting Lv. 1

- Lot 1 Fringed woven placemat
- Lot 2 Apron

special Awards

- Lot 3 Oven mitt / potholder
- Lot 4 Holiday stocking
- Lot 5 Bean bag game / rice bag
- Lot 6 Game board
- Lot 7 Crayon roll
- Lot 8 Other roll pouch
- Lot 9 Book cover
- Lot 10 Pillow case with band
- Lot 11 Pillow
- Lot 12 Wallet

- Lot 13 Pajama pants
- Lot 14 T-shirt redesign
- Lot 15 Scissor case/sheath
- Lot 16 Pin cushion

Lot 17 Needle book

- Lot 18 Tote bag
- Lot 19 Zipper pouch
- Lot 20 Scrunchie
- Lot 21 Headband
- Lot 22 Fabric belt
- Lot 23 Color swatch color wheel
- Lot 24 Beach towel

4-H STE	AM Clothing Level 1 – FUNdamentals / Sew Exciting Lv. 1 (continued)
Lot 25	Display or exhibit related to sewing tools
Lot 26	Display of fabrics using primary, analogous, complementary and tertiary color schemes.
Lot 27	Display of fabrics illustrating intensity and value
Lot 28	Display related to fabric scavenger hunt, label fabrics by woven, knit and nonwoven and fiber content
Lot 29	Display related to sewing machine parts
Lot 30	Textile file with swatches of fabrics and fabric identification card
Lot 31	Fiber content experiment and results
Lot 32	Fiber zap (static electricity) experiment and results
Lot 33	Soak it up experiment and results
Lot 34	Natural or synthetic fiber experiment and results
Lot 35	Exhibit or sampler of seam finishes
Lot 36	Sample of five hand stitches
Lot 37	Refashioned clothing item
Lot 38	Consumer comparison display related to clothing or a sewing home decoration item
Lot 39	Display related to a community service project based on sewing
Lot 40	Travel kit, sewing kit, knitting kit, jewelry kit &/or walker kit
Lot 41	Travel bag
Lot 42	Laundry bag
Lot 43	Nine patch pillow
Lot 44	Sewing portfolio
Lot 45	Any other item or display not listed
4-H STE	AM Clothing Level 2 - Simply Sewing
Lot 46	Display related to stripes as a design feature
Lot 47	Display relat4ed to print fabrics and design features
Lot 48	Display of pressing tools with labels on uses
Lot 49	Handmade tailor's ham
Lot 50	Handmade sleeve board
Lot 51	Knit scarf from recycled fabrics
Lot 52	Textile file with swatches of fabric and fabric identification card
Lot 53	Burn test experiment and results
Lot 54	Chemical test experiment and results
Lot 55	Break it down environmental impact of textiles experiment and results
Lot 56	Detergent experiment comparison results
Lot 57	Holding it together experiment and results
Lot 58	Melting and color experiment and results
Lot 59	Seam finishes sampler
Lot 60	Display of darts, cuves and gathering
Lot 61	Sampler of sewn button holes and sewn on buttons
Lot 62	Sampler of hand sitches
Lot 63	Hand hemming techniques
Lot 64	Display related to types of interfacing, when and where to use
Lot 65	Sampler of lap zipper
Lot 66	Sampler of invisible zipper
Lot 67	Sampler of fly front zipper
Lot 68	Sampler of centered zipper
Lot 69	Sampler of exposed zipper
Lot 70	Sampler with at least two styles of pockets

4_H ST	EAM Clothing Level 2 - Simply Sewing (continued)			
Lot 71	Shirt made with set in sleeve			
Lot 72	Shirt sewn with ragian sleeve			
Lot 72	Shirt sewn with kimono sleeve			
Lot 74	Shirt sewn with dolman sleeve			
Lot 75	Item sewn with cuff and placket			
Lot 76	Item sewn with collar			
Lot 77	Item sewn with waistband			
Lot 78	Item sewn with waistband Item sewn with faced waistline			
Lot 89				
	Cost analysis of sewing project			
Lot 90	Cost comparison of sewing project.		ma of folia on in divided	
Lot 91	Patchwork pillow or any other sewing project that uses m by seam lines to allow for different fabric choices.	iore man one i	the of tabric or is divided	
Lot 92	Sewing portfolio			
Lot 93	Any other item not listed			
201 73	Any other trent not have			
4-H ST	EAM Clothing Level 3 - A Stitch Further			
Lot 94	Too large of a shirt resized to fit using serger			
Lot 95	Display related to pressing tools and uses			
Lot 96	Textile file with swatches of fabric and identification ca	ırd.		
Lot 97	Natural vs. synthetic experiment and results			
Lot 98	Detergent experiment homemade vs. commercial			
Lot 99	Display related to textile laundering	Independ	lent Study – Sewing	
Lot 100	Suitable swimsuit material experiment and results	Lot 127	Educational display	
Lot 101	Item sewn from swimsuit fabric	Lot 128	Any other construction	
Lot 102	Item sewn using interfacing		(up to 4 items in lot)	
Lot 103	Item sewn using lining		•	
Lot 104	Item sewn using wool			
Lot 105	Item sewn with velvet			
Lot 106	Item sewn with vinyl			
Lot 107	Item sewn with leather			
Lot 108	Item sewn from a fabric with repeating patterns			
Lot 109	Design comparison			
Lot 110	Recycled or refashions sewing project	Blue Jean F	Recycled Exhibit	
Lot 111	Project planning notebook or display	Lot 129 Blue	Jean, Quilting Exhibit	
Lot 112	Item made with French seams	Lot 130 Blue	Jean, Sewing Exhibit	
Lot 113	Item made with flat felled seams		Jean, Arts & Crafts Exhibit	
Lot 114	Item sewn using boning	Lot 132 Blue	Jean, Other	
Lot 115	Item sewn or sampler of a rolled hem			
Lot 116	Item sewn featuring an invisible zipper			
Lot 117	Item sewn with a tailored lapel			
Lot 118	Item sewn with a tailored sleeve and/or shoulder pads			
Lot 119	Sampler of button holes and buttons sewn (bound button hole)			
Lot 120	Item sewn using one or more couture techniques			
Lot 121	Display related to sewing community service project			
Lot 122	Sewing entrepreneur project			
Lot 123	Sewing business plan			
Lot 124	Display related to accessorizing outfits either handmade	e or purchased.		
Lot 125	Sewing Portfolio	-		
Lot 126	Any other item not listed			

#### CLASS 24 - SEWING & TEXTILES (cont.)

#### Ready to Wear, Level 1 Shopping in Style

Photo collage that illustrates your favorite trend with paragraph description Lot 150 Lot 151 Photo collage that illustrates a trend suited for your body type with paragraph description Lot 152 An educational poster or display about fads and or fashions thru the years Lot 153 An educational poster or display on cultural influences in clothing Lot 154 An educational poster or display on analyzing figure types Lot 155 An educational poster or display on color analysis and selection An educational poster or display on use of lines in clothing design Lot 156 Lot 157 An educational poster or display on fabric analysis and selection Lot 158 An educational poster or display on the influence of advertising Lot 159 An educational poster or display on financial management (cash, credit, layaway, CPW and/or sales) An educational poster or display on understanding clothing labels (fabric care, stain care, sorting, etc.) Lot 160 Lot 161 First aid kit for clothing and/or poster/display on clothing care and repair Lot 162 An educational poster or display on preparing for a fashion show

An educational poster or display on careers in the fashion industry

- Knitting Made Easy
- Lot K1 Beginning, may enter up to 3 different items

  Lot K2 Intermediate, may enter up to 3 different items

  Lot K3 Advanced, may enter up to 3 different items

Any other exhibited related to this project

#### Crochet

Lot 163

Lot 164

- Lot C1 Beginning, may enter up to 3 different items Lot C2 Advanced, may enter up to 3 different items
- Wool only one item each
- Lot W1 Superstarter, 60% wool content
- Lot W2 Junior, 60% wool content Lot W3 Senior, 60% wool content
- **Embroidery** (items should not be framed or matted to facilitate judge)
- Lot E1 Beginning, may enter up to 3 different items
- Lot E2 Intermediate, may enter up to 3 different items
- Lot E3 Advanced, may enter up to 3 different items

#### 4-H Make It With Wool Contest 4-H & Open

 $5" \times 5"$  swatch must be submitted by August 15 for testing

Name:	 	 
Address:		
-		

Entries due August 15. Please submit to:
Beaverhead County Fair
2 S. Pacific, #4
Dillon, MT 59725

#### CLASS 25 - QUILTING, PATCHWORK & APPLIQUÉ

#### Beginning - You Can Quilt

- Lot 1 An educational poster or display on basic quilting tools/supplies
- Lot 2 An educational poster or display using fabric swatches and color wheel for a quilt
- Lot 3 An educational poster or display on rotary cutter safety
- Lot 4 An educational poster or display showing the steps for sewing a quilt top
- Lot 5 An educational poster or display on the types of batting and the best use of each
- Lot 6 An educational poster or display on hand tying a quilt
- Lot 7 Potholder showing the binding technique from the project book
- Lot 8 A four patch quilt
- Lot 9 A rail fence quilt
- Lot 10 Any other poster, display or exhibit related to the project

#### Intermediate Quilting - Creative Corners

- Lot 11 Set of 4 placemats
- Lot 12 Autograph pillow
- Lot 13 Twin or double size quilt
- Lot 14 Wall hanging
- Lot 15 Table runner
- Lot 16 Baby or lap size quilt
- Lot 17 Queen or larger size quilt
- Lot 18 An educational poster or display showing the techniques of finishing a quilt
- Lot 19 Any other poster, display or exhibit related to the project

#### Advanced Quilting - Terrific Triangles

- Lot 20 Table runner
- Lot 21 Wall hanging
- Lot 22 Any size quilt
- Lot 23 Tote bag or purse
- Lot 24 Set of 2 pillow shams
- Lot 25 An educational display showing one of the challenges for the Terrific Triangles project level
- Lot 26 Any other poster, display or exhibit related to the project

#### Independent Study

Lot 27 Any educational display or exhibit within the Sewing and Textile - Quilting Project, Independent Study (up to 3 different items)

#### Division V - Plant Sciences

#### CLASS 26 - CROP SCIENCE

Threshed exhibits must be in 1 quart jars

♦ Two entries allowed per lot number

♦ Project manuals do not come to the fair

♥ No two identical entries

🕏 Previous year's crops may be shown if not shown before

🔖 Sheaves must be at least 3 inches and not more than 5 inches in diameter just below the heads, tied in three places.

Special Awards Best Crops Exhibit - \$10 sponsored by Benson Ranch

#### Wheat Project

Lot 1 Collection of stages of growth of wheat plants, mounted & in a notebook as outlined in project manual

#### Threshed Wheat:

Lot 2 Spring wheat, any soft variety Other: Lot 3 Spring wheat, any hard variety Lot 8 Notebook of records kept on your crop Lot 4 Winter wheat, any variety Lot 9 Educational display on some aspect of wheat production mounted & in a notebook as outline in project Lot 10 Other, not listed

Sheaf of Wheat:

Lot 5 Spring wheat, any soft variety Lot 6 Spring wheat, any hard variety

Lot 7 Winter wheat, any variety

#### Barley Project

Lot 11 Collection of stages of growth of barley plants, mounted & in a notebook as outlined in project manual

#### Threshed Barley:

Lot 12 Barley, any 2-row variety Other:

Lot 13 Barley, any 6-row variety Lot 16 Notebook of record kept on your crop

Lot 17 Educational display on some aspect of barley

production

Sheaf of Barley: Lot 18 Other, not listed

Lot 14 Barley, any 2-row variety

Lot 15 Barley, any 6-row variety

#### Practical Crop Production

#### Threshed crops: Display of other crops grown

Lot 19 Oats, any variety Lot 32 Potatoes Lot 20 Rye, any variety Lot 33 Sugar Beets Lot 21 Legumes Lot 34 Vegetables Lot 22 Corn Lot 35 Fruits or berries

Lot 36 Turf Lot 23 Other crop not listed

Sheaves: Other:

Lot 24 Oats, any variety Lot 37 Other crop not listed

Lot 25 Rye, any variety Lot 38 Notebook of records kept on your crop

Lot 26 Hay Lot 39 Educational display on some aspect of crop production

Lot 27 Other sheaf not listed Lot 40 Other, not listed

#### Forage:

Lot 28 Flakes of baled alfalfa

Lot 29 Flakes of baled hay, native grasses

Lot 30 Flakes of baled hay, other varieties

Lot 31 Other forage crop not listed

#### CLASS 27 - GARDENING

- Project manuals do not come to the fair
- 🕏 Exhibitors must use only flowers/vegetables grown in their own garden

### Special Awards

Champion Vegetable Exhibit - \$10 sponsored by George & Frances Schisler
Champion Fruit Exhibit - \$10 sponsored by George & Frances Schisler
Best Decorated Display of Vegetables - \$10 sponsored by Dr. Hunt & Dr. Wilson
Best Educational Gardening Display - \$10 sponsored by Mike & Penny Raffety
Flower Arrangements - \$10 sponsored by Rocky Mountain ATM's

- ♥ Two entries per lot number, for Lots 1-9
- ♥ Only one entry per lot number, for Lots 100 190
- Vegetables must be clean and displayed neatly on paper plates and slipped into plastic bags, if they fit. Exhibits will be judged for uniformity, variety characteristics, and freedom from disease, insects and injury, as well as knowledge of the member being interviewed
- Lot 1 Flowers Annual
- Lot 2 Flowers Perennial
- Lot 3 Flower Arrangements Line; Mass; Line-Mass
- Lot 4 Houseplants
- Lot 5 Dish Gardens (including cactus or succulent gardens)
- Lot 6 Container Vegetables
- Lot 7 Terrariums
- Lot 8 Landscape Projects
- Lot 9 Garden plan
- Lot 10 Garden tool display/safety
- Lot 11 Seed germination display
- Lot 12 Worm composting display
- Lot 13 Samples of preserved produce
- Lot 14 Hydroponic project
- Lot 15 Composting display
- Lot 16 Soil sampling and testing display
- Lot 17 Garden pest display
- Lot 18 Plant disease display
- Lot 19 Horticulture career display
- Lot 20 Preserved produce from your garden (canning, pickling, drying)
- Lot 21 Garden record (irrigation/rainfall, fertilization, etc.)
- Lot 22 Photos of vegetable garden from previous season
- Lot 23 Pollinator Display
- Lot 24 Integrated Pest Management display
- Lot 25 Beneficial insect display
- Lot 26 Any other item related to the project level

#### CLASS 27 - GARDENING (cont.)

Lot 100	Beans, dwarf horticulture, $\frac{1}{2}$ " stem (3)	Lot 145	Peas (3 pods)
Lot 101	Beans, green snap, $\frac{1}{2}$ " stem (3)	Lot 146	Peas, edible pods (3)
Lot 102	Beans, yellow wax, $\frac{1}{2}$ " stem (3)	Lot 147	Peppers, green (2)
Lot 103	Beans, pole, $\frac{1}{2}$ " stem (3)	Lot 148	Peppers, red (2)
Lot 104	Beans, purple, $\frac{1}{2}$ " stem (3)	Lot 149	Peppers, yellow (2)
Lot 105	Beets, $\frac{1}{2}$ " stem (3)	Lot 150	Peppers, bell (2)
Lot 106	Broccoli (1 head)	Lot 151	Potatoes (3)
Lot 107	Cabbage, flat (1 head)	Lot 152	Pumpkin (1)
Lot 108	Cabbage, pointed (1 head)	Lot 153	Pumpkin largest by weight
Lot 109	Cabbage, red (1 head)	Lot 154	Radishes (3)
Lot 110	Cabbage, round (1 head)	Lot 155	Rhubarb (3 stems)
Lot 111	Cabbage, largest by weight	Lot 156	Rutabagas (2)
Lot 112	Carrots, long, above 4" (3)	Lot 157	Spinach, 1 bunch with crown
Lot 113	Carrots, short 4" (3)	Lot 158	Squash, banana (1)
Lot 114	Cauliflower (1 head)	Lot 159	Squash, buttercup (1)
Lot 115	Celery (1 bunch with crown)	Lot 160	Squash, hubbard (1)
Lot 116	Corn, 3 ears (husks on)	Lot 161	Squash, summer yellow (1)
Lot 117	Cucumbers, pickling, under 4" (3)	Lot 162	Squash, zucchini or cocozella (1)
Lot 118	Cucumbers, pickling, 4 to 6" (3)	Lot 163	Squash, other not listed (1)
Lot 119	Cucumber, slicing, stem on (3)	Lot 164	Squash, largest by weight
Lot 120	Dill plant, with roots (3)	Lot 165	Swiss chard
Lot 121	Eggplant (1)	Lot 166	Tomatoes, green, with stem (3)
Lot 122	Garlic (2)	Lot 167	Tomatoes, ripe, no stem (3)
Lot 123	Gourd (1)	Lot 168	Tomatoes, cherry, green w/stem (3)
Lot 124	Gourd Mixture (3)	Lot 169	Tomatoes, cherry, ripe no stem (3)
Lot 125	Spearmint (1 bunch)	Lot 170	Tomatoes, pear (3)
Lot 126	Basil (1 bunch)	Lot 171	Turnips (3)
Lot 127	Sage (1 bunch)	Lot 172	Other leaf crops, not listed (1)
Lot 128	Tarragon (1 bunch)	Lot 173	Other root crops, not listed (1)
Lot 129	Chives (1 bunch)	Lot 174	Plate of Transparent apples (3)
Lot 130	Thyme (1 bunch)	Lot 175	Plate of Dutchess apples (3)
Lot 131	Lavender (1 bunch)	Lot 176	Red Barron Apples (3)
Lot 132	Oregano (1 bunch)	Lot 177	Plate of plums (3)
Lot 133	Rosemary (1 bunch)	Lot 178	Plate of Yellow Crabapples (3)
Lot 134	Other Herbs (1 bunch)	Lot 179	Plate of Red Crabapples (3)
Lot 135	Kohlrabi (2)	Lot 180	Plate of Whitney Crabapples (3)
Lot 136	Leeks (3)	Lot 181	Sour Cherries (12)
Lot 137	Lettuce, leaf bunch with crown (1)	Lot 182	Red Currants (12)
Lot 138	Lettuce, (1 head)	Lot 183	Strawberries (12)
Lot 139	Onions, green, 6" stem (3)	Lot 184	Raspberries (12)
Lot 140	Onions, red (3)	Lot 185	Gooseberries (12)
Lot 141	Onions, yellow (3)	Lot 186	Black Raspberries (12)
Lot 142	Onions, white (3)	Lot 187	Other fruit, not listed
Lot 143	Parsley (1 bunch with crown)	Lot 188	Other apples (3)
Lot 144	Parsnips (3)	Lot 189	Chokecherries (3)
	• • •	Lot 190	Decorated display of Vegetable
			, , ,

#### CLASS 28 - RANGE SCIENCE MANAGEMENT

🖖 4-H Dress code required for interview. Interview required, sign up for interview when entering exhibits

- All plant collections should be dry mounted, named & bound in notebook.
- All plants must be mounted on approximate size mounting as outlined in the project manual



Best Range Collection, JR. - \$10 sponsored by Kiwanis Club of Dillon

Best Range Collection, SR. - \$10 sponsored by Smith 6-5 Livestock

Best Range Award - \$10 sponsored by Beaverhead Conservation District

- Lot 1 Notebook containing 4-H Youth Range Manual, Worksheets & plant mounting as outlined in Unit 1
- Lot 2 Notebook containing 4-H Youth Range Manual, Worksheets & plant mountings as outlined in Unit 2
- Lot 3 Plant Collection as required in 4-H Youth Range Manual, Unit 2
- Lot 4 Notebook containing 4-H Youth Range Manual & Worksheets as outlined in Unit 3
- Lot 5 Plant Collection as required in 4-H Youth Range Manual, Unit 3
- Lot 6 Notebook containing 4-H Youth Range Manual & Worksheets as outlined in Unit 4
- Lot 7 Plant Collection as required in 4-H Youth Range Manual, Unit 4
- Lot 8 Notebook containing 4-H Youth Range Manual & Worksheets as outlined in Unit 5
- Lot 9 Plant Collection as required in 4-H Youth Range Manual, Unit 5
- Lot 10 A comparable self-determined Range Project approved by the County Agent
- Lot 11 Display of important native range plants and forage values
- Lot 12 Display of introduced grasses of range re-seeding
- Lot 13 Display or presentation that teaches about plant morphology.
- Lot 14 Display, presentation or video discussing the benefits of rangelands
- Lot 15 Show how to identify a rangeland plant using a key
- Lot 16 Display or presentation on the rangeland types of the U.S.
- Lot 17 Display, presentation or video on how climate impacts rangelands
- Lot 18 Any other educational exhibit related to this project

# Rangeland Plants Exhibit of Identification Contest

Check out the Exhibit on Thursday,
September 2<sup>nd</sup> and test your knowledge at the contest on Friday

Friday, September 3, 2021 🖈 1 pm - 5 pm

sponsored by Beaverhead Conservation District

Can you name the plants that inhabit our rangelands? They provide food and habitat for animals and protect our watersheds from soil erosion. Some even have medicinal uses!

Participants can compete for prizes in a plant identification contest, or just walk through

the exhibit to learn about the native plants and weedy invaders of rangelands.

★ Location TBA (near the sheep barn)

⋆ Open to All ages!

## Division VI - Communication and Expressive Arts CLASS 29 - COWBOY POETRY

#### Special Awards Best Cowboy Poetry - \$10 sponsored by Turner Ranch Properties

- To exhibit in this category, you must be currently enrolled in the 4-H Cowboy Poetry project. There is only one level in this project and it is self-paced. Project books and records are not to be exhibited or judged.
- Lot 1 Exhibit any 3 original poems consisting of at least one four-line stanza written by you during this current year
- Lot 2 A poster showing what you have learned about cowboy poetry
- Lot 3 Display of at least 3 original poems written by you during the current year
- Lot 4 An educational display related to what you have learned about rhyme schemes or meter
- Lot 5 An educational display about some of the classic cowboy poets
- Lot 6 An educational display about Western culture or history, especially about your local area
- Lot 7 Display of examples of cowboy poetry you have found in your local library
- Lot 8 A photo story of your participation in a cowboy poetry gathering
- Lot 9 A photo story showing you teaching others to write and recite their own original poetry
- Lot 10 Any educational display related to what you have learned in this project

#### CLASS 30 - LEATHERCRAFT

♦ Project manuals do not come to the fair

🔖 4-H Dress code required for interview. Interview required, sign up for interview when entering exhibits



Best Leather Exhibit - \$10 sponsored by Frecker's Saddlery

Best Individual Item in Leathercraft - \$10 sponsored by Fred & Susie Stradinger

Best 1st Year Project, Unit 1 - \$10 sponsored by Bob & Diane Hutton

Best 1st Year, Unit 8 - \$10 sponsored by Gerri Coon

Best Leathercraft Educational Display - \$10 sponsored by Mike & Penny Raffety

Units 1 & 2: enter an exhibit board which contains the 3 samples and 2 other articles as listed in project manual. Exhibit board should be an appropriate size, preferable pegboard to which you attach the required articles.
All other Lots are one article or set entered under the appropriate heading.

#### Unit 1 (Introduction to Leathercraft & Creative Stamping, Blue Cover)

- 1a One article or one set of articles on flat leather no lacing or stitching
- 1b Article with at least 2 pieces sewn together with lace using whip or running stitch
- 1c Article with at least 2 pieces sewn together with cord stitching
- 1d Any other educational display related to what you have learned in this project

#### Unit 2 (Beginning Leather, Green Cover)

- 2a Sample 1 showing use of swivel knife & camouflage tool
  - Sample 2 showing steps shown in sample 1 as well as use of pear shader, beveler & veiner
  - Sample 3 showing steps shown in samples 1 & 2 as well as use of the seeder, backgrounder & decorative cuts.
- 2b Article 1 tooled and laced with double loop stitch
- 2c Article 2 any other completed & laced article
- 2d Any other educational display related to what you have learned in this project

#### CLASS 30 - LEATHERCRAFT (cont.)

#### Unit 3 (Intermediate Leather Carving)

One completed article or set with carved conventional design. The article or set must also include at least one of the major skills listed below:

3a Inverted carving3b Beginning carving3c Lining3d Molding & Shading

3e Hand stitching

#### Unit 4 (Advanced Leather Carving)

Any article or set other than a picture, demonstrating advanced carving skills. The decorative design can be either conventional or realistic. Beginning dyeing & staining according to unit 3 are acceptable but color shading & solid color dyeing will not be permitted.

4a Figure carving - other than a picture

4b Filigree

4c Embossing

#### Unit 5 (Color & Shading)

One completed article or matching set other than a picture which demonstrates advanced carving skills and which is colored by solid color dyeing, block dyeing or shade dyeing. The design can be either conventional or realistic.

5a Dyeing and Shading - other than a mounted or framed picture

#### Unit 6 (Pictorial Carving)

One framed or mounted, carved leather picture (scene or portrait) or a matching set. The article may be left natural color, or it may be stained or colored according to any of the methods taught in previous units.

6a Leather picture framed

6b Leather picture mounted

6c Other

#### Unit 7 (Making & Rebuilding Saddles)

One completed saddle. The leather may be either tooled or untooled and may be finished in any suitable fashion.

7a Saddle - from kit

7b Saddle - from scratch

7c Saddle - rebuilt

#### Unit 8 (Creative Stamping)

Members may enroll in this unit without having any previous leathercraft experience. Tool two or more articles or a matching set using creative stamping. You may color and/or dye your articles if you wish.

8a 1<sup>st</sup> Year Creative Stamping

8b Creative Stamping

8c One completed article or matching set

#### Unit 9 (Constructing, Braiding & Sculpting Untooled Leather)

Members may enroll in this unit without having any previous leathercraft experience. This unit allows definite possibilities for abstract design with leather. One article or matching set using non-tooled (minimal tooling required for effect is acceptable) and non-sewn leatherworking techniques.

9a Expanded Leather

9b Braided Leather

9c Leather Sculpture

9d Collage and other Art forms

#### Unit 10 (Sewing Leather)

Members may enroll in this unit without having any previous leathercraft experience. One or more completed articles or garments made by sewing leather.

10a Sewn Leather Article (clothing, bags, etc.)

#### CLASS 31 - PHOTOGRAPHY

\$ 4-H Dress code required for interview. Interview required, sign up for interview when entering exhibits
\$ Project manuals do not come to the fair



Best Photography, Beginning - \$10 sponsored by Beaverhead Home Center
Best Photography, Intermediate - \$10 sponsored by George & Frances Schisler
Best Photography, Advanced - \$10 sponsored by Dillon Tribune

These three awards are determined by how many years you have been in the photography project

Fun with Photography - \$10 sponsored by Mike & Penny Raffety

This award will be given to the project member showing the most use of creativity, imagination and fun with their camera! All lots are considered for the Fun with Photography Award.

#### Judge's Choice Photo Display - \$20 in memory of Kezia Decker sponsored by Yvonne Phillips

- Mount photo displays on white (no colors) poster board, foam core or mat board.
- Simple computer generated titles and captions are recommended.
- Double sided tape strips are suggested as they won't wrinkle photos or captions.
- Members may stay in a unit for more than one year.
- Stickers, decorative writing, creative memories style displays are not allowed.
- Because of limited display area, please display photos on a display board appropriate to the size and number of photos.
- Do not crop photos for fair displays.
- Do not number photos.

#### Level 1 - Focus on Photography

Blk/Wh	Colore	ed
1B	1 <i>C</i>	Same subject – one landscape view; one portrait view, mounted on same board.
2B	2 <i>C</i>	Same subject - closer to and farther away distances, mounted on same board.
3B	3 <i>C</i>	Same scene – photos taken in 2 hour intervals over 12 hours capturing light changes, mounted on same board.
4B	4 <i>C</i>	Same scene – photo examples of weather changing light conditions, mounted on same board.
5B	5 <i>C</i>	Shadow photos, mounted on same board
6B	6 <i>C</i>	Examples of front, back, side and top lighting photos, mounted on same board.
7B	7 <i>C</i>	Three best flash pictures, mounted on same board.
8B	8 <i>C</i>	Examples of background and framing pictures.
9B	9C	Three best focal point/uncluttered background pictures, mounted on same board.
10B	10 <i>C</i>	Examples of photos taken from different points of view, mounted on same board.
11B	11 <i>C</i>	Special effect photo
12B	12 <i>C</i>	Photo story - 3 to 5 photos on same board.
13B	13 <i>C</i>	Five to seven of your best pictures mounted on same board.
14B	14 <i>C</i>	Your photo journal in a three-ring binder with labeled pages/photos.
15B	15 <i>C</i>	A family photo tree
16B	16 <i>C</i>	Architecture photo
17B	17 <i>C</i>	Any other item/display related to this project.

#### Level 2 - Controlling the Image

• The following lots (18-36) are separate lots and should be mounted on separate boards.

Blk/Wh	Colore	d d
18B	18 <i>C</i>	Series of photos taken with different aperture settings and/or different shutter speeds.
19B	19 <i>C</i>	Examples of photos taken in natural low light.
20B	20 <i>C</i>	Examples of photos that illustrate "hard light" and "soft light" feelings/moods.
21B	21 <i>C</i>	Silhouette photos using strong backlighting.
22B	22 <i>C</i>	Flash technique photos (see page 30 of your project manual)
23B	23 <i>C</i>	Three photos from different distances that uses the Rule of Thirds.
24B	24 <i>C</i>	Architecture photo

#### CLASS 31 - PHOTOGRAPHY (cont.)

#### Level 2 - Controlling the Image cont.

25B	25 <i>C</i>	Three photos showing the Rule of Thirds, the Golden Triangle and the Golden
		Rectangle design principles.
26B	26 <i>C</i>	Three to five photos that represent different viewpoints of one subject
27B	27 <i>C</i>	Photo that shows good use of positive and negative space
28B	28 <i>C</i>	Three or four of your best candid photos
29B	29 <i>C</i>	Examples of action photos using shutter speeds
30B	30 <i>C</i>	Examples of photos using panning techniques
31B	31 <i>C</i>	Examples of bits and pieces close-ups
32B	32 <i>C</i>	Panorama photo
33B	33 <i>C</i>	Five to seven of your best pictures
34B	34 <i>C</i>	Your photo journal in a 3-ring binder with labels.
35B	35 <i>C</i>	Architecture photo
36B	36 <i>C</i>	Any other item/display related to this project

#### Level 3 - Mastering Photography

• The following lots (37-55) a	re separate lots and should be	mounted on separate boards.

37B	37 <i>C</i>	Three or four pictures of same subject taken with a different lens
38B	38 <i>C</i>	Three special effects photos created with filters or infrared film
39B	39 <i>C</i>	Three photos in bright light using a light meter – include one overexposed photo and one with an underexposed background.
40B	40 <i>C</i>	Two dramatic photos using added light sources
41B	41 <i>C</i>	Three or four dramatic photos - no flash - using natural/artificial light for effect
42B	42 <i>C</i>	Two photos using reflection techniques
43B	43 <i>C</i>	Four photos using viewpoints framing and lines as listed on page 34-36 of your manual
44B	44 <i>C</i>	Four photos that break rules of composition
45B	45 <i>C</i>	Three to four still-life photos using different arrangements and techniques
46B	46 <i>C</i>	Two formal portraits and two informal portraits of subject
47B	47 <i>C</i>	Four photos – one each showing symmetry or asymmetry; pattern or texture; shape or form; and visual rhythms
48 <i>C</i>	48 <i>C</i>	Three photos that illustrate monochromatic, contrasting and complementary color techniques
49B	49 <i>C</i>	Three to five photos that highlight "details" in subject matter
50B	50 <i>C</i>	Display photos that could be part of a brochure
51B	51 <i>C</i>	Display photos taken with advanced or specialized equipment
52B	52 <i>C</i>	Five to seven of your best pictures
53B	53 <i>C</i>	Your photo journal in a 3-ring binder with labels
54B	54 <i>C</i>	Architecture photo
55B	55 <i>C</i>	Any other item/display related to this project

Level 4 -	· Videography	Photography Independent Study		
Lot 56	Short 1-2 minute film	Lot 65	Publicity related display	
La+ 57	Lana 5 minuta film	1 0+ 66	Pontroiture related display	

Lot 57	Long 5 minute film	Lot 66	Portraiture related display
Lot 58	Public Service Announcement	Lot 67	Any other item/display related to this
Lot 59	Storyboard and/or script for		project
	film production		
Lot 60	Podcast of video created		
Lot 61	Research on topic for film creation		
Lot 62	Filmed interviews on specific topic		
Lot 63	Documentary film		
Lot 64	Any other item/display related to th	is project	

#### CLASS 32 - VISUAL ARTS/ARTS & CRAFTS

Project manuals do not come to the fair

🔖 4-H Dress code required for interview. 🛮 Interview required, sign up for interview when entering exhibits



Best Arts & Craft Exhibit, Beginner - \$10 sponsored by Barry Briggs Construction Best Arts & Craft Exhibit, Intermediate - \$10 sponsored by George & Fran Schisler Best Arts & Craft Exhibit, Advanced - \$10 sponsored by Grose Construction Arts & Crafts Special Collection Award - \$10 sponsored by Dillon Tribune

- Crafts will be judged on neatness, cleanliness, finished edges, seams, uniformity, color coordination, construction, evenness, arrangement originality and interview judging, as well as any other requirements listed with the individual craft.
- Crafters are limited to 6 entries only, up to 2 in each lot number.

County Arts	& Crafts:		
Lot 1 (a,b,c)	Basket Arran	<b>gements</b> (No longer than 12 inches diameter bask	et)
Lot 2 (a,b,c)	Beadwork		
Lot 3 (a,b,c)	Centerpieces		
Lot 4 (a,b,c)	Ceramics	Beginner = glazed &/or stained	
		Intermediate = two toned glazed &/or antique st Advanced = chalked or crafter's choice	ained 「
Lot 5 (a,b,c)	Craft Picture	s	Please indicate:
Lot 6 (a,b,c)	Decorated Cl	othing	(a) = beginner, 1 <sup>st</sup> year
Lot 7 (a,b,c)	Dolls		(b) = intermediate, $2^{nd}$ year
Lot 8 (a,b,c)	Drawings, Per	ncil	(c) = advanced, 3rd year & above
Lot 9 (a,b,c)	Drawings, Per	ı	
Lot 10 (a,b,c)	Dry Flower A	rrangement	
Lot 11 (a,b,c)	Holiday Deco	rations (suggested two different ornaments or de	corations)
Lot 12 (a,b,c)	Jewelry		

Lot 13 (a,b,c) Magnets

Lot 14 (a,b,c) Mosaics

Lot 15 (a,b,c) Paintings, Acrylic

Lot 16 (a,b,c) Paintings, Oils

Lot 17 (a,b,c) Paintings, Pastels

Lot 18 (a,b,c) Paintings, Watercolor

Lot 19 (a,b,c) Plastic Craft Beginner - Kleenex box &/or item using a tent & overcast stitches

Intermediate - trinket box or item using at least 4 different stitches

Advanced - animal or item using intricate design varying in shapes & stitches\

Lot 20 (a,b,c) Rubber Stamping

Lot 21 (a,b,c) Stained Glass

Lot 22 (a,b,c) Stenciling

Lot 23 (a,b,c) Sculpture

Lot 24 (a,b,c) Wall Hangings

Lot 25 (a,b,c) Wood

Lot 26 (a,b,c) Wreath

Lot 27 (a,b,c) Craft Not Listed

#### CLASS 32 - VISUAL ARTS/ARTS & CRAFTS (cont.)

#### Visual Arts - Palette of Fun:

#### Unit 1 - Cutting and Pasting

Lot 71 (a,b,c) Paper and Milk glue

Lot 72 (a,b,c) Puzzle piece art

Lot 73 (a,b,c) Scissor snipping

Lot 74 (a,b,c) Pop-ups

Lot 75 (a,b,c) Accordion style book

#### Unit 2 - Drawing

Lot 76 (a,b,c) Murals

Lot 77 (a,b,c) Shadow scenes

Lot 78 (a,b,c) Ordinary to Extraordinary

Lot 79 (a,b,c) Machine design

Lot 80 (a,b,c) Animated story

#### Unit 3 - Painting

Lot 81 (a,b,c) Musical fingers

Lot 82 (a,b,c) Color wheel

Lot 83 (a,b,c) Different tools as brushes

Lot 84 (a,b,c) Marbling swirls

Lot 85 (a,b,c) Museums - exploring original works of art

#### Unit 4 - Sculpting

Lot 86 (a,b,c) Sculptures from modeling materials

Lot 87 (a,b,c) Pots from modeling materials

Lot 88 (a,b,c) Paper Mache item

Lot 89 (a,b,c) Malleability display

Lot 90 (a,b,c) Create a piece of jewelry

#### Visual Art - Not Listed

Lot 106 (a,b,c) Other

#### Please indicate:

(a) = beginner,  $1^{st}$  year

(b) = intermediate,  $2^{nd}$  year

(c) = advanced,  $3^{rd}$  year & above

#### Unit 5 - Printing

Lot 91 (a,b,c) Body stamping art

Lot 92 (a,b,c) Sponge art

Lot 93 (a,b,c) Food stamping art

Lot 94 (a,b,c) Stencil fun

Lot 95 (a,b,c) Block prints

Lot 96 (a,b,c) Silk screen item

#### Unit 6 - Fiber

Lot 97 (a,b,c) Handmade paper

Lot 98 (a,b,c) Batik

Lot 99 (a,b,c) Nine-patch quilt square

Lot 100 (a,b,c) A woven item

Lot 101 (a,b,c) An interlaced woven item

#### Unit 7 - 3-D Construction

Lot 102 (a,b,c) Balloon train

Lot 103 (a,b,c) Now and later portraits

Lot 104 (a,b,c) Parade float representing MT

Lot 105 (a,b,c) 3-D window view

#### CLASS 32 - VISUAL ARTS/ARTS & CRAFTS (cont.)

#### Visual Arts - Drawing, Fiber & Sculpture (Sketchbook Crossroads)

#### Unit 1 - Drawing

Lot 107 (a,b,c) Contour drawings

Lot 108 (a,b,c) Value scale

Lot 109 (a,b,c) Value and shadow technique

Lot 110 (a,b,c) One-point and two-point perspectives

Lot 111 (a,b,c) Different shape, size, paper drawings

Lot 112 (a,b,c) Colored pencils/blending colors

Lot 113 (a,b,c) Pen and ink

Lot 114 (a,b,c) Calligraphy

Lot 115 (a,b,c) Cartooning

Lot 116 (a,b,c) Sketchbook/binder used in conjunction with manual

#### Unit 2 - Fiber Arts

Lot 117 (a,b,c) Felt wool and/or felted wool artwork

Lot 118 (a,b,c) Cotton linter and/or recycled paper casts or shapes

Lot 119 (a,b,c) Batik (dye & wax) artwork

Lot 120 (a,b,c) Lap loom weaving

Lot 121 (a,b,c) Inkle loom waving (heddles)

Lot 122 (a,b,c) Natural dye collection

Lot 123 (a,b,c) Article made with dyed fabric or yarn

Lot 124 (a,b,c) Seminole style patchwork

Lot 125 (a.b.c) Sketchbook/binder used in conjunction with manual

#### Unit 3 - Sculpting

Lot 126 (a,b,c) Clay functional container

Lot 127 (a,b,c) Clay, polymer clay or paper mache' bust

Lot 128 (a,b,c) Masks

Lot 129 (a,b,c) Nevelson technique sculpture

Lot 130 (a,b,c) Relief sculpture

Lot 121 (a,b,c) Freestanding wire sculpture (floral sculpting)

Lot 122 (a,b,c) Plaster of Paris (carving

Lot 123 (a,b,c) Balanced mobile

Lot 124 (a,b,c) Sketchbook/binder used in conjunction with manual

#### Drawing, Fiber, Sculpture - Not Listed

Lot 125 (a,b,c) Other

#### CLASS 32 - VISUAL ARTS/ARTS & CRAFTS (cont.)

#### Visual Arts - Painting, Printing, Graphics (Portfolio Pathways)

Lot 126 (a,b,c) Self-constructed Portfolio containing the portfolio entries suggested for each unit in your

#### Unit 1 - Painting

Lot 127 (a,b,c) Acrylics

Lot 128 (a,b,c) Watercolors

Lot 129 (a,b,c) Abstracts

Lot 130 (a,b,c) Sand Paintings

Lot 131 (a,b,c) Self-Portrait Paintings

Lot 132 (a,b,c) Human Action Paintings

Lot 133 (a,b,c) Oil Paintings (using impasto/scumbling techniques)

Lot 134 (a,b,c) Perspective Oil Paintings

Lot 135 (a,b,c) Encaustics

#### Unit 2 - Printing

Lot 136 (a,b,c) Intaglio Collagraph Prints

Lot 137 (a,b,c) Sun Prints (blueprint paper)

Lot 138 (a,b,c) Dry Point Etching )Plexiglas) Prints

Lot 139 (a,b,c) Wax Resist Prints

Lot 140 (a,b,c) Tire/Wood Stamp Prints

Lot 141 (a,b,c) Relief Block (Linoleum) Prints

Lot 142 (a,b,c) Photographic Value Prints

Lot 143 (a,b,c) Monoprints

#### Unit 3 - Graphic Design

Lot 144 (a,b,c) Positive vs. Negative Design

Lot 145 (a,b,c) Designing with Color

Lot 146 (a,b,c) Typography Designs

Lot 147 (a,b,c) Software created self-portrait

Lot 148 (a,b,c) Redesigned advertisements

Lot 149 (a,b,c) Computer Drawn Designs

Lot 150 (a,b,c) Designed CD/DVD label, cover & booklet

Lot 151 (a,b,c) Optical Illusions

#### Painting, Printing, Graphics - Not Listed

Lot 152 (a,b,c) Other

#### CLASS 33 - COUNTY SCRAPBOOKS

♥ No Interviews Required!



Most Comprehensive Scrapbook - \$10 sponsored by Dillon Tribune Most Appealing Scrapbook - \$10 sponsored by Marilyn Benson

Lot 1	С	lub Scrap	book (onl	y current	year submitted)
-------	---	-----------	-----------	-----------	-----------------

Lot 2 Scrapbook, related to an activity - Health, Safety, Citizenship, Recreation, Conservation

Lot 3 Individual Scrapbook - Personal (not related to an activity)

## BEAVERHEAD COUNTY FAIR BREAKAWAY TEAM ROPING

DILLON, MT – HARRY ANDRUS ARENA


## FRIDAY, SEPTEMBER 3<sup>rd</sup> — 8:00 A.M. (ENTRIES OPEN AT 7:00 A.M. IN COWBOY BOOTH)

- 2 person team—both headers
- 1 loop per person
- Person in header's box must rope first
- Person in heeler's box must rope second
- 1st loop must stay on calf until 2nd loop catches and breakaway flag clears horn and time stops
- No dallying
- Both loops must pass over calf's head then catch as catch can
- Person in heeler's box must have flag and breakaway string on their rope prior to run (string and flag provided)
- Enter 3 times (\$15/person or \$30/team)
- Must enter with different partners—no switching sides
- Time starts with electric eye barrier—10 second penalty for broken barrier
- Three calf average—progressive after one
- Rules will be explained and questions answered prior to event

#### FOR MORE INFORMATION OR TO PRE-ENTER CONTACT:

PETE HANSEN 406.865.0521

#### **CASH ONLY**



#### CLASS 35 - FOODS & NUTRITION

♦ Project manuals do not come to the fair

🖖 4-H Dress code required for interview. Interview required, sign up for interview when entering exhibits

# Special Awards

Best Food Exhibit, SR - \$10 sponsored by George & Frances Schisler

Best Food Exhibit, JR - \$10 sponsored by Kiwanis Club

Best Food Exhibit, SS - \$10 sponsored by Beaverhead 7-Up Ranch

Best Baked Food, All Classes - \$10 sponsored by Jerry & Tammy Meine

Best Baked Wheat Exhibit, All Classes - \$10 sponsored by Jerry & Tammy Meine

Best Baked Quick Bread - \$10 sponsored by Fred & Susie Stradinger

Best Yeast Exhibit, SS - \$10 sponsored by George & Frances Schisler

Best Yeast Exhibit, JR - \$10 sponsored by Nancy Johnson

Best Yeast Exhibit, SR - \$10 sponsored by Fred & Susie Stradinger

Best Baked Honey Exhibit - 5 lb. Honey sponsored by Beaverhead Honey Company

Best Candy - \$10 sponsored by Brad & Trudi Korpi

Best Refrigerated Foods - \$10 sponsored by State Farm Insurance

Busy Baker (5 awards) - \$5 each sponsored by Judy Brown

Best Non-Foods Exhibit - \$10 sponsored by George & Frances Schisler

- \* Members must be enrolled in a food project to enter and will enter under the specific project in which they are enrolled. On your entry blank, indicate which project.
- ★ Members are required to enter at least two items: 1) one exhibit must be a food entry from their project manual 2) one exhibit may be an educational display, notebook or food entry of choice.
- ★ A recipe must accompany each food exhibit entries from project book must have the recipe from the project manual. If no recipe present, you will be dropped down a ribbon color and not eligible for any Special Awards. Only two exhibits per lot number each entry must be of a different variety. No identical entries are permitted. The quantities needed for the entry are listed after the lot number. All food exhibits must be on a paper plate and must be in a plastic bag, except canned, frozen or refrigerated items as needed.
- \* All canned foods must have been prepared by the exhibitor since last year's fair. No jars will be opened for tasting. Fruits and vegetables must be canned in canning jars, identified as standard. Jams & jellies must be canned in small glasses. Each entry shall be properly labeled with the name of the food contained, method of preserving (water bath or pressure cooker), and recipe. On jar for each exhibit, except Lot 211, which will have three different meats, three different fruits, three different vegetables, or one of each.

#### PROJECT MANUAL:

Α	Cooking 101	G	Beginning Baking 1
В	Cooking 201	Н	Baking 2
С	Cooking 301	I	Baking 3
D	Cooking 401	J	Baking 4
Ε	Party Planner	K	Independent Study
F	Cake Decorating		

#### CLASS 35 - FOODS & NUTRITION (cont.)

#### FOOD ITEMS:

Mud	ffins	&	Biscuits
MILL	1 11112	Œ	DISCUITS

- Lot 1 Plain muffins, 4
- Lot 2 Fruit muffins, 4
- Lot 3 Other muffins, not listed, 4
- Lot 4 Baking powder biscuits, 4
- Lot 5 Scones, 2

#### Cookies & Brownies

- Lot 6 Sugar cookies, rolled or pressed, 6
- Lot 7 Plain rolled cookies, 6
- Lot 8 Decorated cookies, 6
- Lot 9 Snicker doodle cookies, 6
- Lot 10 Chocolate chip cookies, 6
- Lot 11 Peanut butter cookies, 6
- Lot 12 Oatmeal drop cookies, 6
- Lot 13 Chocolate drop cookies, 6
- Lot 14 Other drop cookies, 6
- Lot 15 Ice box cookies, 6
- Lot 16 Filled cookies, 6
- Lot 17 No bake cookies, 6
- Lot 18 No bake bars, 6
- Lot 19 Fruit bars, 6
- Lot 20 Bar cookies, other than fruit, 6
- Lot 21 Cake brownies, 6
- Lot 22 Chewy brownies, 6
- Lot 23 Shaped & filled cookies, 6
- Lot 24 Other cookies or bars

#### Pies

- Lot 26 Single crust fruit pie
- Lot 27 Double crust fruit pie
- Lot 28 Lattice crust fruit pie
- Lot 29 Single crust cream pie
- Lot 30 Peach dumplings, 2
- Lot 31 Single crust custard pie (pumpkin, pecan)
- Lot 32 One quiche
- Lot 33 Turnovers or Empanadas, 2
- Lot 34 Baked Pie Crust Shell
- Lot 35 Whole Wheat Pie Crust Shell
- Lot 36 Graham Cracker Pie Shell (baked or unbaked)
- Lot 37 Fresh Strawberry (& other fruit) Pie
- Lot 38 Tarts, 4

#### Ice Cream

- Lot 39 Ice Cream in a Bag
- Lot 40 No Cook Ice Cream
- Lot 41 Cooked Custard Ice Cream

#### Whole Grain

- Lot 42 Grits
- Lot 43 Bulgur Dish
- Lot 44 Couscous Dish

#### Quick Breads & Puddings

- Lot 45 Loaf fruit or nut bread
- Lot 46 Loaf vegetable bread
- Lot 47 Coffee bread
- Lot 48 Coffeecake, fruit jumble or crisp, (1) 8x8 pan
- Lot 49 Cornbread from scratch, one (1) 8x8 pan
- Lot 50 Chocolate Pudding, 3 individual cups
- Lot 51 Cream puffs, unfilled, 3
- Lot 52 Gingerbread
- Lot 53 Rice pudding, 3 individual cups
- Lot 54 Vanilla Pudding, 3 individual cups
- Lot 55 Custard, 3 custard cups
- Lot 56 Crème Brulee, 3 cups
- Lot 57 Flan, 1 pan

#### **Yeast Breads**

- Lot 58 Dinner rolls or buns, 4
- Lot 59 Fancy dinner rolls, 4
- Lot 60 Cinnamon rolls or twists, 4
- Lot 61 Fancy frosted rolls, 4
- Lot 62 Refrigerator rolls
- Lot 63 Loaf, white bread
- Lot 64 Loaf, whole wheat bread
- Lot 65 Loaf, rolls or crust, bread machine recipe
- Lot 66 Loaf, other (French, Dakota, etc.)
- Lot 67 Loaf, braided bread
- Lot 68 Loaf shaped bread (bear, lion, owl, etc. shapes)
- Lot 69 Swedish tearing
- Lot 70 Pretzels, 4
- Lot 71 Breadsticks, 4
- Lot 72 Raised doughnuts, un-sugared, 4
- Lot 73 Plain doughnuts, un-sugared, 4
- Lot 74 Small pizza with crust from scratch, 1
- Lot 75 Microwave casserole bread (batterbread)
- Lot 76 Pizza (using basic bread recipe)
- Lot 77 Pitas, 2
- Lot 78 Chapatti/Roti, loaf
- Lot 79 Focaccia, loaf
- Lot 80 Rye Bread, loaf
- Lot 81 Oatmeal Bread, loaf
- Lot 82 English Muffins, 4
- Lot 83 Other Yeast exhibit

#### Candy

- Lot 84 Peanut Butter Kisses, 6 pcs
- Lot 85 Classic Fudge, 6 pcs
- Lot 86 Microwave Marshmallow Fudge, 6 pcs
- Lot 87 Caramels, 6 pcs
- Lot 88 Toffee, small plate
- Lot 89 Peanut Brittle, small plate
- Lot 90 Other Candy, not listed

#### Lot 91 Cupcakes, 4 Lot 137 Applesauce from scratch, 1 cup Lot 92 Decorated cupcakes, 4 Lot 138 Fruit salad, 1 cup Lot 93 Plain butter cake (layer, loaf, sheet) Lot 139 Vegetable/Green salad, 1 cup/1 small salad Lot 94 Unfrosted chiffon cake Lot 140 Vegetable Dish Lot 141 Salsa, 1 cup Lot 95 One sponge or angel food cake Lot 96 Lot 142 Fruit compote, 1 cup One layer unfrosted cake Lot 97 One 8x8 cake from scratch Lot 143 Fruit topping, 1 cup Lot 98 One 8x8 funny cake Lot 144 Cheese Ball, 1 Lot 145 Macaroni & Cheese from scratch, 1 cup Lot 99 One 9x9 snack cake Lot 100 Frosted white cake Lot 146 Other side dish, not listed Lot 101 Frosted chocolate cake Lot 147 Deviled Eggs, 6 Lot 102 Decorated cake (can be from mix) Lot 148 Veggy Kabobs, 2 (from foods project, not cake decorating project) Lot 103 Fruit cake Lot 149 Pasta Salad, 1 cup Lot 104 Cheesecake Lot 150 Coleslaw, 1 cup Lot 105 Other cake, not listed Lot 151 Potato Salad, 1 cup Lot 152 Stuffed Tomatoes, 4 Lot 106 Homemade frosting, 1 cup Lot 153 Potato dish Lot 107 Oatmeal cake (1/4 cake) Lot 108 Carrot Cake (1/4 cake) Lot 109 Pudding cake (1/4 cake) Snacks Lot 154 Hot cocoa mix in container, 1 cup **Breakfast Foods** Lot 155 Quick Veggie Pizza Lot 110 Breakfast burrito, 1 Lot 156 Mexican Layer Dip, 1 small plate Lot 111 French toast, 3 Lot 157 Pocket Sandwich, 1 Lot 158 Snack Mix, 1 cup Lot 112 Pancakes, 3 Lot 113 Waffle from scratch, 1 Lot 159 Dips, other, 1 small plate Lot 114 Breakfast cookies, 3 Lot 160 Cereal Marshmallow Bars, 6 Lot 161 Chewy Granola Bars, 4 Lot 115 Homemade granola, 1 cup Lot 162 Fruit & Cheese Kabobs, 2 Lot 116 Breakfast hash Lot 117 Other breakfast food not listed Lot 163 Fruity Shake Lot 118 Baked Oatmeal Lot 164 Zoo Snacks Lot 119 Breakfast Tortilla Fruit Roll-Up Lot 165 Shake It Up Pudding Lot 166 Grilled Sandwich Lot 120 Egg Dish Lot 167 Breakfast Sundae Main Dishes Lot 168 Other snack not listed Lot 121 Chili, 1 cup Lot 122 Soup, 1 small container with lid Other Desserts Lot 123 Casserole, one (1) 8x8 pan Lot 169 Baked apples, 2 Lot 124 Sloppy Joes, 1 cup Lot 170 Baked peaches, 2 Lot 125 Pasta with meat sauce, 1 cup Lot 171 Fruit Pizza Lot 172 Cream Pie with crumb crust Lot 126 Meatloaf Lot 127 Skillet Casserole Lot 173 Peach Dumplings with glaze Lot 128 Baked Dish Lot 129 Stir Fry Dish Fish Lot 174 Fish Dish Lot 130 Bean Dish Lot 131 Egg Salad Fillins, 1 cup Lot 132 Make Your Own Meat Sauce, 1 cup Meat Dishes Lot 133 Other main dish not listed Lot 175 Roasted Meat Dish Lot 176 Braised Meat Dish Grilled Lot 177 Stew Dish Lot 134 Meat Lot 135 Fruit

Side Dishes

Cakes

Lot 136 Veggy

CLASS 35 - FOODS & NUTRITION (cont.)				
Sauces	Other Food Items			
Lot 178 White, 1 cup	Lot 183 Popcorn balls, 4			
Lot 179 Cheese, 1 cup	Lot 184 Baked Honey Exhibit, 50% sweetener is honey			
Lot 180 Gravy, 1 cup	Lot 185 Microwave dish			
,, ,	Lot 186 Slow cooker dish			
Non-Food Items	Lot 187 Yogurt, 1 cup			
Lot 181 Foods Festival Menu & Centerpiece	Lot 188 Meat sauce from scratch, 1 cup			
Lot 182 Educational display, poster or exhibit on any	Lot 189 Homemade frosting, 1 cup			
Learning activities from Cooking 101, 201,	Lot 190 Homemade salad dressing, 1 cup			
301 & 401, Baking 1, 2, 3 & 4	Lot 191 Flavored spreads			
-	Lot 192 Other food item not listed			
	Lot 193 Edible Art			
	Lot 194 Smoothies			
	Lot 195 Marinades, 1 cup			
	Lot 196 Homemade Butter			
FOOD PRESERVATION:				
Canned Foods	Frozen Foods			
Lot 197 Peaches	Lot 220 Fruit			
Lot 198 Pears	Lot 221 Vegetable			
Lot 199 Cherries	Lot 222 Meat			
Lot 200 Other fruit, not listed	Lot 223 Poultry			
Lot 201 Beet pickles	Lot 224 Fish			
Lot 202 Cucumber pickles	Lot 225 One dish meal			
Lot 203 Other pickles, not listed				
Lot 204 Relish	Dehydrated Foods			
Lot 205 Tomatoes	(1/2 pint jars, leathers are to be rolled & placed in clear plastic bags)			
Lot 206 Carrots	Lot 226 Fruit			
Lot 207 Beans	Lot 227 Vegetable			
Lot 208 Beets	Lot 228 Herb or spice			
Lot 209 Other vegetable, not listed	Lot 229 Meat			
Lot 210 Meat or fish	Lot 230 Homemade noodles			
Lot 211 Food ensemble, 3 jars				
Lot 212 Apple jelly				
Lot 213 Other jelly, not listed				
Lot 214 Strawberry jam				
Lot 215 Raspberry jam				
Lot 216 Other jam, not listed				
Lot 217 Conserves				
Lot 218 Preserves				
Lot 210 Compa				

Lot 219 Syrup

#### CLASS 35 - FOODS & NUTRITION (cont.)

#### Party Planner

•	
Lot 250	An educational poster or display on using nutrition facts labels to find healthy foods
Lot 251	An educational poster or display on altering recipes to improve nutrition
Lot 252	An educational poster or display on determining food intake patterns using the "My Pyramid
	Plan"
Lot 253	An educational poster or display on planning a food preparation schedule
Lot 254	An educational poster or display on "scaling" recipes
Lot 255	An educational poster or display on choosing sage food methods to prevent disease
Lot 256	An educational poster or display on sage internal temperatures when cooking
Lot 257	An educational poster or display on educating the public about environmentally responsible
	behaviors
Lot 258	Any prepared recipe from the Party Planner Manual
Lot 259	Plan a theme party - exhibit should include a theme, budget, recipes, invites, RSVP's,
	icebreakers, party favors, decorations, table favors, place cards, healthier food choices,
	food prep schedule, presentation of food ad safe food prep methods for the event
Lot 260	Any other educational poster, display or exhibit related to the project
	· · ·

#### Food Independent Study

Lot 400 Any educational poster, display, exhibit that completes the individualized learning plan for this food project

#### **DIVISION IX - Other Project**

#### CLASS 36 - EXPLORING 4-H

Project manuals do not come to the fair

🔖 4-H Dress code required for interview. Interview required, sign up for interview when entering exhibits



Best Exploring 4-H Exhibit - \$10 sponsored by Kodi Laird

- Notebook or scrapbook on activities from project manual
- Lot 2 Display of something from project manual (such as treasure box, collage, etc.)

#### CLASS 37 - SELF DETERMINED

\$ Project manuals do not come to the fair

🔖 4-H Dress code required for interview. Interview required, sign up for interview when entering exhibits

Special Awards Best Self Determined Exhibit - \$10 in honor of Mike Rice

sponsored by Jerry & Tammy Meine

Lot 1 Self determined project; notebook, exhibit, plus interview (all three required)

#### CLASS 38 - EDUCATION EXHIBITS/ PROMOTIONAL SIGNS

♦ Project manuals do not come to the fair

🔖 4-H Dress code required for interview. Interview required; sign up for interview when entering exhibits

#### Special Awards

Best Educational Display - \$10 sponsored by Benson Ranch

Judged on the following criteria:

<ul> <li>appropriate themes relating to</li> </ul>	subject matter (5 pts)	<ul><li>balance (5 pts)</li></ul>
<ul><li>artists merit (5 pts)</li></ul>	<ul><li>visible lettering (5 pts)</li></ul>	<ul><li>content (20 pts)</li></ul>

neatness (10 pts)
 creativeness (10 pts)
 accurate information (15 pts)

• educational merit (25 pts)

• • •				
Child Development	Lot 13	Exploring 4-H	Lot 25	Cat
Sewing & Textiles	Lot 14	Self-Determined	Lot 26	Dairy
Family Life	Lot 15	Leadership	Lot 27	Dog
Foods & Nutrition	Lot 16	Forestry	Lot 28	Goat
Home Environment	Lot 17	Entomology	Lot 29	Horse
Aerospace	Lot 18	Shooting Sports	Lot 30	Pocket Pets
Bicycle	Lot 19	Wildlife	Lot 31	Poultry
Electricity	Lot 20	Range Science	Lot 32	Rabbit
Power Equipment	Lot 21	Crop Science	Lot 33	Veterinary Science
Woodworking	Lot 22	Weed Science	Lot 34	Stamp Collecting
Photography	Lot 23	Horticulture	Lot 35	Arts & Crafts
Leathercraft	Lot 24	Livestock (indicate which species)	Lot 36	Computer Mysteries
	Sewing & Textiles Family Life Foods & Nutrition Home Environment Aerospace Bicycle Electricity Power Equipment Woodworking Photography	Sewing & Textiles Family Life Lot 15 Foods & Nutrition Home Environment Lot 17 Aerospace Lot 18 Bicycle Electricity Power Equipment Lot 21 Woodworking Lot 23	Sewing & Textiles  Family Life  Foods & Nutrition  Home Environment  Aerospace  Bicycle  Electricity  Power Equipment  Woodworking  Photography  Lot 14 Self-Determined  Lot 15 Leadership  Forestry  Lot 16 Forestry  Entomology  Lot 18 Shooting Sports  Wildlife  Lot 20 Range Science  Lot 21 Crop Science  Lot 22 Weed Science  Horticulture	Sewing & Textiles  Family Life  Lot 15 Leadership  Lot 27  Foods & Nutrition  Lot 16 Forestry  Home Environment  Lot 17 Entomology  Aerospace  Lot 18 Shooting Sports  Bicycle  Lot 19 Wildlife  Lot 31  Electricity  Lot 20 Range Science  Lot 32  Power Equipment  Lot 21 Crop Science  Lot 33  Woodworking  Lot 23 Horticulture  Lot 35

#### CLASS 39 - CLOVERBUDS

The 4-H Cloverbuds program is for boys and girls who turn 6, 7, or 8 years of age sometime during the 4-H program year (October 1<sup>st</sup> through September 30<sup>th</sup>). This division is open to 4-H Cloverbud members who are enrolled in the Cloverbud projects. Exhibitors will not be rated against each other, but are encouraged and rewarded with special Cloverbud participation ribbons for interviewing with a judge.

Exhibits are to be entered in the 4-H building on Wednesday, Noon to 8:00 pm or Thursday from 8:00 am to 8:00 pm. At that time you will sign up for a time for your interview that will be Friday morning starting at 9:00 am.

Cloverbuds may study animals as a part of their learning experience, but should only bring photos of the animal, a notebook, a story, photo story or some other display of their fair exhibit.

No live animals are to be exhibited.

#### Maximum of three (3) items may be entered

- Lot 1 Item (s) made in the Cloverbud Project (examples: mobiles, collages, games, etc.)
- Lot 2 Story or photo story
- Lot 3 Notebooks or scrapbooks
- Lot 4 An educational poster or display about a specific animal & show parts of, care for and what they eat
- Lot 5 An educational poster or display about the project
- Lot 6 Cloverbud record sheets
- Lot 7 Any other item from other project meetings/activities

<sup>♥</sup> Cloverbuds need to follow the 4-H Dress code, required for interview

<sup>\$</sup> Interview required, sign up for interview when entering exhibits

## **NOTES**

## **NOTES**

# THANK YOU FOR SUPPORTING THF BEAVERHEAD COUNTY FAIR!





#### FAIR ADMISSION

BUY ONE
BUTTON FOR
THE ENTIRE
WEEK

\$5.00

HIGH SCHOOL AGE AND UP

FAIR BUTTONS WILL BE SOLD AT THE FAIR AND IN ADVANCE

ADVANCE SALE FAIR
BUTTONS WILL BE
AVAILABLE TO PURCHASE
AT 3D AND WOMACK'S
PRINTING PLACE

BUY YOUR BUTTON IN ADVANCE FOR A CHANCE TO WIN 1 OF 2 \$100 CASH PRIZES

BUTTONS GO ON SALE MONDAY, AUGUST 16<sup>TH</sup>







SCAN FOR
PRCA RODEO
AND
CONCERT
TICKETS

