# Morphological responses of Andean blueberry (*Vaccinium meridionale* Swartz) plants growing in three environments at different altitudes

Respuestas morfológicas de plantas de agraz (*Vaccinium meridionale* Swartz) bajo crecimiento en tres ambientes diferentes en altitud



ANDRÉS DAVID BECERRA<sup>1</sup> SANTIAGO QUEVEDO-RUBIANO<sup>1</sup> STANISLAV MAGNITSKIY<sup>1, 3</sup> HÉCTOR ORLANDO LANCHEROS<sup>2</sup>

The Andean blueberry plants growing in the Department of Santander (Colombia).

Photo: S. Magnitskiy

# ABSTRACT

The Andean blueberry (*Vaccinium meridionale* Swartz) is a promising fruit crop that has gained importance in the market because of its nutritional and medicinal properties; however, there are few studies on the optimal conditions for growth and production. In this study, the vegetative growth of Andean blueberry plants was evaluated for 200 days in three sites at different altitudes in the Department of Cundinamarca (Colombia): municipality of San Francisco (1,885 m a.s.l.), Bogota (Universidad Nacional de Colombia - UNAL, 2,556 m a.s.l.), and Cruz Verde páramo (3,298 m a.s.l.). For the evaluation, 2-year-old plants were used that were propagated *in vitro*. The experiment had a repeated measures design, with 3 treatments (locations) and 5 data collection times, with destructive measurements at the beginning and at the end of the trial. Data for leaf area per plant, plant height, stem width, number of primary branches, branch length, and chlorophyll contents in leaves were taken. The tallest plants, with the largest leaf area and most dry matter, were found at the UNAL (2,556 m a.s.l.). Morphological and physiological variations were observed in response to each of the environments, with correlations between the growth variables and the environmental variables. The highest percentage distribution of dry matter in leaves was in the plants from the Cruz Verde páramo (3,298

<sup>&</sup>lt;sup>3</sup> Corresponding author. svmagnitskiy@unal.edu.co



<sup>&</sup>lt;sup>1</sup> Universidad Nacional de Colombia, Facultad Ciencias Agrarias, Departamento de Agronomía, Bogota (Colombia). ORCID Becerra Rojas, A.D.: 0000-0003-2238-3121; ORCID Quevedo-Rubiano, S.: 0000-0002-3622-4343; ORCID Magnitskiy, S.: 0000-0002-3715-1932

<sup>&</sup>lt;sup>2</sup> Universidad El Bosque, Facultad de Ciencias, Programa de Biología, Bogota (Colombia). ORCID Lancheros Redondo, H.O.: 0000-0002-0632-5151

m a.s.l.), while the percentage distribution of dry weight in the stem was higher in the plants from San Francisco (1,885 m a.s.l.). The percentage distribution of root dry weight was greater in the plants from San Francisco than those from other locations. The results indicated that the Andean blueberry plants had the most suitable conditions for vegetative growth at altitudes close to 2,556 m a.s.l.

Additional keywords: ecophysiology; altitudinal gradient; phenotypic plasticity; Andean species; Ericaceae.

#### RESUMEN

El agraz (Vaccinium meridionale) es un frutal promisorio que ha adquirido importancia en el mercado por sus propiedades nutricionales y medicinales, sin embargo, existen pocos estudios acerca de las condiciones óptimas para su crecimiento y producción. En este trabajo se evaluó el crecimiento vegetativo de plantas de agraz durante 200 días en el departamento de Cundinamarca (Colombia), donde se seleccionaron tres sitios con altitudes diferentes: municipio de San Francisco (1.885 msnm), Universidad Nacional de Colombia – UNAL (2.556 msnm) y páramo Cruz Verde (3.298 msnm). Para la evaluación se utilizaron plantas de 2 años de edad propagadas in vitro. El experimento tuvo un diseño de medidas repetidas, con 3 tratamientos (localidades) y 5 muestreos de toma de datos, con mediciones destructivas al inicio y al final del ensayo. Se tomaron datos de área foliar por planta, grosor del tallo, altura de la planta, número y longitud de ramas primarias y el contenido de clorofila en las hojas. Las plantas más altas con mayor área foliar y materia seca se presentaron en la UNAL (2.556 msnm). Se observaron variaciones morfológicas y fisiológicas en respuesta a cada uno de los ambientes, presentando correlaciones entre las variables de crecimiento y las variables ambientales. La distribución de materia seca en hojas presentó un mayor porcentaje en las plantas del páramo (3.298 msnm), mientras que la distribución de peso seco de tallo fue mayor en las plantas de San Francisco (1.885 msnm). La distribución de peso seco de raíces fue mayor en las plantas de San Francisco con respecto a las de otras localidades. Los resultados indicaron que las plantas de agraz en altitudes cercanas a los 2.556 msnm, posean las condiciones más adecuadas para su crecimiento vegetativo.

Palabras clave adicionales: ecofisiología; gradiente altitudinal; plasticidad fenotípica; especies Andinas; Ericaceae.

Received: 17-08-2022 Accepted: 28-09-2022 Published: 11-10-2022

### INTRODUCTION

*Vaccinium meridionale*, known as the Andean blueberry, agraz or mortiño, belongs to the Ericaceae family and is distributed in northeast South America, predominating in the cold and humid habitats of montane forests between 1,500 and 3,000 m a.s.l. of Colombia, Ecuador, Peru, and Venezuela. In Colombia, wild populations can be found at an altitude up to 3,200 m a.s.l. (Medina *et al.*, 2015; Fischer *et al.*, 2022). The Andean blueberry makes up part of the great natural diversity of plant species in Colombia. This plant has gained importance as a potential promising fruit crop in this country because of nutraceutical and medicinal properties of the fruits, which have a high content of antioxidants (Gaviria *et al.*, 2009; Ligarreto, 2011; Torres *et al.*, 2012; Marín-Echeverri *et* 

*al.*, 2018; Garzón *et al.*, 2020). These properties have positioned this plant in different links of the marketing chain since it is widely accepted by growers and pickers and is experiencing growing demand for fresh fruit consumption and processing in the food industry (Quevedo-Rubiano *et al.*, 2021).

This species, also known as the Colombian blueberry (Ligarreto, 2011), has a shrub-like morphology (Ávila *et al.*, 2007) and fruits that are globose berries, green when immature, and dark purple to black when ripe (Magnitskiy and Ligarreto, 2009). Mature fruits are 5 to 10 mm in diameter, with a persistent calyx at the apex (Torres *et al.*, 2012), and contain numerous yellowish-gray to brown seeds.



Considering the importance of *Vaccinium* fruits for human health, consumption of this species has increased in recent years because of market trends (Quevedo-Rubiano *et al.*, 2021). The Andean blueberry is one of the so-called "potential new berries" (Torres *et al.*, 2009).

The antioxidant capacity of berries from the *Vaccinium* genus, wild or commercially cultivated, depends on the contents of anthocyanins and total phenolic compounds, which, in turn, can be highly influenced by genotype, variations in environmental conditions, fruit maturity stage, and post-harvest storage conditions (Beccaro *et al.*, 2006; Çelik *et al.*, 2008; Vaneková *et al.*, 2020). The importance of the Andean blueberry in the market and fruit nutraceutical and organoleptic characteristics depend on plant origin and territorial biophysical conditions (Ligarreto, 2009; Torres *et al.*, 2009).

These properties mean that production and distribution translate into market potential, both domestic and international, especially since it is marketable internationally (Ligarreto, 2009). Therefore, interest has increased in establishing production systems, to meet internal and external demand. More knowledge on this species is needed to establish a cultivation system under adequate climatic conditions that favor the expression of its genetic potential, while considering all agronomic factors and the adaptability of the taxon to different geographical regions of Colombia (García and Ligarreto, 2014). One of the main limitations for the commercialization of this fruit is the lack of knowledge on optimal practices for crop management and the scarcity of established crops. Since it is a wild species, there are very few records on the relationship between altitude and growth performance (Rada and Cáceres, 2011), with no detailed reports on climatic conditions in Colombia. Therefore, the objective of this study was to evaluate the vegetative growth of Andean blueberry plants at three different altitudes, ranging from 1,885 to 3,298 m a.s.l., in the Department of Cundinamarca. This research sought the least stressful conditions for plant growth along the altitudinal range and practical knowledge on optimal conditions of plant establishment in the field. These data could help to establish optimal cultivation practices for this promising crop, such as selecting the site for crop establishment under favorable climatic conditions

#### MATERIALS AND METHODS

#### Cultivation sires and plant material

This study was carried out under field conditions at three sites with different altitudes: i) the township of El Peñón in the municipality of San Francisco – "San Francisco" location at 1,885 m a.s.l. ( 4°57'35.35" N, 74°15'25.28" W), ii) the Faculty of Agricultural Sciences of the Universidad Nacional de Colombia, Bogota - "UNAL" location, at 2,556 m a.s.l. (4°38'9.15" N, 74°5' 25.28" W), and iii) the Cruz Verde páramo - "Paramo" location in the municipality of Choachi at 3,298 m a.s.l. (4°35'33.99" N, 73°59'15.84" W). For the evaluation, 2-year-old plants were used, which were reproduced with in vitro mericlonal propagation. After 10 d of acclimatization in the greenhouse of the Faculty of Agricultural Sciences, Universidad Nacional de Colombia, in Bogota (UNAL location), the plants were planted in plastic pots (35 cm in diameter and 31 cm in height), one plant per pot, to eliminate the influence of the soil factor on plant growth. All pots contained the same soil, with a loamy texture, pH 5.1, organic matter of 9.4%, and an exchangeable acidity of 0.91 cmol<sub>c</sub> kg<sup>-1</sup>. In each location, the pots were established in plain-relief sites under free sunlight exposure on December 22 and 26, 2015. At planting in each location, the pots with plants were spaced 30 cm apart to avoid plant shading and incorporated in the soil at a depth of 30 cm. The experiment evaluated vegetative growth for 200 days (d), with measurements taken 18, 70, 114, 163, and 198 d after planting in field.

The experiment was developed with a simple factorial design of repeated measures, with 3 treatments (locations at different altitudes) and 5 samplings, with destructive measurements at the beginning (Tab. 1) and at the end of the trial. In each location, 9 plants were planted in their respective pots. On each measurement date, the following variables were measured: leaf area per plant and plant height according to the methodology described by Lancheros et al. (2012), main stem diameter at the middlethird of the stem (mm), number of primary branches, length of primary branches, and relative chlorophyll content (SPAD) in 5 fully-expanded leaves per plant at the middle-third of the plants. The dry weight of the plants (leaves, stem, roots) was determined at the beginning of the experiment and with the final measurement (198 d) by drying plant organs in oven at 70°C to constant weight.

# Environmental characteristics of the three locations

The environmental conditions relative air humidity and air temperature were recorded using Watch Dog Data Logger<sup>®</sup> 100 thermo-hygrometers (Spectrum Technologies, Inc., Aurora, IL) placed in each location during the experiment, obtaining data at 30 min intervals. The data were analyzed as an adjusted time series with moving averages to calculate the trend of each climatic variable using the eXtensile Time Series (xts) statistical package in the R software (Ryan and Ulrich, 2012). During the plant growth experiment, the UV solar radiation was measured using an

Plant height (cm)	Number of primary branches	Number of leaves	Leaf area (cm²)	Shoot (leaves + stems) DW (g)	Root DW (g)	Total plant DW (g)	Relative chlorophyll content (SPAD units)
13.5	8	62	65.73	1.147	0.696	1.843	33.7
17.0	2	42	44.53	0.736	0.171	0.907	15.4
16.5	2	54	57.25	0.273	0.227	0.5	22.6
15.6*	4*	52.6*	55.84*	0.719*	0.364*	1.083*	23.9*

\* Mean at the beginning of the experiment. DW, dry weight.

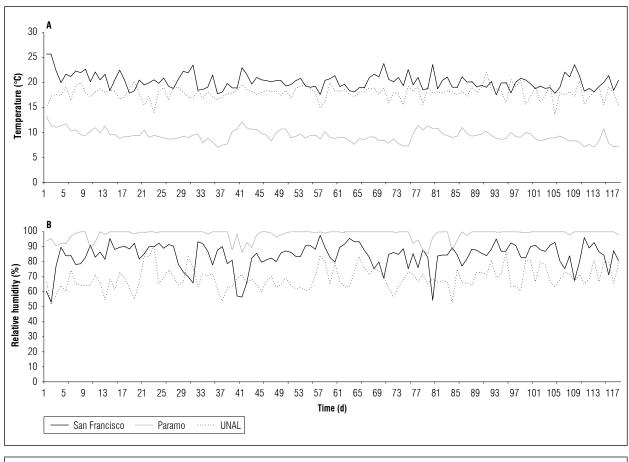


Figure 1. A) Air temperature and B) Relative air humidity recorded over time at the three altitudes (San Francisco, 1,885 m a.s.l.; UNAL, 2,556 m a.s.l.; Paramo, 3,298 m a.s.l.).



Apogee MU-100 Portable Integrated UV Meter<sup>®</sup> (ICT International, Armidale, Australia), and the wind speed was measured with a Kestrel 4500 Weather Meter<sup>®</sup> (Nielsen-Kellerman Company, Boothwyn, PA) at an interval of 10 min. The data were analyzed with descriptive statistics.

The values of air temperature and relative air humidity measured over time for the three locations showed that Paramo (3,298 m a.s.l.) presented the lowest temperature data, with values between 8°C and 10°C on average; UNAL (2,556 m a.s.l.) and San Francisco (1,885 m a.s.l.) presented similar data, with values between 15°C and 22°C. However, in San Francisco, higher temperatures were recorded, where the afternoon hours had average temperatures of 21.0°C. On the other hand, the highest relative humidity was recorded in the Paramo location, with values close to 100%, in contrast to UNAL and San Francisco, with averages of 75.3 and 66.5%, respectively (Fig. 1B).

For UV radiation, the highest values were registered in Paramo and UNAL, with means of 81.35 and 82.49  $\mu$ mol cm<sup>-2</sup> s<sup>-1</sup>, respectively. However, there was a difference in the interquartile range, 41 to 122  $\mu$ mol cm<sup>-2</sup> s<sup>-1</sup> for Paramo, and 60 to 99  $\mu$ mol cm<sup>-2</sup> s<sup>-1</sup> in UNAL. San Francisco had the lowest mean for UV radiation, with a value of 59.9  $\mu$ mol cm<sup>-2</sup> s<sup>-1</sup> (Fig. 2A).

Paramo had the lowest wind speed values. In contrast, UNAL and San Francisco had means and interquartile ranges that were very similar, registering a mean of 1.84 and 1.85 m s<sup>-1</sup> for San Francisco and UNAL, respectively (Fig. 2B).

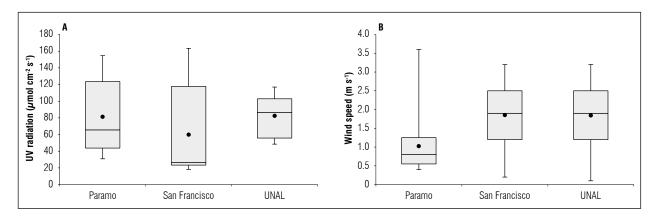
The graphical comparisons were made with variation curves as a function of time. The graphs show the data as the means  $\pm$  standard deviation; n = 9. The Pearson correlations between the selected variables were calculated, and differences with  $P \le 0.05$  were significantly different.

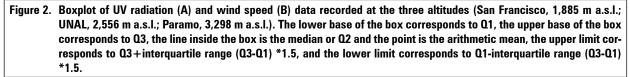
# **RESULTS AND DISCUSSION**

#### Plant growth variables

The plants grown in UNAL and San Francisco had the highest height and largest leaf area with respect to the plants from Paramo (Fig. 3). The accumulation of DW after 198 d of growth in each location was higher for the plants from UNAL than those from San Francisco, and Paramo had averages of 17.6, 12.9, and 7.8 g DW per plant, respectively. Likewise, the plant height, number of branches, and leaf area had the highest values in plants grown in the UNAL location (Fig. 3).

None of the environments had a significant effect on the length of the primary branches (Fig. 3D). However, the plants in UNAL and Paramo tended to have longer primary branches, while the plants in San Francisco had the shortest primary branches on





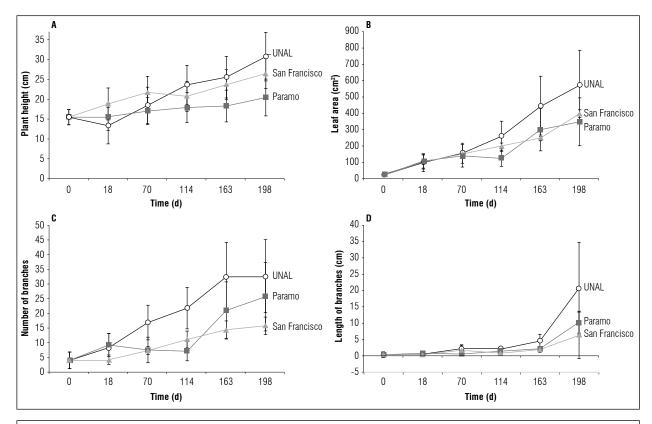
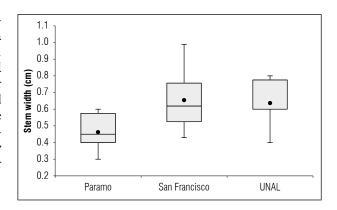
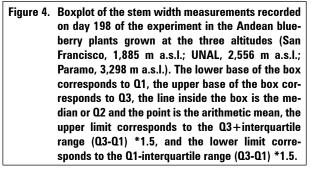


Figure 3. Plant height (A), total leaf area per plant (B), number of primary branches (C) and length of primary branches (D) for the Andean blueberry plants grown at three different altitudes (San Francisco, 1,885 m a.s.l.; UNAL, 2,556 m a.s.l.; Paramo, 3,298 m a.s.l.). Data are means (n=9) ± standard deviation.

average (Fig 3D). However, the plants in San Francisco and in UNAL were taller than those grown in Paramo, where the plants had shorter internodes. This indicated that the architecture of these clonal plants was influenced by solar radiation and other climatic factors of the environments (Kawamura and Takeada, 2004). UV-light is a known signal to induce plant morphological responses (Qian *et al.*, 2020). Increased solar radiation at high altitudes commonly reduces internode growth, so plants become shorter and have a "stocky" appearance (Berlia *et al.*, 2013).

On the other hand, although the plants from UNAL tended to accumulate a greater average leaf area in relation to the plants from Paramo (Fig. 3B), the UNAL plants had a smaller number of leaves per plant (data not presented). The area of individual leaves was the highest in San Francisco, and the lowest area was in Paramo (data not presented), indicating that, at higher altitudes, there was a reduction in the leaf area of individual leaves. The plants in the Paramo environment had the lowest height (Fig. 3A) and the smallest average stem width (Fig. 4).







#### Dry weight accumulation in plants

The distribution of DW in plants after 198 d of growth in each of the locations is shown in figure 5. In San Francisco, there was a greater distribution of dry weight towards the roots (34.1%) than in the other locations (23.1-33.5%). In Paramo and UNAL, a greater distribution of dry matter was seen towards the leaves. Plants from San Francisco had a higher percentage of stem dry weight than the other locations (Fig. 5), implying that plants in San Francisco presented more secondary growth than plants from other sites. At the same time, the plants from San Francisco had a lower percentage of dry weight of leaves than the other locations (Fig. 5), which could be attributed to an environmental limitation for emission and growth of leaves at this altitude. An allocation of dry matter towards the stem in the San Francisco plants was, possibly, due to an increase in the efficient use of water (Rodríguez-Castillo and Melgarejo, 2015) under the adverse conditions of San Francisco, contrasting with the other two sites.

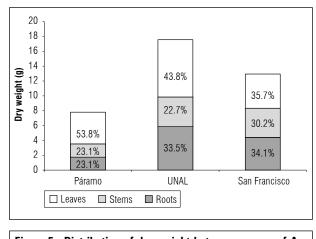
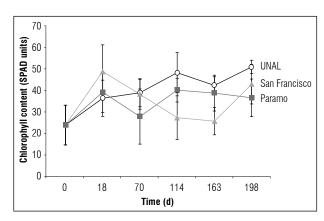


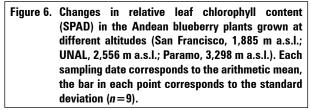
Figure 5. Distribution of dry weight between organs of Andean blueberry plants recorded on day 198 of the experiment at the three altitudes (San Francisco, 1,885 m a.s.l.; UNAL, 2,556 m a.s.l.; Paramo, 3,298 m a.s.l.). Each bar corresponds to the arithmetic mean and shows the percentage distribution over the total.

The average length of primary branches was higher for the UNAL plants at the end of the experiment, and the UNAL plants tended to produce more branches (Fig. 3C-D). Thus, the UNAL location had an increased number of branches and increased branch length, which explained the greater leaf area per plant (Fig. 3B) and the greater percentage of biomass accumulated in leaves (Fig. 5). These results were similar to those reported by Kawamura and Takeada (2004), who indicated that architecture is influenced by stress and solar radiation, with the influence observed for the average number of branches.

#### Chlorophyll contents in leaves

The relative content of chlorophyll in leaves (SPAD) was higher in UNAL than in San Francisco after the 4<sup>th</sup> sampling on day 114 (Fig. 6). Higher average chlorophyll contents on day 198 were found in the plants from UNAL, with a mean of 50.9 and a standard deviation of 8.5, followed by the plants from San Francisco and Paramo, with means of 43.4 and 36.5 and with deviations of 12.8 and 9.9, respectively. Likewise, after the acclimatization process of the first sampling, the plants had an increase in the anthocyanin contents in leaves (data not present), with greater anthocyanin accumulation in plants in Paramo and San Francisco because of the environmental stimulus. This effect could be attributed to a higher incidence of UV light in the Cruz Verde páramo environment (3,298 m a.s.l.) and the stressful conditions (e.g., elevated air temperatures) in the San Franscisco location (1,885 m a.s.l.). In Vaccinium plants, air temperature and light conditions play an important role in synthesis of phenolic compounds, such as anthocyanins (Karppinen et al., 2016), where plants increase the accumulation of anthocyanins as altitude increases (Zoratti et al., 2015).





In general, when comparing plants from the three altitudes, average data of plant height, number of primary branches, leaf area per plant (Fig. 3), plant dry matter (Fig. 5), and relative content of chlorophyll (Fig. 6) were higher in the plants from UNAL. The chlorophyll readings in the leaves of Andean blueberry at the beginning of the experiment (Tab. 1; Fig. 6) were comparable with the relative chlorophyll contents in leaves of deciduous *Vaccinium* species (Han *et al.*, 2022; Retamal-Saldago *et al.*, 2022). In the UNAL location, the relative chlorophyll contents in leaves tended to increase during the experiment (Fig. 6).

Favorable environmental conditions, such as adequate solar radiation, benefit photosynthetic activity in Vaccinium corymbosum plants (Petridis et al., 2021). According to our results, San Francisco had less solar radiation and less light energy that might reach the reaction centers, generating a lower photosynthetic activity in the PSII (Rodríguez-Castillo and Melgarejo, 2015). Also, in stressful environments, the decomposition of chlorophyll is possible due to a higher activity of chlorophyllase (Kim et al., 2011). As reported by Kim et al. (2011) for blueberry plants, leaves acclimatized to low solar radiation have a larger area than leaves subjected to higher levels of radiation. This could be the case in the differences in leaf area found between the plants from Paramo and UNAL (Fig. 3B). In the Paramo location, the synthesis of chlorophylls may be affected by low temperatures, as reported by Baizan et al. (2013), while the production of anthocyanins is favored by increasing altitude, which is accompanied by low temperatures (Wang et al., 2014). Additionally, the synthesis of flavonoids is affected by stress conditions since they are antioxidants that protect fatty acids, proteins, and other cell components from oxidative damage (Valledor et al., 2012).

The vegetative growth in the Andean blueberry plants was modified by the environmental factors that exerted continuous pressure on the plants, where light, apparently, was one of the determining factors of growth changes because it affects the carbohydrate synthesis, which would be further reflected in dry matter accumulation (Retamal, 2014). However, photosynthesis is influenced by other climatic factors that affect gas exchange, as indicated by Muraoka and Koizumi (2005). This was observed in the Andean blueberry plants in Paramo, where an average radiation of  $81.35 \,\mu$ mol cm<sup>-2</sup> s<sup>-1</sup> was recorded; however, these plants presented the lowest height and smallest leaf area for the three locations. A reduction in leaf

area because of increased solar radiation with increasing altitudes has been observed earlier in other species (Derebe *et al.*, 2019; Fischer *et al.*, 2022).

For the distribution of dry weight, the San Francisco plants evidenced dry matter accumulation in the roots, which can be an adaptation attributed to an increase in the efficient use of water under adverse conditions. Also, the elevated soil temperatures in San Francisco, might have benefited root growth. In San Francisco, formation of extensive leaf area would imply increased losses of water during stomatal transpiration. This could be one of reasons for the smaller leaf area in San Francisco than in UNAL. For transpiration, the concentration of water in a stomatal cavity should be greater than the concentration of water vapor in the atmosphere (Rodríguez-Castillo and Melgarejo, 2015); here, San Francisco was different from the other two locations, especially Paramo, where relative humidity values were close to 100% (Fig. 1B).

#### Correlations between the variables

Significant correlations were found between several morphological variables in the plants (Tab. 2). The stomatal density in the leaves presented a positive correlation with plant height (data not presented), and a positive correlation was found between leaf area and plant height (Tab. 2). Additionally, positive correlations were observed between leaf area and root dry weight, and leaf area and total plant dry weight (Tab. 2). Finally, positive correlations were found between environmental factors, such as UV radiation and air temperature, with total plant dry weight, but relative air humidity negatively correlated with total plant dry weight (Tab. 3).

The presence of correlations between the variables related to the photosynthetic organs and the environmental factors indicated that the environmental conditions were determinants of the variabilities and morphological and physiological responses of the plants. The fact that branches (ramification) and leaf area are fundamental in the photosynthetic processes of plants indicates that the greater their number is, the greater the carbohydrate synthesis is, favoring the accumulation of dry matter in Andean blueberry plants, depending on the environment.

Plants respond to environmental factors, which can promote or restrict the photosynthetic activity and chlorophyll content needed for optimal growth and

	Plant height (cm)	Leaf area (cm²)	Relative chlorophyll content (SPAD)	Root dry weight (g)	Total plant dry weight (g)
Plant height (cm)		Rho=0.63 P=0.0001	Rho=0.13 <i>P</i> =0.11	Rho=0.68 <i>P</i> =0.003	Rho=0.63 P=0.002
Leaf area (cm²)	Rho=0.63 P=0.0001		Rho=0.18 <i>P</i> =0.05	Rho=0.66 <i>P</i> =0.001	Rho=0.75 P=0.0001
Relative chlorophyll content (SPAD)	Rho=0.13 <i>P</i> =0.11	Rho=0.18 <i>P</i> =0.05		Rho=0.43 P=0.05	Rho= $0.57$ P= $0.001$
Root dry weight (g)	Rho=0.68 P=0.003	Rho=0.66 <i>P</i> =0.001	Rho=0.43 P=0.05		Rho=0.94 P=0.0001
Total plant dry weight (g)	Rho=0.63 P=0.002	Rho=0.75 P=0.0001	Rho=0.57 P=0.001	Rho=0.94 P=0.0001	

Table 2. Correlations between response variables in Andean blueberry plants grown at three different altitudes.
---

Rho is the Pearson correlation coefficient; P is the P-value with a significance of 0.05.

# Table 3. Correlations between the morphological variables of Andean blueberry plants grown at different altitudes and environmental factors.

	Plant height	Plant dry weight	Relative chlorophyll content
	(cm)	(g)	(SPAD)
Relative air humidity (%)	Rho=0.017	Rho=-0.64	Rho=-0.27
	P=0.85	<i>P</i> =0.002	<i>P</i> =0.002
Air temperature (°C)	Rho=0.22	Rho=0.59	Rho=0.18
	P=0.01	P=0.005	P=0.05
UV radiation (µmol cm <sup>-2</sup> s <sup>-1</sup> )	Rho=0.13	Rho=0.52	Rho=-0.015
	P=0.13	P=0.01	P=0.89
Wind speed (m s <sup>-1</sup> )	Rho=0.07	Rho=0.44	Rho=0.17
	P=0.42	P=0.05	P=0.05

Rho is the Pearson correlation coefficient; *P* is the P-value with a significance of 0.05.

development (Rodríguez-Castillo and Melgarejo, 2015). It was evidenced that the plants established at the altitude of Paramo (3,298 m a.s.l.) had less growth than plants from UNAL. This could be explained by the interaction between plants and their respective environments. The metabolic processes of the plants in Paramo diminished, affected by environmental conditions. In contrast, the production of anthocyanins was favored by the increase in altitude, which was accompanied by low temperatures (Wang *et al.*, 2014), as reflected in the reddish tones of the leaves on plants from Paramo.

#### CONCLUSIONS

Environmental factors affect the morphological responses of the Andean blueberry plants, where plant height, dry matter accumulation, leaf area, and relative chlorophyll content were favored by the UNAL environment at an altitude of 2,556 m a.s.l. On the other hand, San Francisco (1,885 m a.s.l.) had plants that directed their assimilates mainly towards the stem and roots, probably, to avoid losses of water involving the emission and maintenance of new leaves, because of the stressful conditions of this location.

Likewise, although the Andean blueberry plants tended to adapt their growth to the conditions of Paramo (altitudes higher than 3,000 m), in the Cruz Verde páramo, they did not express their physiological potential in terms of growth and, possibly, production.

Changes in growth and fruit production during the reproductive phase of Andean blueberry plants under different environmental conditions need to be evaluated considering the results this study.

#### Acknowledgments

10

The authors thank the Faculty of Agricultural Sciences of the Universidad Nacional de Colombia (Bogota campus) and the growers of the Cruz Verde páramo, in particular, Sr. Enrique Cortés, for their help with the establishment of this experiment.

**Conflict of interests:** This manuscript was prepared and reviewed with the participation of all authors, who declare that there exists no conflict of interest that puts at risk the validity of the presented results.

# **BIBLIOGRAFIC REFERENCES**

- Ávila R., H., J. Cuspoca R., G. Fischer, G. Ligarreto, and M. Quicazán. 2007. Caracterización fisicoquímica y organoléptica del fruto de agraz (*Vaccinium meridionale* Swartz) almacenado a 2°C. Rev. Fac. Nac. Agron. Medellín 60(2), 4179-4193.
- Baizan, S. 2013. Determinación de la composición fenólica y actividad antioxidante en brotes de clones de *Pinus pinaster* procedentes de tres orígenes contrastantes. PhD tesis. Department of Sciences, Universidad de Oviedo, Asturias, Spain.
- Beccaro, G., M.G. Mellano, R. Botta, V. Chiabrando, and G. Bounous. 2006. Phenolic and anthocyanin content and antioxidant activity in fruits of bilberry (*Vaccinium myrtillus* L.) and of highbush blueberry (*V. corymbosum* L.) cultivars in North Western Italy. Acta Hortic. 715(1991), 553-557. Doi: https://doi.org/10.17660/ ActaHortic.2006.715.85
- Berlia, F.J., Alonsoa, R., Bressan-Smithb, R., and R. en Bottinia. 2013. UV-B impairs growth and gas exchange in grapevines grown in high altitude. Physiol. Plant. 149, 127-140. Doi: https://doi.org/10.1111/ppl.12012
- Çelik, H., M. Özgen, S. Serçe, and C. Kaya. 2008. Phytochemical accumulation and antioxidant capacity at four maturity stages of cranberry fruit. Sci. Hortic. 117(4), 345-348. Doi: https://doi.org/10.1016/j. scienta.2008.05.005
- Derebe, A.D., Roro, A.G., Asfaw, B.T., Ayele, W.W., and A.K. Hvoslef-Eide. 2019. Effects of solar UV-B radiation exclusion on physiology, growth and yields of taro (*Colocasia esculenta* (L.)) at different altitudes in tropical environments of Southern Ethiopia. Scient. Horticult. 256, 108563. Doi: https://doi.org/10.1016/j. scienta.2019.108563
- Fischer, G., A. Parra-Coronado, and H.E. Balaguera-López. 2022. Altitude as a determinant of fruit quality with emphasis on the Andean tropics of Colombia. A review. Agron. Colomb. 40(2). https://doi.org/10.15446/ agron.colomb.v40n2.101854

- García M., C.L. and G.A. Ligarreto M. 2014. Efecto del tamaño del fruto sobre el crecimiento y desarrollo de plántulas de agraz (*Vaccinium meridionale* Swartz) en cuatro localidades de los Andes de Colombia. Agron. Colomb. 32(1), 14-21. Doi: https://doi.org/10.15446/ agron.colomb.v32n1.38714
- Garzón, G.A., C.Y. Soto, M. López-R, K.M. Riedl, C.R. Browmiller, and L. Howard. 2020. Phenolic profile, in vitro antimicrobial activity and antioxidant capacity of *Vaccinium meridionale* Swartz pomace. Heliyon 6(5), e03845. Doi: https://doi.org/10.1016/j.heliyon.2020. e03845
- Gaviria, C.A., C.I. Ochoa, N.Y. Sánchez, C.I. Medina, M. Lobo, P.L. Galeano, A.J. Mosquera, A. Tamayo, Y.E. Lopera, and B.A. Rojano. 2009. Propiedades antioxidantes de los frutos de agraz o mortiño (*Vaccinium meridionale* Swartz). pp. 93-112. In: Ligarreto, G. (ed.). Perspectivas del cultivo de agraz o mortiño (Vaccinium *meridionale* Swartz) en la zona altoandina de Colombia. Universidad Nacional de Colombia, Bogota.
- Han, G.D., S. Heo, J.M. Chio, and Y.S. Chung. 2022. SPAD: potential phenotyping method for characterization of blueberry. PLoS ONE 17(8), e0273845. Doi: https:// doi.org/10.1371/journal. pone.0273845
- Karppinen, K., L. Zoratti, N. Nguyenquynh, H. Häggman, and L. Jaakola. 2016. On the developmental and environmental regulation of secondary metabolism in vaccinium spp. berries. Front. Plant Sci. 7, 655. Doi: https://doi.org/10.3389/fpls.2016.00655
- Kawamura, K. and H. Takeada. 2004. Rules of crown development in the clonal shrub Vaccinium hirtum in a low-light understory: A quantitative analysis of architecture. Can. J. Bot. 82, 329-339. Doi: https://doi. org/10.1139/b04-001
- Kim, S., D. Yua, T. Kim, and H. Lee. 2011. Growth and photosynthetic characteristics of blueberry (Vaccinium corymbosum cv. Bluecrop) under various shade levels. Sci. Hortic. 129(3), 486-492. Doi: https://doi. org/10.1016/j.scienta.2011.04.022
- Lancheros R., H. 2012. Caracterización de las micorrizas nativas en agraz *Vaccinium meridionale* Swartz y evaluación de su efecto sobre el crecimiento plantular. MSc thesis. Facultad de Ciencias Agrarias, Universidad Nacional de Colombia, Bogota.
- Ligarreto, G. (ed.). 2009. Perspectivas del cultivo de agraz o mortiño (*Vaccinium meridionale* Swartz) en la zona altoandina de Colombia. Universidad Nacional de Colombia, Bogota.
- Ligarreto, G. 2011. Agraz (*Vaccinium meridionale* Swartz). pp. 1-23. In: Algunas prácticas de cultivo y poscosecha. Universidad Nacional de Colombia, Bogota.
- Magnitskiy, S. and G. Ligarreto. 2009. Plantas de agraz o mortiño (*Vaccinium meridionale* Swartz): potencial de propagación sexual. pp. 75-91. In: Ligarreto, G. (ed.).

Perspectivas del cultivo de agraz o mortiño (*Vaccinium meridionale* Swartz) en la zona altoandina de Colombia. Universidad Nacional de Colombia, Bogota.

- Marín-Echeverri, C., C.N. Blesso, M.L. Fernandez, Y. Galvis-Pérez, G. Ciro-Gómez, V. Núñez-Rangel, and J. Barona-Acevedo. 2018. Effect of agraz (*Vaccinium meridionale* Swartz) on high-density lipoprotein function and inflammation in women with metabolic syndrome. Antioxidants 7(12), 185. Doi: https://doi. org/10.3390/antiox7120185
- Medina, C.I., M. Lobo, A.A. Castaño, and L.E. Cardona. 2015. Análisis del desarrollo de plantas de mortiño (Vaccinium meridionale Swart.) bajo dos sistemas de propagación: clonal y sexual. Corpoica Ciencia Tecnol. Agropec. 16(1), 65-77. Doi: https://doi.org/10.21930/ rcta.vol16 num1 art:390
- Muraoka, H. and H. Koizumi. 2005. Photosynthetic and structural characteristics of canopy and shrub trees in a cool-temperate deciduous broadleaved forest: Implications to the ecosystem carbon again. Agric. For. Meteorol. 134, 39-59. Doi: https://doi.org/10.1016/j. agrformet.2005.08.013
- Petridis, A., J. van der Kaay, I.W. Archibald, S. McCallum, J. Graham, and R.D. Hancock. 2021. Reflective mulch increases fruit yield of highbush blueberry (*Vaccinium corymbosum* L. cv. Darrow) grown in a northern maritime environment while maintaining key fruit quality traits. J. Sci. Food Agricult. 101(8), 3376-3385. Doi: https://doi.org/10.1002/jsfa.10967
- Qian, M., E. Rosenqvist, A.M. Flygare, I. Kalbina, Y. Teng, M.A. Jansen, and Å. Strid. 2020. UV-A light induces a robust and dwarfed phenotype in cucumber plants (*Cucumis sativus* L.) without affecting fruit yield. Sci. Hortic. 263, 109110. Doi: https://doi.org/10.1016/j. scienta.2019.109110
- Quevedo-Rubiano, S., Y. Aranda-Camacho, G.A. Ligarreto-Moreno, and S. Magnitskiy. 2021. Characterization of the localized agri-food system (SYAL) for the Andean blueberry (*Vaccinium meridionale* Swartz) in the Boyaca Department, Colombia. Rev. Colomb. Cienc. Hortic. 15(1), e11593. Doi: https://doi.org/10.17584/ rcch.2021v15i1.11593
- Rada, F. and Y. Cáceres. 2011. How does the woody species Vaccinium meridionale respond to temperature in its altitudinal limit of distribution in the Tropical Andes? Ecotrópicos 24(1), 80-91.
- Retamal, J.A. 2014. Influencia de las condiciones microclimáticas bajo túnel alto sobre respuestas fisiológicas y productivas en arándano (*Vaccinium corymbosum* L.),

PhD thesis. Department of Agronomy, Universidad de Concepción, Concepcion, Chile.

- Retamal-Salgado, J., B. Loor, J. Hirzel, M.D. López, P. Undurraga, N. Zapata, R. Vergara-Retamales, and H. Olivares-Soto. 2022. Chlorophyll fluorescence and fruit quality response of blueberry to different mulches. Agronomy 12, 1702. Doi: https://doi.org/10.3390/ agronomy12071702
- Rodríguez-Castillo, N. and L. Melgarejo. 2015. Caracterización ecofisiológica de la granadilla (*Passiflora ligularis* Juss) bajo dos condiciones ambientales en el departamento del Huila. Universidad Nacional de Colombia; Colciencias; Corporación Centro de Desarrollo Tecnológico de las Pasifloras de Colombia (CEPASS), Bogota.
- Ryan, J.A. and J.M. Ulrich. 2012. Xts: eXtensible time series. R package version 0.8-6. URL http://CRAN.R-project. org/package=xts
- Torres, W., I. Montoya, and G. Ligarreto. 2009. Aspectos sociales y económicos de la producción de agraz o mortiño (*Vaccinium meridionale* Swartz). pp. 113-134. In: Ligarreto, G. (ed.). Perspectivas del cultivo de agraz o mortiño en la zona altoandina de Colombia. Universidad Nacional de Colombia, Bogota.
- Torres, W., W. Rubio, and G. Ligarreto. 2012. Agraz o mortiño (Vaccinium meridionale Swartz.). pp. 905-914. In: Fischer, G. (ed.). Manual para el cultivo de frutales en el trópico. Produmedios, Bogota.
- Valledor, L. M.J. Cañal, J. Pascual, R. Rodrígez, and M. Meijón. 2012. Early induced protein 1(PrELIP1) and other photosynthetic, stress and epigenetic regulation genes are involved in *Pinus radiate* D. don UV-B radiation response. Physiol. Plant. (147), 407-407. Doi: https:// doi.org/10.1111/j.1399-3054.2012.01629.x
- Vaneková, Z., M. Vanek, J. Škvarenina, and M. Nagy. 2020. The influence of local habitat and microclimate on the levels of secondary metabolites in Slovak bilberry (*Vaccinium myrtillus* L.) fruits. Plants 9(4), 436. Doi: https://doi.org/10.3390/plants9040436
- Wang, L., S. Shang, J. Wua, H. Dua, S. Li, J. Huo, Y. Zhang, and L. Wanga. 2014. Variation of anthocyanins and flavonols in *Vaccinium uliginosum* berry in Lesser Khingan Mountains and its antioxidant activity. Food Chem. 160, 357-364. Doi: https://doi.org/10.1016/j. foodchem.2014.03.081
- Zoratti, L., L. Jaakola, H. Häggman, and L. Giongo. 2015. Anthocyanin profile in berries of wild and cultivated *Vaccinium* spp. along altitudinal gradients in the Alps. J. Agric. Food Chem. 63(39), 8641-8650.